

PRINCIPLES OF PERFORMANCE

Nobody says "no" to more torque and horsepower. Since the beginning, Harley-Davidson® motorcycle riders have felt the pull of amped up powertrain performance. Screamin' Eagle® components are the key to greater acceleration, increased passing muscle, and more of that rip roaring raw exhaust note that makes power more than a little addicting.

- 2 STAGE KIT OVERVIEW
- 4 PATH TO PERFORMANCE
- 6 TUNING FOR PERFORMANCE
- 10 MILWAUKEE-EIGHT® POWERTRAIN
- 36 TWIN CAM POWERTRAIN
- 94 SPORTSTER® POWERTRAIN
- 110 STREET™ REVOLUTION X™ POWERTRAIN
- 114 EVOLUTION® 1340 POWERTRAIN
- 119 V-ROD® REVOLUTION® POWERTRAIN
- 121 SCREAMIN' EAGLE® ACCESSORIES
- 127 CRATE ENGINES & DRIVE TRAIN
- 136 LONGBLOCK PROGRAM
- 139 SPECIALTY TOOLS
- 140 INDEX



STAGE UPGRADES - PATH TO PERFORMANCE

START HERE

FAGE



STAGE I



MOVE MORE AIR & FUEL

INTAKE + EXHAUST + TUNING UPGRADE = FOUNDATION FOR ALL FUTURE STAGES

NEFIT

Ideal for riders that want to enhance the performance, look and sound of their motorcycle

ASIC

- Most cost-effective step to improve performance and the foundation for future performance upgrades
- Match any Screamin' Eagle® high-flow air cleaner and exhaust with the proper ECM calibration to increase the air flow into and out of the engine

ERFORMANCE



The rider will feel up to a 10%* increase in performance when compared to stock bikes throughout the entire RPM range

AN OVERVIEW OF WARRANTY & CAUTION: Harley-Davidson has the engineering expertise, sophisticated dyno lab and complete testing facilities to provide enthusiasts with a line of performance products designed to produce good, solid, reliable horsepower and torque. Engine-related performance parts are intended for the experienced rider only.

WARRANTY: Installation of Screamin' Eagle® products and similar off-road or competition products from other manufacturers, except some street-compliant offerings installed by authorized Harley® dealers, may void your H-D® limited vehicle warranty. Installation of a California performance kit on a 49-state model motorcycle or 49-state performance kit onto a California model motorcycle will void the manufacturer's warranty, as it will not result in a street-compliant configuration.

CAUTION: Harley-Davidson® motorcycles modified with some Screamin' Eagle® highperformance engine parts must not be used on public roads and, in some cases, may be restricted to closed-course competition.

CHOOSE FROM BELOW



STAGE II



GIVE IT A LIFT



STAGE I + CAM UPGRADE

TORQUE KIT: Ideal for riders looking for instant passing power at cruising speeds

POWER KIT: Ideal for riders who want to feel the power build and pull all the way to the redline

- Choose a TORQUE CAM or POWER CAM based on riding style
- A performance cam increase both the lift in the valve train (pushing the valve open further) and the duration of the valve opening (how long the valve stays open)



TORQUE

.

- TORQUE KIT: The rider will feel up to a 15%* increase in performance when compared to stock bikes in the low- to mid-RPM range.
- Experience crisp throttle response and acceleration that can be felt at slower speeds, perfect for passing slow moving vehicles without downshifting



POWER

- POWER KIT: The rider will feel up to a 25%* increase in performance when compared to stock bikes in the mid-RPM to upper RPM range
- Experience an adrenaline-pumping burst of speed while heading toward the redline

CAUTION ICONS

- GO LIGHT: These Screamin' Eagle® products are 50-state U.S. EPA compliant for sale and use on all applicable vehicles, including those that are pollution controlled. See Genuine Motor Parts and Accessories or Screamin' Eagle Accessories catalog for fitment information. Screamin' Eagle Performance products are intended for the experienced rider only.
- STOP HAND: Harley-Davidson® motorcycles modified with some Screamin' Eagle® Performance products must not be used on public roads and, in some cases, may be restricted to closed-course competition. These performance parts are 49-state U.S. EPA compliant but are NOT compliant for sale or use in California on pollution-controlled motor vehicles. California guidelines on tampering can also lead to substantial fines and penalties. Screamin' Eagle® Performance products are intended for the experienced rider only.

TO ADD MORE POWER



STAGE III

STAGE II +

رعوع

PUMP UP THE VOLUME



STAGE IV

ع ع عو عو عو

TOP IT OFF

STAGE III +
CYLINDER HEADS & THROTTLE BODY

BIG BORE CYLINDERS & PISTONS

Ideal for riders who want the largest engine displacement and increased power throughout the entire RPM range

Ideal for riders who want the absolute best Harley-Davidson performance upgrade available

- An increase in engine displacement allows the engine to swallow more air and fuel, while a higher compression piston squeezes the air and fuel into a more volatile mixture, generating more power when ignited
- Displacement increases are accomplished with larger cylinders, matching pistons and the proper cam upgrade
- Highest level-performance upgrade available to provide a maximum increase in displacement, compression and flow
- Higher-flowing CNC ported cylinder heads and larger bore throttle body increase the velocity and feed large volumes of air and fuel into the engine, which maximizes power on a larger displacement engine
- Combines ported cylinder heads and larger throttle body in combination with cylinders, matching pistons and proper cam upgrade



- Riders will experience a performance increase throughout the entire RPM range, with up to a 35%* increase when compared to stock bikes in the mid- to upper-RPM range
- Produces instant passing power without downshifting
- Delivers excellent stoplight to freeway speed and on-ramp acceleration



The rider will feel exceptional acceleration, delivering significant gains and up to a 40%* increase when compared to stock bikes in the upper-RPM range

- CALIFORNIA: These Screamin' Eagle® products are street compliant for sale and use on pollution-controlled vehicles in the state of California.
- **CROSS FLAGS: This product may be intended for race use only applications. It may also be certified for use in a 50-state U.S. EPA compliant application or kit. Use of any incomplete combination of certified kit products may not be legal for sale or use on U.S. market-pollution controlled vehicles and may be restricted to closed course competition use. See Genuine Motor Parts and Accessories or Screamin' Eagle® Accessories catalog for compliance, fitment and warranty information. Screamin' Eagle® Performance products are intended for the experienced rider only.

DYNAMOMETER (DYNO) PERFORMANCE TESTING: Declared performance values in this catalog represent SAE J-1349 transient peak power output. Dynamometer settings, motorcycle condition, variation, climate and other factors can affect performance output, and results can vary from the performance values declared by Harley-Davidson.

Street-legal and/or street-compliant statements refer to product meeting 50-state emissions and noise standards in the United States. The street legal and/or street compliant statements may not apply to markets outside of the United States

Not all products are available in all countries — please consult your dealer for details.

Stage upgrades retain the Motorcycle Original Equipment Manufacturer's Warranty.

*Dynamometer settings, motorcycle condition, variation, climate and other factors can affect performance output, and results can vary from the performance values declared by Harley-Davidson.



STAGE KIT UPGRADES

Screamin' Eagle® Stage upgrades offer complete street-compliant performance configurations engineered to generate specific torque and horsepower gains. Eliminating all the guesswork and trial-and-error testing normally associated with engine modifications, Screamin' Eagle Stage upgrades include everything needed to enhance the bike's performance.



2018 Roadster™ shown with Harley-Davidson® Genuine Motor Parts & Accessories.

MILWAUKEE-EIGHT® ENGINE STAGE I BASICS

Stage I upgrades are the foundation for further Milwaukee-Eight® Engine upgrades. They are ideal for riders that want to enhance the bike's performance, look and sound. No engine disassembly or special tools are required for Stage I upgrades. Match any Screamin' Eagle® high-flow air cleaner and exhaust, along with the proper ECM calibration to increase the air flow into and out of the engine. The rider will feel up to 10%* increase in performance over stock throughout the entire RPM range.

MILWAUKEE-EIGHT ENGINE STAGE I

INSTALLATION FFFF



INTAKE + EXHAUST + TUNING UPGRADE = FOUNDATION FOR ALL FUTURE STAGES

"I want simple bolt-on performance upgrades that enhance the performance, look and sound of my motorcycle."

STEP 1

CHOOSE YOUR INTAKE

Select between Air Cleaners that allow you to maintain the stock Air Cleaner Cover or upgrade to Air Cleaners featuring stylized covers and/or stylized cover inserts. All Screamin' Eagle Air Cleaners allow for free-breathing and unobstructed airflow to your Milwaukee-Eight engine.

More airflow equals more power.

STEP 2

SELECT YOUR EXHAUST

Screamin' Eagle® exhaust is dialed in to enhance the performance of your Milwaukee-Eight engine and when paired with a free-flowing air cleaner and proper tuning, delivers horsepower and torque gains you can feel. Select from 3.5" or 4.5" Street Cannon Slip-On Mufflers for various Softail® and Touring models or a 4.5" High-Flow Exhaust with Street Cannon Slip-On Mufflers for Touring models. Both the Street Cannon Slip-Ons and the High-Flow Exhaust systems provide a rich exhaust note with a deep base rumble and a throaty tone on acceleration while reducing unwanted tones with a premium fiberglass packing. The High-Flow Exhaust also includes a large diameter, high-flow catalyst for a free flowing system that does not impede performance.

STEP 3

UPGRADE YOUR ECM

When upgrading your intake and exhaust, you must recalibrate your Engine Control Module (ECM), also known as tuning. Start with the Screamin' Eagle Pro Street Tuner. This tuner offers base calibrations for your Stage upgrade, constant monitoring of the engine operation in the Part Throttle Cruising Range and, enables manual adjustments to fine-tune parameters within part and full throttle ranges. The Pro Street Tuner provides manual adjustment for maximum performance and optimal efficiency for your bike.

STEP 4

TAKE IT TO THE NEXT LEVEL

Don't want to fuss with manual adjustments? Let the Smart Tune Pro do it for you. Using the Pro Street Tuner base calibrations as a starting point, the Smart Tune Pro automatically adjusts tuning parameters in real-time within the complete motorcycle operation range. Smart Tune Pro provides automatic adjustment for maximum performance plus optimal efficiency and automatic adjustment for your bike in all riding conditions and combinations of performance upgrades.







^{*} Dynamometer settings, motorcycle condition, variation, climate and other factors can affect performance output and can vary from the performance values declared by Harley-Davidson. 50-State street-compliant stage upgrades retain the Motorcycle Original Equipment Manufacturer's Warranty

TUNING FOR PERFORMANCE: THE BASICS

First things first, you've built your dream pavement-pounding machine by selecting one of the Screamin' Eagle® Stage upgrades.



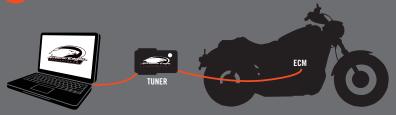






STAGE IV






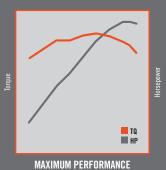
Next, the motorcycle Engine Control Module (ECM) needs to be recalibrated. Screamin' Eagle® offers base calibrations specifically designed for the performance components on your bike.

2

Tuning adjusts the air-fuel ratio and other parameters based on your performance upgrades.



3



The end result? A properly tuned performance machine that gets the most out of your performance upgrades.

START HERE:

PRO STREET TUNER



- Offers base calibrations for your chosen Screamin' Eagle® Stage upgrade
- Constantly monitors the engine operation in the Part-Throttle Cruising Range
- Enables manual adjustments to fine-tune parameters within part-and full-throttle ranges
- Load base calibration
- 2 All done, go ride or manually adjust with Dyno tuning or Smart Tune I ive

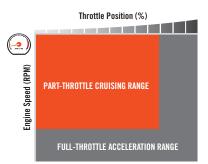
WANT MORE?

ADD SMART TUNE PRO



- Constantly monitors the engine operation and riding conditions in the Complete Motorcycle Operating Range
- Automatically adjusts tuning parameters in real time within the Complete Motorcycle Operating Range
- 1 Load base calibration from Pro Street Tuner
- Install Smart Tune Pro and Wideband O₂ Sensors onto motorcycle
- 3 All done, go ride. Smart Tune Pro automatically does the rest!

COMPLETE MOTORCYCLE OPERATING RANGE



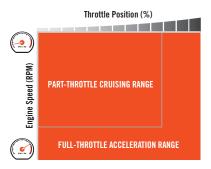
PART THROTTLE CRUISING RANGE

Pro Street Tuner Base Calibration + Original Equipment Narrowband $\rm O_2$ Sensors monitor exhaust for proper operation in the Part-Throttle Cruising Range

FULL THROTTLE ACCELERATION RANGE

Original Equipment Narrowband O_2 Sensors cannot measure or adjust in this range; requires manual adjustments to reference data tables to provide tuning information

COMPLETE MOTORCYCLE OPERATING RANGE



COMPLETE MOTORCYCLE OPERATING RANGE

Pro Street Tuner Base Calibration + Smart Tune Pro + Wideband O₂ Sensors automatically monitor and adjust the engine in real time for all performance upgrades, operating ranges and riding conditions

MANUAL ADJUSTMENT FOR

Maximum Performance + Optimal Efficiency for your bike



AUTOMATIC ADJUSTMENT FOR

Maximum Performance + Optimal Efficiency + Automatic Adjustment for your bike in all riding conditions and combinations of performance upgrades







PRO STREET TUNER

All Screamin' Eagle performance upgrades require Engine Control Module (ECM) recalibration, also known as tuning. The best method for tuning your stage upgrades is with the Screamin' Eagle® Pro Street Tuner.

- Provides starting calibrations developed by the Screamin' Eagle team
- Offers ability to dial in bike-to-bike variations and different air cleaner and exhaust combinations
- Offers Guided Smart Tune process which walks user through tuning with or without a dyno
- Allows adjustments within a safe range for optimum performance excitement
- Maximizes the performance output while maintaining 50-State U.S. EPA compliance
- Retains the Motorcycle Original Equipment Manufacturer's Warranty



SCREAMIN' EAGLE® PRO STREET TUNER

FEATURES

₿

The Screamin' Eagle® Pro Street Performance Tuner is designed to simplify management of engine operating parameters as performance modifications are made. Once installed, the kit will allow you to adjust key parameters or simply upload the latest Engine Control Module (ECM) calibrations to match your bike's state-of-tune. Start with a high-flow air cleaner and Street Performance mufflers and upload the calibration that provides the best performance mix. Add additional Stage Upgrades later, and you simply upload the proper ECM calibration to match the model and hardware. Plus, you have free online access to the latest factory calibrations.

Ideal for real-world street performance applications, the Pro Street Tuner provides the adjustability to account for bike-to-bike variation and for changes to cams, heads, intake and exhaust while maintaining closed-loop fuel control for fuel economy in the part-throttle operating range. Unlike other aftermarket tuners, The Screamin' Eagle Pro Street Tuner actually talks directly to your motorcycle's ECM and re-programs the motorcycle's operating system. It isn't a piggyback system that tries to fool the ECM into adding more fuel or changing the ignition timing. The Pro Street Tuner plugs into the bike's data port, so no splicing or under-seat hardware is required.

After you upload the proper ECM calibration, dial it in with the Smart Tune function. The guided Smart Tune process walks you through the process to; find the right calibration for your build, set the tuner to a data collection mode and then allows you to incorporate the data after the ride with just a few clicks. The ECM calibration is then custom fit for your bike. The module will store up to 15 minutes of run-time data information that can be downloaded to your PC, allowing the rider or technician to view and evaluate the bike's air/fuel ratio, O₂ sensor readings, engine speed and temperature, RPM and vehicle speed, throttle position, spark advance and many more performance characteristics. The Vehicle Communications Module (VCI) will also record and display service codes for troubleshooting and diagnostics. The kit includes the VCI module and unlimited access to the latest software updates and calibrations available from Screamin' Eagle. Tuner Cable kit sold separately.

The Pro Street Tuner software includes impressive features:

- Features a guided Smart Tune process to enable quick navigation through the software, whether you are new to tuning or an experienced user.
- Smart Tune Live a dynamic and visual method to track and capture engine data simply by running the vehicle through a range of RPM and throttle positions. This feature reduces the time to modify existing VE (Volumetric Efficiency) tables which are then analyzed and tuned. Smart Tune Live works on models with factoryinstalled O_2 sensors only.
- Adjustability to Spark Advance, Throttle progressivity, and Volumetric Efficiency to custom tune the performance combination.
- 50-State U.S. EPA compliant.

The Pro Street Tuner permits tunability to optimize performance and drivability without compromising fuel efficiency, emission levels, engine durability, or 50-State U.S. EPA compliance. And unlike other race tuners or engine controllers, the Screamin' Eagle Pro Street Tuner does not impact your Harley-Davidson factory warranty coverage.

41000008C \$299.95

For use with '17-later XG, '14-later XL and '07-'17 Dyna®, and '07-later Softail® and Touring and '17-later Trike models. Requires separate purchase of model-specific Tuner Cable. Screamin' Eagle performance upgrades for FLSB are 49-state U.S. EPA approved. Pending approval for use in California.

SE Pro (Race-Use Only) Calibrations No **Retains Full Engine Warranty** Yes **Tuning Parameters:** Volumetric Efficiency Tunable - All Throttle Progressivity Tunable - '14-later Touring Spark Advance - Tunable '17-later XG '14-later XL '12-'17 Dyna 2-later Softail '14-later Touring RPM Max View Only Idle RPM View Only Accel Enrichment View Only Decel Enleanment View Only 15 minutes **Data Recording** Smart Tune LIVE Yes **Graphical Data Display** Yes Service Codes Display/Clear Yes

Also available:

Language Support

SCREAMIN' EAGLE TUNER CABLE KIT

Available for VRSC and XR models

Street-Use (EPA/CARB) Calibrations

Cable kit provides all necessary connections between motorcycle, VCI and computer, and permits downloading calibrations with the Street Tuner and Super Tuner software. Kit includes two cables; computer USB to VCI box and VCI box to vehicle.

32184-08A

For use with '01-'17 VRSC $^{\text{TM}}$, '01-'13 EFI XL and XR, '01-'11 EFI Dyna, '01-'11 EFI Softail, '02-'13 EFI Touring and '09-'13 Trike models. Also for use with VRXSE Destroyer race bikes.

41000018

\$29.95

\$45.95

PRO STREET TUNER

Yes - Stage 1, 2, 3 & 4

Nο

English, Spanish, German, French, Japanese, Italian, Portuguese, Dutch

For use with '15-later XG, '14-later XL, '12-'17 Dyna, '11-later Softail, '14-later Touring and '14-later Trike models. Screamin' Eagle performance upgrades for FLSB are 49-state U.S. EPA approved. Pending approval for use in California.

Street legal and/or street compliant statements refer to product meeting 50-State emissions and noise standards in the United States.

The street legal and/or street compliant statements may not apply to markets outside of the United States.



A. SCREAMIN' EAGLE SMART TUNE PRO AUTOMATIC TUNING MODULE



B. M18 OXYGEN SENSOR INSTALLATION TOOL C. M18 TO M12 O₂ SENSOR THREAD ADAPTERS

A. SCREAMIN' EAGLE® SMART TUNE PRO AUTOMATIC TUNING MODULE*

Smart Tune PRO works with the Screamin' Eagle® Pro Street Tuner to automatically adjust your bike for the combination of performance components, climates, and vehicle load conditions you are operating in. You just install the upgraded wideband oxygen sensors in the exhaust headers, download the calibration that the Screamin' Eagle engineers have developed as a starting point, then simply drive down the road and let Smart Tune Pro do the work. Ride from the flatlands of South Dakota to the mountains of Colorado without a compromise in performance.

Smart Tune PRO constantly monitors the operating parameters of your motorcycle, and automatically adjusts the bike's Electronic Control Module (ECM) to maximize performance in your current riding conditions. Smart Tune Pro utilizes wideband $\rm O_2$ sensors that read oxygen levels in the exhaust stream to determine the optimum air/fuel ratio your bike needs at this very moment. Smart Tune Pro analyzes the data and automatically makes real-time tuning adjustments to the ECM. Unlike the standard narrow-band $\rm O_2$ sensors that only provide feedback in the part-throttle cruising range, the wideband sensors can read and adjust tuning throughout the part throttle cruising and full-throttle acceleration operating range.

Screamin' Eagle Smart Tune Pro was developed by the Screamin' Eagle engineering team in concert with the design of your Harley-Davidson® motorcycle. It is fully factory supported, and optimized to maximize performance while maintaining drivability and engine longevity. Smart Tune PRO is 50-State EPA compliant and does not impact the H-D® factory warranty. Kit includes the Smart Tune PRO module with plug-in wiring harness, two M18 wideband O₂ sensors, and access to free software updates, future calibrations and free on-line training modules. Screamin' Eagle Pro Street Tuner and model-specific installation hardware is (sold separately).

41000445 \$399.95

Fits '17-later XL, '16-'17 Dyna® FXDLS, '16-later Softail® and '14-later Touring models. Installation requires exhaust modification to incorporate wide-band oxygen sensors. Some models require Oxygen Sensor Harness Extension. For model specific installation requirements see Installation Instructions on H-D.com/shop. All models require ECM calibration with Screamin' Eagle Pro Street Tuner for proper installation. Screamin' Eagle performance upgrades for FLSB are 49-state U.S. EPA approved. Pending approval for use in California.

Also available: (not shown)

OXYGEN SENSOR HARNESS EXTENSION

Plug-in extension cable is wired to allow installation of the Screamin' Eagle Smart Tune PRO Automatic Tuning Module hardware on specific models. No splicing or soldering is required.

69201704 \$29.9

Required for use of Screamin' Eagle Smart Tune PRO Automatic Tuning Module hardware on '16-17' Dyna and Softail models.

B. M18 OXYGEN SENSOR INSTALLATION TOOL

This special tool is designed to make the necessary headpipe modifications for installation of the Screamin' Eagle Smart Tune PRO Automatic Tuning Module's wide-band oxygen sensors. Simply remove the headpipe and use the custom ground drill and tap to convert the oxygen sensor threads from M12 to M18. Unlike traditional sensor bungs, no welding is required.

14900105 \$399.95

For use on '17-later Touring models for installation of M18 wide-band oxygen sensors.

C. M18 TO M12 O₂ SENSOR THREAD ADAPTERS

Threaded adaptors allow you to convert your M18 wideband $\rm O_2$ sensor equipped motorcycle back to the Original Equipment M12 $\rm O_2$ sensors. Set of 2.

65700025 \$39.95

Fits '17-later Touring motorcycles that have been modified for wide-band oxygen sensor use.

Street legal and/or street compliant statements refer to product meeting 50-State emissions and noise standards in the United States.

The street legal and/or street compliant statements may not apply to markets outside of the United States.

Notice: The prices appearing in this catalog are the manufacturer's suggested retail prices. Actual retail prices may vary.

MILWAUKEE-EIGHT® POWERTRAIN

Screamin' Eagle® Stage upgrades offer complete street-compliant performance configurations engineered to generate specific torque and horsepower gains. Eliminating all the guesswork and trial-and-error testing normally associated with engine modifications, Stage upgrades include everything you need to enhance your bike's performance. Start with the foundation, the Stage 1 upgrade, then choose from Stage II, III or IV depending on your performance goals, budget and riding style.



STAGE I

INTAKE + EXHAUST + TUNING

The easiest and most cost effective step to improve your motorcycle's performance is to increase the air flow into and out of the engine. A high-flow air cleaner and system-matched slip-on mufflers provide horsepower and torque improvements you can feel throughout the RPM range, and serve as the core components for all performance upgrades. ECM calibration is required to tune the fuel flow and timing required to accommodate the improved air flow.

Stage I upgrade can be installed without engine disassembly. No special tools are required. Requires





STAGE II

STAGE I + CAM UPGRADE

Adding performance cams to a Stage I equipped bike is the next step to improved performance. Cam choices allow you to tailor the engine's performance to your specific needs. A torque cam offers on-demand throttle response from low- to mid-RPM at cruising speed. A power cam targets high-rpm, wide-open throttle response that keeps pulling right up to the redline. ECM calibration tuning is required to accommodate the increased valve timing, and performance valve springs may be required for high-lift cams.

Stage II upgrade requires minor engine disassembly to replace the cam. Adjustable pushrods allow cam installation without removing the rocker box. Special tools and ECM tuning are required.





STAGE III

STAGE I + CAM, BIG BORE CYLINDERS & PISTONS

The next step on the performance journey is to build a bigger engine. An increase in engine displacement allows the engine to swallow more air and fuel, a higher compression piston squeezes the air/fuel into a more volatile mixture, and when combined, generates more power when ignited. A displacement and compression increase provides torque increases throughout the entire RPM range with a 15-25% improvement in the mid-range power. ECM calibration tuning is required to adjust fuel flow and timing to accommodate the increased displacement.

Stage III bolt-on upgrade requires removal of the engine's top-end and opening the cam chest. Engine remains in the chassis and no machining is required. Special tools and ECM tuning are required.





STAGE IV

STAGE I + CAM, BIG BORE CYLINDERS, PISTONS, CYLINDER HEADS & THROTTLE BODY

To maximize the impact of the increased displacement gained with Stage III updates, the addition of free-flowing ported cylinder heads and a big bore throttle body top off the performance build. Designed to satisfy the high RPM, throttle twisting rider, the Stage IV update delivers 20-30% increase in power that keeps pulling right up to the redline, without sacrificing mid-range torque. ECM calibration tuning is required to add more fuel, and a higher-lift cam may be required to deliver maximum power.

Stage IV bolt-on upgrade requires removal of the engine's top-end and opening the cam chest. Engine remains in the chassis and no machining is required. Special tools and ECM tuning are required.

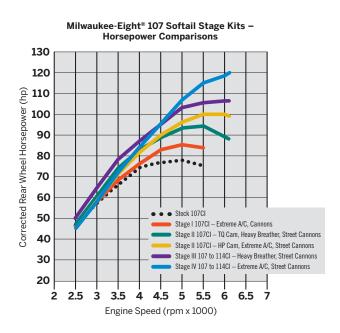


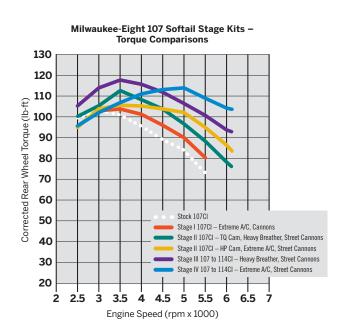


MILWAUKEE-EIGHT® POWERTRAIN

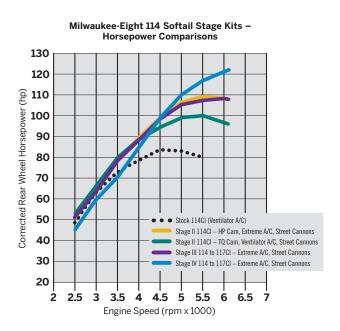
Screamin' Eagle® Stage upgrades offer complete street-compliant performance configurations. Whether you're a Softail® or Touring rider, Screamin' Eagle offers the full gamut of Stage upgrades for you to pick the best solution for you. Use the Rear Wheel Horsepower and Torque charts to identify a combination that would work best for your riding style and performance needs.

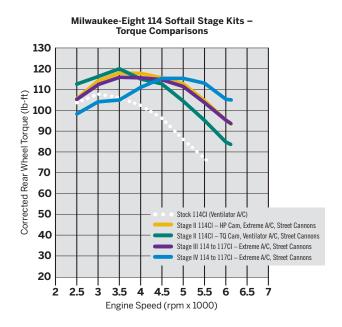
SOFTAIL® 107CI MODEL STAGE UPGRADES



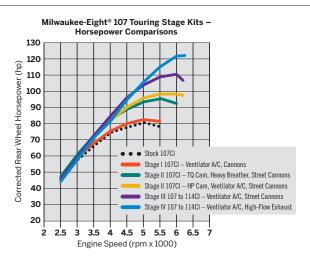


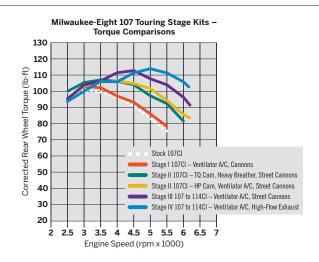
SOFTAIL 114CI MODEL STAGE UPGRADES



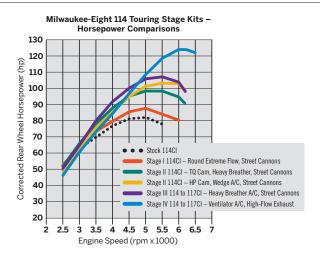


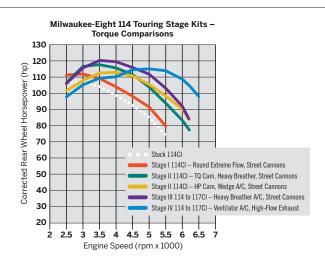
TOURING 107CI MODEL STAGE UPGRADES



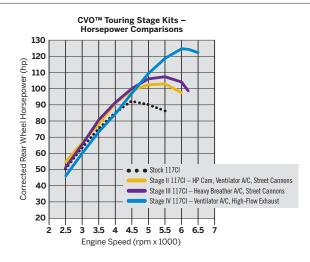


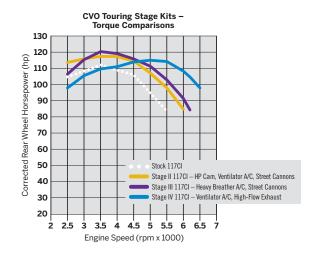
TOURING 114CI MODEL STAGE UPGRADES





CVO™ TOURING MODEL STAGE UPGRADES





DYNAMOMETER (DYNO) PERFORMANCE TESTING: Declared performance values in this catalog represent SAE J-1349 transient peak power output. Dynamometer settings, motorcycle condition, variation, climate and other factors can affect performance output and results can vary from the performance values declared by Harley-Davidson.

Stage I Upgrade - Intake

A. SCREAMIN' EAGLE® HEAVY BREATHER PERFORMANCE AIR CLEANER – MILWAUKEE-EIGHT® ENGINE

Take a deep breath. Designed in concert with the Milwaukee-Eight® powertrain, the iconic Heavy Breather Air Cleaner features a forward facing oiled cotton filter element that flows large volumes of clean air into the engine. The short, low-profile cast tube rams the charge directly into the throttle body with little turbulence for increased power and torque, and the intake tube mounts to a custom back plate that features integral breathers and covers the throttle body and electronics for a finished look. The slanted compact filter adds an aggressive performance look, and it is shaped to allow installation on Touring bikes equipped with fairing lowers. Available in your choice of chrome or gloss black finish, the kit includes filter, intake tube, custom back plate, water-repellent rain sock and all mounting hardware. 50-State U.S. EPA compliant.

₿

B

Fits '18-later Softail® and '17-later Touring and Trike models. Does not fit with Fairing Lower Speakers. All models require ECM calibration with Screamin' Eagle® Pro Street Tuner for proper installation. ECE compliant on '17-later CVO™ Touring and 107Cl Twin-Cooled™ models. Screamin' Eagle performance upgrades for FLSB are 49-state U.S. EPA approved. Pending approval for use in California.


29400263	Chrome.	\$399.95
29400264	Gloss Black.	\$399.95

B. SCREAMIN' EAGLE HEAVY BREATHER BILLET ALUMINUM FILTER COVER


This two-piece billet cover adds dimension to your Milwaukee-Eight Heavy Breather. Manufactured from forged aluminum and precision machined to tightly wrap the element, this stylish cover exposes a majority of the filter to maximize airflow. The cover can be installed on Touring models equipped with fairing lowers, and can be used with the Original Equipment Heavy Breather Rain Sock. The cover features a deep machined Screamin' Eagle logo, and is available in a rich, gloss black finish.

61300688 Gloss Black. **\$199.9**

Fits '18-later Softail and '17-later Touring and Trike models equipped with Heavy Breather Air Cleaner P/N 29400263 or 29400264.



A. SCREAMIN' EAGLE HEAVY BREATHER PERFORMANCE AIR CLEANER – MILWAUKEE-EIGHT – CHROME



A. SCREAMIN' EAGLE HEAVY BREATHER PERFORMANCE AIR CLEANER – MILWAUKEE-EIGHT – GLOSS BLACK



A. SCREAMIN' EAGLE HEAVY BREATHER PERFORMANCE AIR CLEANER – MILWAUKEE-EIGHT – CHROME



A. SCREAMIN' EAGLE HEAVY BREATHER PERFORMANCE AIR CLEANER – MILWAUKEE-EIGHT – GLOSS BLACK




B. SCREAMIN' EAGLE HEAVY BREATHER BILLET ALUMINUM FILTER COVER - GLOSS BLACK

Street legal and/or street compliant statements refer to product meeting 50-State emissions and noise standards in the United States.



C. SCREAMIN' EAGLE VENTILATOR AIR CLEANER KIT -MILWAUKEE-EIGHT - CHROME



C. SCREAMIN' EAGLE VENTILATOR AIR CLEANER KIT -MILWAUKEE-EIGHT - GLOSS BLACK



C. SCREAMIN' EAGLE VENTILATOR AIR CLEANER KIT -MILWAUKEE-EIGHT - BLACK



D. DEFIANCE COLLECTION VENTILATOR AIR CLEANER TRIM -MILWAUKEE-EIGHT - CHROME



AIR CLEANER TRIM -MILWAUKEE-EIGHT - GLOSS BLACK



D. DEFIANCE COLLECTION VENTILATOR AIR CLEANER TRIM - MILWAUKEE-EIGHT -GLOSS BLACK WITH HIGHLIGHTS



D. DEFIANCE COLLECTION VENTILATOR AIR CLEANER TRIM - MILWAUKEE-EIGHT

C. SCREAMIN' EAGLE® VENTILATOR AIR CLEANER KIT - MILWAUKEE-EIGHT® ENGINE

This low-profile oval air cleaner features an exposed filter element and a cast back plate designed to provide maximum air flow to the throttle body. This easy-to-install air cleaner produces significant performance gains, while the stylish cover is tapered for added leg clearance. This complete kit includes low-profile air cleaner cover, high-flow filter element, cast aluminum back plate, diamond-cut Screamin' Eagle® medallion, and all required installation hardware. Protective Rain Sock P/N 29400177 or 29762-09 is available separately. 50-State U.S. EPA compliant.

Fits '18-later Softail® and '17-later Touring and Trike models. All models require ECM calibration with Screamin' Eagle® Pro Street Tuner for proper installation. ECE compliant on '17-later CVO™ Touring models. Screamin' Eagle performance upgrades for FLSB are 49-state U.S. EPA approved. Pending approval for use in California.

29400299	Chrome.	\$299.95
29400298	Gloss Black.	\$299.95

D. DEFIANCE COLLECTION VENTILATOR AIR CLEANER TRIM - MILWAUKEE-EIGHT ENGINE

This forged and machined Defiance Air Cleaner Trim kit adds a premium touch to the Milwaukee-Eight® Ventilator Air Cleaner. The billet-style band with deep longitudinal lines and H-D logo wraps the center section of the Ventilator Air Cleaner face plate for a contemporary look. The Defiance Air Cleaner Trim is available in your choice of chrome, machine cut anodized black or full black finishes. Kit includes trim band and mounting hardware. Protective Rain Sock P/N 29400177 or 29762-09 is available separately.

Fits '18-later Softail and '17-later Touring and Trike models equipped with Ventilator Air Cleaner P/N 29400298 or 29400299. Also fits '18-later Softail models with 114Cl engines and '17-later CVO touring models with Original Equipment Ventilator Air Cleaner with separate purchase of Air Filter P/N 29400293.

61300768	Chrome.	\$134.95
61300769	Gloss Black Anodized.	\$134.95
61300770	Gloss Black with Highlights.	\$149.95

Street legal and/or street compliant statements refer to product meeting 50-State emissions and noise standards in the United States.

The street legal and/or street compliant statements may not apply to markets outside of the United States.

Notice: The prices appearing in this catalog are the manufacturer's suggested retail prices. Actual retail prices may vary.

Stage I Upgrade - Intake

A. SCREAMIN' EAGLE® WEDGE HIGH-FLOW AIR CLEANER

Screamin' Eagle® High-Flow Air Cleaner Kits allow free breathing and unobstructed airflow to your Milwaukee-Eight® engine while maintaining a subtle Original Equipment look. These kits feature a die-cast back plate sized to provide an open-element function that permits airflow around the entire perimeter of the air cleaner and through the ram air opening at the front. Your engine gets more air, and you feel more power throughout the rev range. Kit includes the die-cast back plate, a high-flow oiled-cotton filter element, all required installation gaskets and hardware and a diamond-cut Screamin' Eagle medallion to finish the look. Kits are available with your choice of chrome or textured black back plate to match your customizing style. 50-State U.S. EPA compliant.

₽

Fits '17-later Touring and Trike models. Not compatible with air cleaner cover on CVO™ Touring models. All models require ECM calibration with Screamin' Eagle® Pro Street Tuner for proper installation. ECE compliant on '17-later CVO Touring models.

29400246A	Chrome.	\$184.95
29400245A	Black.	\$174.95

Also available:

SCREAMIN' EAGLE AIR CLEANER MEDALLION – MILWAUKEE-EIGHT $^{\odot}$

Dress your factory air cleaner cover with a diamond cut Screamin' Eagle medallion. Lock patch holds the medallion firmly in place and is easy to remove for access to the air cleaner hardware.

61300762 \$19.95

Fits '17-later Touring and Trike models equipped with Original Equipment air cleaner cover. Does not fit CVO models.



A. SCREAMIN' EAGLE WEDGE HIGH-FLOW AIR CLEANER





A. SCREAMIN' EAGLE WEDGE HIGH-FLOW AIR CLEANER - CHROME





Street legal and/or street compliant statements refer to product meeting 50-State emissions and noise standards in the United States.

A. SCREAMIN' EAGLE WEDGE HIGH-FLOW AIR CLEANER - BLACK

₿

₿




AIR CLEANER FILTER ELEMENT COMPARISON





B. SCREAMIN' EAGLE ROUND EXTREME-FLOW AIR CLEANER - CENTER BOLT





C. SCREAMIN' EAGLE ROUND HIGH-FLOW AIR CLEANER - CENTER BOLT





D. SCREAMIN' EAGLE ROUND HIGH-FLOW AIR CLEANER - PERIMETER BOLT

B. SCREAMIN' EAGLE® ROUND EXTREME-FLOW AIR CLEANER - CENTER BOLT

The open-face filter design of the Screamin' Eagle® Extreme-Flow Air Cleaner Kit provides 60% more filtered surface area to flow 11% more air than a traditional perimeter high-flow filter. When combined with the smooth radius die-cast back plate, this open filter can feed a large displacement engine with an unobstructed flow of clean air. While sized to fit behind Original Equipment or accessory center-bolt air cleaner covers, the deep open-face filter provides maximum air-flow and style when paired with a matching open-face air cleaner trim option. Kit includes the gloss-black finished die-cast back plate with laser-engraved Screamin' Eagle logo, an open-face washable oiled-cotton filter element, and all required installation gaskets and hardware. Optional Rain Sock P/N 29400363 is available to protect the exposed element in inclement weather. 50-State U.S. EPA compliant. Screamin' Eagle performance upgrades for FLSB are 49-state U.S. EPA approved. Pending approval for use in California.

Extreme Open-Face Filter. Fits '18-later Softail® and '17-later Touring and Trike models. '17-later Touring and Trike models require separate purchase of accessory round air cleaner cover or trim. Not compatible with air cleaner cover on CVO™ Touring models. All models require ECM calibration with Screamin' Eagle® Pro Street Tuner for proper installation.

C. SCREAMIN' EAGLE ROUND HIGH-FLOW AIR CLEANER - CENTER BOLT

The Screamin' Eagle High-Flow Air Cleaner Kit provides increased airflow to boost the power of your Milwaukee-Eight® engine equipped model. The one-piece cast back plate is system-matched to the throttle body to deliver a smooth uninterrupted flow, and shaped to permit air to enter around the entire perimeter of the air cleaner housing. The back plate is topped with a washable perimeter-flow oiled-cotton filter element that captures debris while passing significantly more air than the stock filter. This High Flow Air Cleaner can be dressed with most round Original Equipment or accessory center-bolt air cleaner covers. Or choose to flaunt your performance gains with the open element look, and finish it off with custom Air Cleaner Trim from one of the Harley-Davidson® decorative collections. This kit includes air cleaner element, gloss black back plate with laser-engraved Screamin' Eagle logo, breather and all required hardware. Optional Rain Sock P/N 29400363 is available to protect the exposed element in inclement weather. 50-State U.S. EPA compliant.

29400355

Fits '18-later Softail and '17-later Touring and Trike models. '17-later Touring and Trike models require separate purchase of accessory round air cleaner cover or trim. Not compatible with air cleaner cover on CVO Touring models. All models require ECM calibration with Screamin' Eagle Pro Street Tuner for proper installation.

D. SCREAMIN' EAGLE ROUND HIGH-FLOW AIR CLEANER - PERIMETER BOLT

Feed your engine more air while maintaining the fresh-fromthe-factory look. Designed to accept the Original Equipment Softail perimeter-bolt air cleaner cover, this Screamin' Eagle High-Flow Air Cleaner Kit allows free breathing and unobstructed airflow to your Milwaukee-Eight engine. The die-cast back plate is sized to permit airflow around the entire perimeter of the air cleaner. Your engine gets more air, and you feel more power throughout the rev range. The back plate features 5 threaded lugs that accept the perimeter-bolt air cleaner cover, and a chamfered throat that allows smooth flow into the throttle body. The kit includes the gloss-black finished die-cast back plate, a perimeter-flow washable oiled-cotton filter element, all required installation gaskets and hardware and a laser-engraved Screamin' Eagle logo to finish the look. Optional Rain Sock P/N 29400363 is available to protect the exposed element in inclement weather. 50-State U.S. EPA compliant.

29400356

Fits '18-later FLFB, FLFBS, FXBB, FXBR, FXBRS, FXDRS, FXFB and FXFBS models with Original Equipment perimeterbolt air cleaner cover. Not recommended for use with centerbolt air cleaner covers or trim. All models require ECM calibration with Screamin' Eagle Pro Street Tuner for proper installation.

Street legal and/or street compliant statements refer to product meeting 50-State emissions and noise standards in the United States.

Stage I Upgrade - Softail® Exhaust

A. SCREAMIN' EAGLE® STREET CANNON MUFFLERS – CHROME

Call attention to your ride without calling attention to your ride. Tuned to provide a deep base exhaust note and great rumble throughout the RPM range, these 3.5" Street Cannon mufflers deliver the famous Harley sound while preserving the peace with your neighbors. You get a nice bark when you get on the throttle, and a deep mellow tone when cruising at constant speed. The tuned baffles work with the internal high-flow catalyst to strike the perfect balance required to deliver performance that you can feel in your gut. The large 3.5" diameter Street Cannons provide free flow of exhaust gases with just the right amount of back pressure for a smooth-running ride. Mufflers include matching chrome end caps with subtle engraved Screamin' Eagle logo. Looking to black out your ride? Optional satin black wrap-around muffler shields and end caps are available to complete the look.

₽

64900636 Short – Domestic.

Fits '18-later FLDE, FLHC and FLHCS models. Includes chrome muffler end caps. Installation requires separate purchase of Muffler Clamps P/N 65900012 (Qty 2) and Exhaust Gaskets P/N 65900017 (Qty 2). All models require ECM calibration with Screamin' Eagle® Pro Street Tuner (sold separately). 50-State U.S. EPA compliant.

64900638 Short – ECE Certified. \$674

Designed for International markets that require ECE certified mufflers. Fits '18-later FLDE, FLHC and FLHCS models. Includes chrome muffler end caps. Installation requires separate purchase of Muffler Clamps P/N 65900012 (Qty 2) and Exhaust Gaskets P/N 65900017 (Qty 2).

64900690 Long – Domestic. **\$549.95**Fits '18-later FLFB, FLFBS, FLSL, FXBB, FXBR, FXBRS and FXLR models. Includes chrome muffler end caps. Installation requires separate purchase of Muffler Clamps P/N 6590012 (Qty 2) and Exhaust Gaskets P/N 6590017 (Qty 2). All models require ECM calibration with Screamin' Eagle Pro Street Tuner (sold separately). 50-State U.S. EPA compliant.

64900691 Long – ECE Certified. **\$674.95**Designed for International markets that require ECE certified mufflers. Fits '18-later FLFB, FLFBS, FLSL, FXBB, FXBR, FXBRS and FXLR models. Includes chrome muffler end caps. Installation requires separate purchase of Muffler Clamps P/N 65900012 (Qty 2) and Exhaust Gaskets P/N 65900017 (Qty 2).

B. MUFFLER END CAPS – 3.5" SATIN BLACK

These easy-to-install caps allow you to finish your Softail® 3.5" Screamin Eagle Street Cannon mufflers your way. Sold in pairs these Satin Black end caps feature a subtle engraved Screamin' Eagle script for a clean look. Installation hardware included.

65100153 \$109.95

Fits '18-later Softail models equipped with Screamin' Eagle Street Cannon Mufflers P/N 64900636, 64900638, 64900690 or 64900691.



A. SCREAMIN' EAGLE STREET CANNON MUFFLERS – CHROME, SHORT (SHOWN ON SOFTAIL DELUXE MODEL)



A. SCREAMIN' EAGLE STREET CANNON MUFFLERS – CHROME, LONG (SHOWN ON FAT BOY MODEL)



A. STANDARD CHROME MUFFLER END CAPS (INCLUDED WITH STREET CANNON MUFFLERS)



B. SCREAMIN' EAGLE SATIN BLACK MUFFLER

Street legal and/or street compliant statements refer to product meeting 50-State emissions and noise standards in the United States.

The street legal and/or street compliant statements may not apply to markets outside of the United States.

Notice: The prices appearing in this catalog are the manufacturer's suggested retail prices. Actual retail prices may vary.




C. SATIN BLACK MUFFLER SHIELDS – SHORT (SHOWN ON FLHC MODEL WITH SATIN BLACK EXHAUST SHIELDS)



C. SATIN BLACK MUFFLER SHIELDS – LONG (SHOWN ON FAT BOY MODEL WITH SATIN BLACK EXHAUST SHIELDS)



C. SCREAMIN' EAGLE MUFFLER SHIELDS -SATIN BLACK



C. SATIN BLACK EXHAUST SHIELD KITS

Stage I Upgrade - Softail® Exhaust

C. SATIN BLACK MUFFLER SHIELDS

Complete the blacked out look. These rich satin-black shields wrap the chrome Street Cannon mufflers and complete the conversion to a sinister look. Styled to hug the lines of the mufflers, the blunt-cut shields are sized to expose the muffler end cap for a custom touch. Easy-to-install kit includes front and rear shields and black mounting clamps.

65400457 Short Shields. **\$129.95**Fits '18-later FLDE, FLHC and FLHCS models equipped with Screamin' Eagle® Street Cannon Mufflers P/N 64900636 or

65400461 Long Shields.

Fits '18-later FLFB, FLFBS, FLSL, FXBB, FXBR, FXBRS and FXLR models equipped with Screamin' Eagle Street Cannon Mufflers P/N 64900690 or 64900691.

Shown with:

SATIN BLACK EXHAUST SHIELD KIT

Extend the custom look along the bike's entire profile. These formed steel exhaust shields are available in a unique satin black ceramic finish that complements black Screamin' Eagle Street Cannon Muffler Shields. This exhaust shield kit has survived stringent Harley-Davidson testing for durability and corrosion resistance. Manufactured to Original Equipment standards for exact fit, the easy-to-install kit includes front and rear head pipe shields.

65400458	\$199.95
Fits '18-later FLDE, FLHC and FLHCS models.	
65400459	\$199.95
Fits '18-later FLSL and FXLR models.	
65400460	\$199.95
Fits '18-later FLFB, FLFBS, FXBR and FXBRS mod	lels.

Street legal and/or street compliant statements refer to product meeting 50-State emissions and noise standards in the United States.

Stage I Upgrade – Softail® Exhaust

A. SCREAMIN' EAGLE® STREET CANNON MUFFLERS – FAT BOB® MODELS

These 4.5" street compliant high-flow mufflers have been specifically tuned to deliver an aggressive exhaust note and improved performance. The straight-through perforated baffle reduces airflow restriction, and produces a rich exhaust note throughout the entire RPM range. You get a great performance, a powerful base rumble and a throaty tone while on the throttle, while maintaining a mellow note while cruising. Available in your choice of Brushed Satin Chrome or heat resistant Satin Black ceramic finish. Matching or contrasting end caps (sold separately) complete the custom look.

Fits '18-later FXFB and FXFBS models. Installation requires separate purchase of Muffler End Caps P/N 65100122 or 65100123. All models require ECM calibration with Screamin' Eagle® Pro Street Tuner (sold separately). 50-State U.S. EPA compliant.

Brushed Satin Chrome.	\$499.95
Satin Black.	\$499.95

Designed for International markets that require ECE certified mufflers. Fits '18-later FXFB and FXFBS models. Installation requires separate purchase of Muffler End Caps P/N 65100122 or 65100123.

64900642	Brushed Satin Chrome.	\$499.95
64900643	Satin Black.	\$499.95

B. MUFFLER END CAPS - 4.5" FAT BOB

These easy-to-install caps allow you to finish your 4.5" Fat Bob® Screamin' Eagle mufflers your way. Sold in pairs these Brushed Satin Chrome or Satin Black end caps feature a subtle engraved Screamin' Eagle script for a clean look. Installation hardware included.

Fits '18-later FXFB and FXFBS models equipped with Screamin' Eagle Street Cannon Mufflers P/N 64900640, 64900641, 64900642 and 64900643.

65100123	Brushed Satin Chrome.	\$119.95
65100122	Satin Black.	\$119.95



A. SCREAMIN' EAGLE STREET CANNON MUFFLERS - FAT BOB, BRUSHED SATIN CHROME



A. SCREAMIN' EAGLE STREET CANNON MUFFLERS - FAT BOB, SATIN BLACK



A. SCREAMIN' EAGLE STREET CANNON MUFFLERS – FAT BOB



B. MUFFLER END CAPS - 4.5" FAT BOB

Street legal and/or street compliant statements refer to product meeting 50-State emissions and noise standards in the United States.

The street legal and/or street compliant statements may not apply to markets outside of the United States.

Notice: The prices appearing in this catalog are the manufacturer's suggested retail prices. Actual retail prices may vary.



C. SCREAMIN' EAGLE STREET CANNON MUFFLERS – SPORT GLIDE MODELS, BLACK (SHOWN WITH BLACK MUFFLER SHIELD)



C. SCREAMIN' EAGLE STREET CANNON MUFFLERS – SPORT GLIDE MODELS, CHROME (SHOWN WITH CHROME MUFFLER SHIELD)



D. MUFFLER END CAPS

Stage I Upgrade - Softail® Exhaust

C. SCREAMIN' EAGLE® STREET CANNON MUFFLERS – SPORT GLIDE™ MODELS

E

Tuned to provide a deep base exhaust note and great rumble throughout the RPM range, this 4.5" Street Cannon muffler delivers the famous Harley sound while preserving the peace with your neighbors. You get a nice bark when you get on the throttle, and a deep mellow tone when cruising at constant speed. The tuned baffle works with the internal high flow catalyst to strike the perfect balance required to deliver performance that you can feel in your gut. The large 4.5" diameter Street Cannon provides free flow of exhaust gases with just the right amount of back pressure for a smooth-running ride and can be fitted with a wide variety of styled muffler end caps to provide the perfect finishing touch. Requires choice of chrome or satin black muffler shield with laser-etched logo.

Fits '18-later FLSB models. Installation requires separate purchase of Muffler Shield, Muffler End Cap, Muffler Clamp P/N 65900007 (Qty 1) and Muffler Gasket P/N 65900040 (Qty 1). Requires ECM calibration with Screamin' Eagle® Pro Street Tuner (sold separately). Screamin' Eagle performance upgrades for FLSB are 49-state U.S. EPA approved. Pending approval for use in California.

64900752	Chrome.	\$424.95
64900754	Black	\$479.95

Designed for International markets that require ECE certified mufflers. Fits '18-later FLSB models. Installation requires separate purchase of Muffler Shield, Muffler End Cap, Muffler Clamp P/N 65900007 (Qty 1) and Muffler Gasket P/N 65900040 (Qty 1).

64900756	Chrome, ECE	\$509.95
64900758	Black, ECE	\$519.95

Shown with:

MUFFLER SHIELD

Styled to hug the lines of the uniquely shaped stepped muffler design of the Screamin' Eagle Street Cannon for Sport Glide™. Offered in both chrome and satin black and feature a subtle engraved Screamin' Eagle script for a clean look.

Fits '18-later FLSB models equipped with Screamin' Eagle Street Cannon Mufflers P/Ns 64900752, 64900754, 64900756, 64900758.

65400466	Chrome.	\$64.95
65400468	Black.	\$74.95

D. MUFFLER END CAPS - 4.5"

Fits '18-later FLSB and '17-later Touring models equipped with 4.5" Screamin' Eagle Street Cannon Mufflers. Does not fit CVO™ Touring mufflers. Sold individually.

	,	
1. 65100165	Slash Cut – Chrome.	\$55.95
2. 65100166	Slash Cut – Black.	\$55.95
3. 65100162	Defiance - Chrome.	\$99.95
4. 65100163	Defiance – Gloss Black.	\$99.95
5. 65100164	Defiance - Machine Cut.	\$104.95
6. 65100160	Two-Piece – Chrome.	\$84.95
7. 65100161	Two-Piece – Black.	\$84.95

Street legal and/or street compliant statements refer to product meeting 50-State emissions and noise standards in the United States.

Stage I Upgrade – Softail® Exhaust

A. SCREAMIN' EAGLE® MUFFLER KIT -FXDR™ 114 MODELS

The Screamin' Eagle® Titanium Performance Slip-on Muffler features Full Titanium construction providing a 50% weight reduction over stock mufflers increasing performance and acceleration. Kit includes pre-installed carbon fiber end cap and carbon fiber muffler shield along with required hardware for installation.

₿

64900749 DOM Fits '19-later FXDRS models. All models require ECM calibration with Screamin' Eagle Pro Street Tuner (sold separately). 50-State U.S. EPA compliant.

64900760 ECE

\$9.25

Designed for international markets that required ECE certification. Fits '19-later FXDRS models.



A. SCREAMIN' EAGLE MUFFLER KIT - FXDR 114 MODELS



Street legal and/or street compliant statements refer to product meeting 50-State emissions and noise standards in the United States.



B. SATIN BLACK COLLECTOR SHIELD - SPORT GLIDE MODELS

Stage I Upgrade - Softail® Exhaust

SATIN BLACK EXHAUST SHIELDS

Extend the custom look along the bike's entire profile. These formed steel exhaust shields are available in a unique satin black finish that complements black Screamin' Eagle® Street Cannon Muffler Shields. This exhaust kit has survived stringent Harley-Davidson® testing for durability and corrosion resistance. Manufactured to Original Equipment standards for exact fit.

B. SATIN BLACK COLLECTOR SHIELD 65400480

Fits '18-later FLSB models.

\$74.95

C. SATIN BLACK COLLECTOR SHIELD 65400481

Fits '18-later FXFB and FXFBS models.

\$99.95

D. SATIN BLACK EXHAUST SHIELD KIT

65400472

\$169.95 Fits '18-later FLSB, FXFB, FXFBS and '19-later FXDRS'



C. SATIN BLACK COLLECTOR SHIELD - FAT BOB MODELS



D. SATIN BLACK EXHAUST SHIELD KIT

Street legal and/or street compliant statements refer to product meeting 50-State emissions and noise standards in the United States.

Stage I Upgrade – Touring Exhaust

A. SCREAMIN' EAGLE® STREET CANNON PERFORMANCE SLIP-ON MUFFLERS – 4.5"

₽

Dialed in to enhance the performance of the Milwaukee-Eight® engine, these slip-on mufflers feature a large inlet for improved airflow. When teamed with a free-flowing air cleaner, these Street Cannon mufflers deliver horsepower and torque gains you can feel. The large 4.5" diameter mufflers are tuned to provide a rich exhaust note, a deep bass rumble, and great throaty sound when you roll on the throttle. But to strike a balance with your neighbors, the large internal volume and strategically designed baffles help maintain the peace at partial throttle. The large diameter body adds a muscular look to your ride, and the newly designed mounts keep the mufflers tucked in close to the bags for a clean profile. These Street Cannon mufflers feature a die-cast Screamin 'Eagle® medallion on their flanks, and can be fitted with a wide variety of styled muffler end caps to provide the perfect finishing touch.

Fits '17-later Touring models. Does not fit Trike models. Installation requires separate purchase of Muffler Clamps P/N 65900012 and 65900015. Requires separate purchase of end caps. All models require ECM calibration with Screamin' Eagle Pro Street Tuner for proper installation. 50-State U.S. EPA compliant.

64900552A	Chrome.	\$449.95
64900553A	Satin Black.	\$499.95

Fits '17-later Touring models. Does not fit Trike models. Designed for International markets that require ECE certified mufflers. Includes matching Two-piece Muffler end caps. Installation requires separate purchase of Muffler Clamps P/N 65900012 and 65900015.

64900555A	Chrome – ECE Certified.	\$599.95
64900554A	Satin Black - ECE Certified.	\$699.95

B. SATIN BLACK EXHAUST SHIELD KIT

These formed steel exhaust shields feature a unique black coating that complements the finish of the Screamin' Eagle black slip-on mufflers. The rich black coating maintains its uniform black finish and has survived stringent Harley-Davidson testing for durability and corrosion resistance. Manufactured to Original Equipment standards for exacting fit, the easy-to-install kit includes front and rear head pipe shields.

65400285 \$249.95

Fits '17-later Touring and Trike models.



A. SCREAMIN' EAGLE STREET CANNON PERFORMANCE SLIP-ON MUFFLERS – 4.5" – CHROME (SHOWN WITH CHROME TWO-PIECE END CAPS)



A. SCREAMIN' EAGLE STREET CANNON PERFORMANCE SLIP-ON MUFFLERS – 4.5" – SATIN BLACK (SHOWN WITH SATIN BLACK TWO-PIECE END CAPS)



Street legal and/or street compliant statements refer to product meeting 50-State emissions and noise standards in the United States.

B. SATIN BLACK EXHAUST SHIELD KIT





C. TWO-PIECE MUFFLER END CAP KIT - 4.5" - CHROME



C. TWO-PIECE MUFFLER END CAP KIT - 4.5" - SATIN BLACK



D. DEFIANCE COLLECTION MUFFLER END CAP KIT – 4.5" – CHROME



D. DEFIANCE COLLECTION MUFFLER END CAP KIT – 4.5" – GLOSS BLACK ANODIZED



D. DEFIANCE COLLECTION MUFFLER END CAP KIT – 4.5" – GLOSS BLACK WITH HIGHLIGHTS



D. DEFIANCE COLLECTION MUFFLER END CAPS



E. BLUNT SLASH UP/DOWN/OUT MUFFLER END CAP KIT – 4.5" – CHROME



E. BLUNT SLASH UP/DOWN/OUT MUFFLER END CAP KIT – 4.5" – SATIN BLACK

Stage I Upgrade - Touring Exhaust

C. TWO-PIECE MUFFLER END CAP KIT - 4.5"

Shaped to provide a complete finishing touch to the rear of your bike, these slash cut end caps feature a reverse cone rolled edge for a massive solid billet look. The reverse cone opening hugs the internal slotted flash suppressor-inspired barrel for a weapons-grade style.

Fits '17-later Touring models equipped with 4.5" Screamin' Eagle® Street Cannon mufflers. Does not fit CVO™ Touring mufflers.

65100078	Chrome.	\$149.95
65100076	Satin Black	\$149 95

D. DEFIANCE COLLECTION MUFFLER END CAP KIT - 4.5"

Show your complete disregard for the rules. Anything but traditional, these forged aluminum muffler end caps add a new rebellious look to your bike. The deep longitudinal lines add visual length to the bike's profile, and the big, beefy look is the perfect complement to the Street Cannon 4.5" mufflers. Available in your choice of chrome, machine cut anodized black or full black finishes, this kit includes two end caps and all required mounting hardware.

Fits '17-later Touring models equipped with 4.5" Screamin' Eagle Street Cannon mufflers. Does not fit CVO Touring mufflers

65100095	Chrome.	\$184.95
65100096	Gloss Black Anodized.	\$184.95
65100097	Gloss Black with Machined Highlights.	\$199.95

E. BLUNT SLASH UP/DOWN/OUT MUFFLER END CAP KIT – 4.5"

These easy-to-install slash cut end caps allow you to finish your 4.5" Screamin' Eagle Street Cannon mufflers your way. Sold in pairs. Installation hardware included.

Fits '17-later Touring models equipped with 4.5" Screamin' Eagle Street Cannon mufflers. Does not fit CVO Touring mufflers

65100085	Chrome.	\$99.95
65100084	Satin Black.	\$99.95

Street legal and/or street compliant statements refer to product meeting 50-State emissions and noise standards in the United States.

Stage I Upgrade - Trike Exhaust

A. SCREAMIN' EAGLE® STREET CANNON PERFORMANCE SLIP-ON MUFFLERS

Cue the orchestra. We tuned these mufflers to provide an exhaust note with some extra deep bass. You get the rumble you want and enhance that famous Harley sound, while preserving the peace with your neighbors. The tuned baffles work with the large internal volume to strike the perfect balance required to deliver performance that you can feel in your gut. The large 4.0" diameter Street Cannons provide free flow of exhaust gases with just the right amount of back pressure for a smooth-running ride. The die-cast Screamin' Eagle® medallion adds a rich touch to your bike's profile and a large selection of end cap designs are available (sold separately) to provide the perfect finishing touch. 50-State U.S. EPA compliant.

B

Fits '09-'16 Touring and '09-later Trike models (except CVO™ models and '10 FLHX and FLTRX models). Installation requires separate purchase of 4" end caps and Muffler Clamps P/N 65296-95A (Qty 2). All EFI models require ECM calibration for proper installation. '17-later models require recalibration with Screamin' Eagle Pro Street Tuner (sold separately).

64900186B	Chrome.	\$399.95
64900187B	Jet Black.	\$449.95

B. MUFFLER END CAPS - 4"

These End Cap Kits allow you to personalize your Screamin' Eagle® Street Performance Touring Mufflers. Available in your choice of styles, these easy-to-install caps are dressed with the same finish as the mufflers and exhaust shields for a consistent look front to back. Sold in pairs, the kit includes all required mounting hardware.

Fits '09-'16 Touring and '09-later Trike models equipped with Screamin' Eagle Street Cannon Touring 4" End Cap Mufflers. Does not fit 4" CVO Touring mufflers.

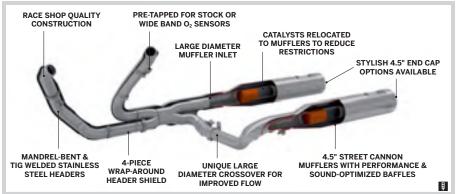
65100062	Short Slash.	\$89.95
65100016	Revolver.	\$99.95
65100015	Piston.	\$99.95
65100019	Slash Up/Down/Out.	\$99.95
65100018	Billet Tapered Slash.	\$149.95
65100017	Fishtail.	\$149.95
65100028	Satin Black Anodized.	\$149.95
80611-09	Blunt Revolver.	\$129.95



A. SCREAMIN' EAGLE STREET CANNON PERFORMANCE SLIP-ON MUFFLERS (SHOWN WITH SLASH UP/DOWN/OUT END CAPS)



Street legal and/or street compliant statements refer to product meeting 50-State emissions and noise standards in the United States.



C. SCREAMIN' EAGLE HIGH-FLOW EXHAUST SYSTEM WITH STREET CANNON MUFFLERS



C. SCREAMIN' EAGLE HIGH-FLOW EXHAUST SYSTEM WITH STREET CANNON MUFFLERS – CHROME (SHOWN WITH TWO-PIECE MUFFLER END CAPS)



C. SCREAMIN' EAGLE HIGH-FLOW EXHAUST SYSTEM WITH STREET CANNON MUFFLERS –
SATIN BLACK (SHOWN WITH TWO-PIECE MUFFLER END CAPS)



C. HIGH-FLOW EXHAUST - CHROME



C. HIGH-FLOW EXHAUST - SATIN BLACK

Stage I Upgrade - Touring Exhaust

C. SCREAMIN' EAGLE® HIGH-FLOW EXHAUST SYSTEM WITH STREET CANNON MUFFLERS

The Screamin' Eagle® High-Flow Exhaust system provides bolt-on performance by reducing the catalyst restrictions and improving exhaust flow. This exhaust system is optimized for use with Screamin' Eagle Stage Kit-equipped Milwaukee-Eight® engines. The complete exhaust system starts with race-shop constructed oversized mandrel-bent and hand TIG-welded stainless steel head pipes, and flows through a unique crossover to improve the flow of spent cylinder gasses. The large inlet 4.5" Street Cannon mufflers feature baffles that are optimized for aggressive performance and sound under acceleration, and deliver a rich mellow note. The combination of tuned-flow headers and Street Cannon mufflers with relocated catalyst maximizes horsepower, maintains solid midrange torque and manages heat. The proof is in the horsepower and torque numbers. Dial the system to your motorcycle by using the Screamin' Eagle Pro Street Tuner to tune your ECM specifically to match your performance upgrades. The complete system includes exhaust headers pre-tapped for standard or Screamin' Eagle wide-band O2 sensors, large 4.5' diameter Street Cannon mufflers, and matching exhaust heat shields. Complete the look with your choice of custom muffler end caps (sold separately). 50-State U.S. EPA compliant.

Fits '17-later Touring models. Does not fit Trike models. Separate purchase of Screamin' Eagle 4.5" end caps required. All models require ECM calibration with Screamin' Eagle Pro Street Tuner for proper installation. See Dealer for details.

64800059	Chrome.	\$1,299.95
64800062	Satin Black.	\$1,399.95

Street legal and/or street compliant statements refer to product meeting 50-State emissions and noise standards in the United States.

STAGE II

THE BASICS

- Choose a **TORQUE CAM** or **POWER CAM** based on riding style
- A performance cam increases both the lift in the valve train (pushing the valve open further) and the duration of the valve opening (how long the valve stays open)

When installed by an authorized Harley-Davidson® Dealer within 60-days of the vehicle purchase, compliant kits do not impact the vehicle's limited warranty.

THE PERFORMANCE

TORQUE KIT

- The rider will feel up to a 15% increase in performance in the low- to mid- RPM range
- Experience crisp throttle response and acceleration that can be felt at slower speeds, perfect for passing slow moving vehicles without downshifting

POWER KIT

- The rider will feel up to a 25% increase in performance in the mid- to upper- RPM range
- Experience an adrenaline-pumping burst of speed while heading towards the red line



TORQUE



POWER



A. SCREAMIN' EAGLE® MILWAUKEE-EIGHT® STAGE II – TORQUE KIT (CHROME COVERS SHOWN)



B. SCREAMIN' EAGLE MILWAUKEE-EIGHT STAGE II – POWER KIT (GLOSS BLACK COVERS SHOWN)

A. SCREAMIN' EAGLE® MILWAUKEE-EIGHT® STAGE II – TORQUE KIT

This kit was developed for the budget minded rider that wants to experience crisp throttle response and acceleration they can feel at slower speeds. The 5% increase in torque can be felt immediately off the line and continues to build by up to a 14% increase @ 4500 RPM – the ideal power band for passing slow moving vehicles.

SE8-447 Cam

- Delivers enhanced torque and horsepower in the low to mid RPM range
- Produces passing power without a downshift or high revs
- · Minimally invasive only requiring opening of the cam chest
- Retains Original Equipment Factory Warranty
- 50-State U.S. EPA compliant

Fit's '18-later Softail® and '17-later Touring models. Does not fit Trike models. Not intended for use on '18-later CVO™ Touring models. Requires separate purchase of Cam Drive Retention Kit P/N 25566-06. Installation may require Cam Spacer Kit P/N 25928-06. All models require ECM calibration with Screamin' Eagle® Pro Street Tuner for proper installation. See Dealer for details. Pending Regulatory approval for '19-later models. Refer to the product information at www.H-D.com/shop for status. Screamin' Eagle performance upgrades for FLSB are 49-state U.S. EPA approved and is pending approval for use in California.

92500047	Chrome Covers.	\$399.95
92500074	Gloss Black Covers.	\$429.95

B. SCREAMIN' EAGLE MILWAUKEE-EIGHT STAGE II – POWER KIT

This kit was developed for the budget minded rider that wants to experience that adrenaline-pumping burst of speed while heading toward the red line. The additional power starts to build @ 3000 RPM and continues to build by up to 24% at redline. Riding the bike aggressively will require downshifting to lower gears to keep the engine operating in the higher RPM range.

SE8-462 Cam

- Ideal for riders looking for excitement and are willing to ride in the upper RPM range
- \bullet Produces greater acceleration in the mid and upper RPM range
- · Minimally invasive only requiring opening of the cam chest
- Retains Original Equipment Factory Warranty
- 50-State U.S. EPA compliant

Fit's '18-later Softail and '17-later Touring models. Does not fit Trike models. Requires separate purchase of Cam Drive Retention Kit P/N 25566-06. Installation may require Cam Spacer Kit P/N 25928-06. All models require ECM calibration with Screamin' Eagle Pro Street Tuner for proper installation. See Dealer for details. Pending Regulatory approval for '19-later models. Refer to the product information at www.H-D.com/shop for status. Screamin' Eagle performance upgrades for FLSB are 49-state U.S. EPA approved and is pending approval for use in California.

92500058	Chrome Covers.	\$399.95
92500075	Gloss Black Covers.	\$429.95

Description	Part Number	Lift @ Valve Intake/Exhaust	Duration @ .050" Intake/Exhaust	Timing @ .050" Lift Open/Closed	TDC Lift @ Valve Intake/Exhaust
Stock	25400190	.350"/.374"	174°/199°	Intake: 7° ATDC/1° ABDC Exhaust: 33° BBDC/14° BTDC	.057"/.048"
CVOTM	25400273	.432"/.445"	188°/212°	Intake: 11° ATDC/19° ABDC Exhaust: 47° BBDC/15° BTDC	.044"/.044"
SE8-447 TORQUE	25400199	.447"/.462"	197°/217°	Intake: 0° ATDC/17° ABDC Exhaust: 42° BBDC/5° BTDC	.080"/.064"
SE8-462 POWER	25400200	.462"/.463"	197°/235°	Intake: 7° ATDC/24° ABDC Exhaust: 53° BBDC/2° BTDC	.057"/.086"
SE8-498 POWER Included in Stage III Kit	25400202	.498"/.491"	209°/247°	Intake: 4° ATDC/33° ABDC Exhaust: 60° BBDC/7° BTDC	.065"/.103"
SE8-515 POWER	25400201	Front Cylinder .515"/.513"	Front Cylinder 227°/249°	Front Cylinder Intake: 2° BTDC/45° ABDC Exhaust: 62° BBDC/7° ATDC	Front Cylinder .056"/.066"
Included in Stage IV Kit	- 2340 0201	Rear Cylinder .516"/.515"	Rear Cylinder 219°/242°	Rear Cylinder Intake: 6° ATDC/45° ABDC Exhaust: 61.5° BBDC/.5° ATDC	Rear Cylinder .036"/.052"

 $Theoretical, based on rocker arm \ ratio of 1.65. \ Valve \ train \ components, operation \ temperature \ and \ tolerance \ stack-up \ will \ affect \ actual \ lifts.$

C. SCREAMIN' EAGLE PERFORMANCE CAM SPECS

C. MILWAUKEE-EIGHT® PERFORMANCE CAMS

Screamin' Eagle performance upgrades for FLSB are 49-state U.S. EPA approved. Pending approval for use in California.

Screamin' Eagle® SE8-447 Cam - Torque

- · Enhanced torque in the low to mid RPM band
- · Ideal for a fully-loaded bike
- · Increased horsepower in the mid RPM range
- Responds well to roll-on throttle application
- · Crisp throttle response and acceleration at lower speeds
- Can be used with stock valve springs

Pending Regulatory approval for '19-later models. Refer to the product information at www.H-D.com/shop for status. 25400199 \$189.95

Screamin' Eagle SE8-462 Cam - Power

- · Improved power in mid and upper RPM band
- Ideal for a fully-loaded bike
- Thrilling acceleration and crisp throttle response
- · Ideal for rider who likes to downshift and twist the throttle
- Responds well to aggressive throttle application
- Can be used with stock valve springs

Pending Regulatory approval for 19-later models. Refer to the product information at www.H-D.com/shop for status. 25400200 \$189.95

Screamin' Eagle SE8-498 Cam - Power

Replacement cam for models equipped with Screamin' Eagle® Milwaukee-Eight® Stage III Kits.

- · Improved acceleration on the straightaway
- · Ideal for lighter bike with bigger displacement
- Exhilarating acceleration at high engine speeds.
- Responds well to a healthy twist of the throttle
- High-lift profile for complete filling of cylinders
- Requires Performance Valve Springs P/N 18100080

25400202 \$189.95

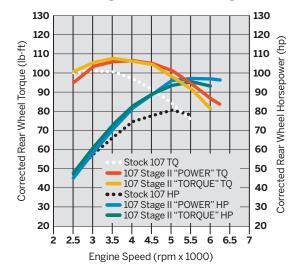
Screamin' Eagle SE8-515 Cam

Replacement cam for models equipped with Screamin' Eagle Milwaukee-Eight Stage IV Kits.

- Hard acceleration off the line
- \bullet Improved mid-range and high RPM horsepower
- \bullet Stump-pulling torque throughout the RPM band
- · Significant increase in rear wheel torque and power
- High lift and long duration for complete cylinder filling
- Requires Performance Valve Springs P/N 18100080

25400201 \$189.95

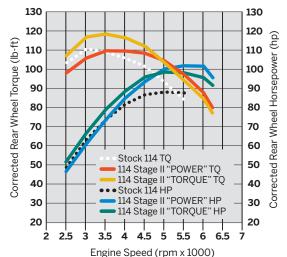
Milwaukee-Eight® 107 Stock vs. 107 Stage II*



*FLHX 107 Stage II "POWER" with Ventilator A/C &
Street Cannon Mufflers

*FLHX 107 Stage II "TORQUE" with Heavy Breather A/C &
Street Cannon Mufflers

Milwaukee-Eight 114 Stock vs 114 Stage II**



** FLHXSE 114 Stage II "POWER" with Ventilator A/C & Street Cannon Mufflers

** FLHXSE 114 Stage II "TORQUE" with Heavy Breather A/C & Street Cannon Mufflers

Street legal and/or street compliant statements refer to product meeting 50-State emissions and noise standards in the United States.

The street legal and/or street compliant statements may not apply to markets outside of the United States.

STAGE III

THE BASICS

- An increase in engine displacement allows the engine to swallow more air and fuel, a higher compression piston squeezes the air and fuel into a more volatile mixture and when combined, generates more power when ignited
- Displacement increases are accomplished with larger cylinders, matching pistons, and the proper cam upgrade

THE PERFORMANCE

- Riders will experience a performance increase throughout the entire RPM range, with up to a 35% increase in the mid- to upper- RPM range
- Produces instant passing power without downshifting
- Delivers excellent stoplight to freeway speed and on-ramp acceleration



When installed by an authorized Harley-Davidson® Dealer within 60-days of the vehicle purchase, compliant kits do not impact the vehicle's limited warranty.

A. SCREAMIN' EAGLE® MILWAUKEE-EIGHT® ENGINE STAGE III KIT

This kit was developed for the rider looking for a solid seat of the pants increase you can feel – every time you roll on the throttle. The increase in displacement and the bump in compression deliver a significant increase in torque and power over stock while restoring the sensation of riding solo when taking that long trip with a passenger and luggage. The Stage III 107 to 114 upgrade delivers up to 39% more power, and the 114 to 117 upgrade increases power by up to 24% when compared to the Original Equipment engine configurations. The increased compression and cam upgrade will also deliver 17% improvement over a stock CVO117 configuration.

- •Delivers increased throttle response throughout the entire RPM range
- Produces flexible roll-on passing power without a required downshift
- •Delivers excellent stop-light to freeway speed on-ramp acceleration
- •Retains Original Equipment Factory Warranty
- •50-State U.S. EPA compliant

Kits include the following Screamin' Eagle® components:

- Screamin' Eagle 4.075" Bolt-On Cylinders
- Forged 11:1 High Compression Aluminum Coated Pistons
- High performance Piston Rings
- SE8-498 Cam
- Screamin' Eagle Performance Valve Springs
- Screamin' Eagle High Performance Tappets
- Multi-layer coated Head Gaskets
- Cylinder Base and Cam Cover Gaskets
- Screamin' Eagle Cam Bearing Upgrade
- High Capacity Clutch Springs (1200N)
- Most necessary gaskets and seals

Pending Regulatory approval for '19-later models. Refer to the product information at www.H-D.com/shop for status. Screamin' Eagle performance upgrades for FLSB are 49-state U.S. EPA approved and is pending approval for use in California.

Stage III - 107CI to 114CI

Fits '18-later Softail® and '17-later Touring models equipped with 107Cl Milwaukee-Eight® engine. Does not fit Trike models. Requires separate purchase of Cam Drive Retention Kit P/N 25566-06. Installation may require Cam Spacer Kit P/N 25928-06. All models require ECM calibration with Screamin' Eagle Pro Street Tuner for proper installation.

92500056	Black Highlighted.	\$1,595.95
92500070	Black Non-Highlighted.	\$1,595.95

Stage III - 114CI to 117CI

Fits '18-later Softail and '17-later Touring models equipped with 114Cl Milwaukee-Eight engine. Does not fit Trike models. Requires separate purchase of Cam Drive Retention Kit P/N 25566-06. Installation may require Cam Spacer Kit P/N 25928-06. All models require ECM calibration with Screamin' Eagle Pro Street Tuner for proper installation.

92500072	Black Highlighted.	\$1,595.95
92500071	Black Non-Highlighted.	\$1,595.95

Stage III - 114CI to 117CI or 117CI to 117CI

Fits '18-later Softail and '17-later CVO™ Touring models equipped with 114Cl or 117Cl Milwaukee-Eight engine. Requires separate purchase of Cam Drive Retention Kit P/N 25566-06. Installation may require Cam Spacer Kit P/N 25928-06. All models require ECM calibration with Screamin' Eagle Pro Street Tuner for proper installation.

92500057 Black Granite. **\$1,595.95**

STAGE IV

THE BASICS

- Highest level performance upgrade available to provide a maximum increase in displacement, compression and flow
- Higher-flowing CNC ported cylinder heads and larger bore throttle body increase the velocity and feed large volumes of air and fuel into the engine, which maximizes power on a larger displacement engine
- Combines ported cylinder heads and larger throttle body in combination with cylinders, matching pistons and proper cam

B. SCREAMIN' EAGLE® MILWAUKEE-EIGHT® ENGINE STAGE IV KIT

This Stage IV Kit was developed to deliver maximum horsepower from the Milwaukee-Eight® engine - all the way to the redline. The system-matched combination of larger displacement cylinders, free flowing CNC-Ported cylinder heads and a cam with the highest available valve lift are the starting point to building the perfect engine for the performance junkie. The addition of the large 64mm bore throttle body and high-flow injectors provides great acceleration from first gear through sixth and exceptional response at the twist of the throttle. Designed for a high level of flexibility, this package is ideal for riders who want stump pulling torque throughout the RPM range and also crave plenty of arm-pulling acceleration when you whack the throttle. The Stage IV 107 to 114 upgrade delivers up to 52% more power, and the 114 to 117 upgrade increases power by up to 40% when compared to the Original Equipment engine configurations.

- •Delivers increased response throughout the entire RPM range
- •Provides thrilling acceleration when twisting the throttle
- •Maintains flat torque curve from cruising RPM to redline
- •Can be installed without removing the engine from the chassis
- •Retains Original Equipment Factory Warranty
- •50-State U.S. EPA compliant
- Pending Regulatory approval for '19-later models. Refer to the product information at www.H-D.com/shop for status. Screamin' Eagle performance upgrades for FLSB are 49-state U.S. EPA approved and is pending approval for use in California.

Kits includes:

- Screamin' Eagle® CNC Ported Cylinder Heads with
- Performance Valve Springs
- Screamin' Eagle 64mm Throttle Body
- Screamin' Eagle High Flow Injectors (5.5g/s)
- Screamin' Eagle 4.075" Bolt-On Cylinders
- Forged 11:1 High Compression Aluminum Coated Pistons
- High Performance Piston Rings
- SE8-515 Cam
- Screamin' Eagle Cam Bearing Upgrade
- Screamin' Eagle High Performance Tappets
- Multi-layer Coated Head Gaskets
- High Capacity Clutch Springs (1200N)
- High Capacity Clutch Disks (107CI to 114CI Kits only)
- Most necessary gaskets and seals

Stage IV - 107CI to 114CI - Air/Oil-Cooled

92500062 Black Highlighted. \$2,595.95
Fits '18-later Softail® and '17-later Touring models equipped with air/Oil-Cooled 107Cl Milwaukee-Eight engine. Does not fit Trike models. Requires separate purchase of Cam Drive Retention Kit P/N 25566-06. Installation may require Cam Spacer Kit P/N 25928-06. All models require ECM

calibration with Screamin' Eagle Pro Street Tuner for proper installation.

Stage IV - 114CI to 117CI - Air/Oil-Cooled

92500073 Black Highlighted. \$2,595.91 Fits '18-later Softail and '17-later Touring models equipped with air/oil cooled 114Cl Milwaukee-Eight engine. Does not fit Trike models. Requires separate purchase of Cam Drive Retention Kit P/N 25566-06. Installation may require Cam Spacer Kit P/N 25928-06. All models require ECM calibration with Screamin' Eagle Pro Street Tuner for proper installation.

THE PERFORMANCE

 The rider will feel exceptional acceleration, delivering significant gains and up to a 40%* increase in the higher RPM range



When installed by an authorized Harley-Davidson® Dealer within 60-days of the vehicle purchase, compliant kits do not impact the vehicle's limited warranty.



Stage IV - 117CI to 117CI - Air/Oil-Cooled

92500076 Black Granite. \$2,595.95
Fits '18-later CVO™ FLHXSE and FLTRXSE models equipped with air/Oil-Cooled 117CI Milwaukee-Eight engine. Requires separate purchase of Cam Drive Retention Kit P/N 25566-06. Installation may require Cam Spacer Kit P/N 25928-06. All models require ECM calibration with Screamin' Eagle Pro Street Tuner for proper installation.

Stage IV - 107CI to 114CI - Twin-Cooled™

92500060 Black Highlighted.

\$2,595.95

Fits '17-later Touring models equipped with Twin-Cooled 107Cl Milwaukee-Eight engine. Does not fit Trike models. Requires separate purchase of Cam Drive Retention Kit P/N 25566-06. Installation may require Cam Spacer Kit P/N 25928-06. All models require ECM calibration with Screamin' Eagle Pro Street Tuner for proper installation.

Stage IV - 114CI to 117CI or 117CI to 117CI - Twin-Cooled

Fits '17-later CVO Touring models equipped with 114Cl or 117Cl Milwaukee-Eight engine. Requires separate purchase of Cam Drive Retention Kit P/N 25566-06. Installation may require Cam Spacer Kit P/N 25928-06. All models require ECM calibration with Screamin' Eagle Pro Street Tuner for proper installation.

92500088	Black Highlighted.	\$2,595.95
92500064	CVO Black Granite.	\$2,595.95

Builders Components

A. SCREAMIN' EAGLE® STAGE INSERTS

Showcase your bike's performance enhancements with the Screamin' Eagle® Stage Inserts. The Stage Inserts are made to complement the Screamin' Eagle Timer Cover Base (sold separately).

Fits '18-later Softail® and '17-later Touring and Trike models equipped with Screamin' Eagle Timer Cover Base P/N 25600117.

1. 25600118	107 Stage I.	\$14.95
2. 25600119	107 Stage II.	\$14.95
3. 25600132	114 Stage I.	\$14.95
4. 25600120	114 Stage II.	\$14.95
5. 25600121	114 Stage III.	\$14.95
6. 25600122	114 Stage IV.	\$14.95
7. 25600123	117 Stage II.	\$14.95
8. 25600124	117 Stage III.	\$14.95
9. 25600125	117 Stage IV.	\$14.95

Shown with:

10. SCREAMIN' EAGLE TIMER COVER BASE

Showcase your bike's performance enhancements with the Screamin' Eagle Timer Cover Base. Start with this black Timer Cover and then select a Screamin' Eagle Stage Upgrade Insert that matches your engine size and Stage upgrades. (Inserts sold separately).

25600117 \$29.95

Fits '18-later Softail and '17-later Touring and Trike models. Requires separate purchase of Screamin' Eagle Stage Insert.



A. SCREAMIN' EAGLE STAGE INSERTS – 107 STAGE 1 (SHOWN ON SCREAMIN' EAGLE TIMER COVER BASE)



Street legal and/or street compliant statements refer to product meeting 50-State emissions and noise standards in the United States.

₿



B. SCREAMIN' EAGLE MILWAUKEE-EIGHT ENGINE CNC PORTED CYLINDER HEADS – AIR/OIL-COOLED – BLACK HIGHLIGHTED





C. SCREAMIN' EAGLE PREMIUM TAPERED QUICK-INSTALL ADJUSTABLE PUSHRODS – MILWAUKEE-EIGHT POWERTRAIN



D. SCREAMIN' EAGLE PERFORMANCE VALVE SPRING KIT - MILWAUKEE-EIGHT POWERTRAIN

MILWAUKEE-EIGHT® 33

Builders Components

B. SCREAMIN' EAGLE® MILWAUKEE-EIGHT® ENGINE CNC PORTED CYLINDER HEADS

Designed in conjunction with the system-matched components of the Screamin' Eagle® Milwaukee-Eight® Stage IV Performance Kit, these CNC-Ported Cylinder Heads have been meticulously machined to optimize air/fuel flow and velocity. Starting with a unique Screamin' Eagle cylinder head casting, the Screamin' Eagle team has dedicated countless hours of computer simulation and flow bench testing to maximize the flow through the intake and exhaust ports. The ports are meticulously machined on our five axis CNC machine to increase the velocity of the intake charge and to maximize exhaust scavenging. When combined with a larger bore throttle body, these CNC Cylinder Heads provide improved efficiency of cylinder filling, leading to more explosive power and increased rear wheel torque when compared to stock.

The CNC Ported Heads are factory equipped with high performance valve springs that remain stable with high lift cams and in high RPM operation.

Replacement cylinder heads for Twin-Cooled™ '17-later Touring and CVO™ models equipped with Screamin' Eagle | Milwaukee-Eight Stage IV Kits. All models require ECM calibration with Screamin' Eagle® Pro Street Tuner for proper installation. See Dealer for details.

16500379	Twin-Cooled – Black Highlighted.	\$1,399.95
16500527	Twin-Cooled – Black Granite Highlighted	\$1,399.95

Replacement cylinder heads for Air/Oil-Cooled '18-later Soffail® and '17-later Touring and CVO models equipped with Screamin' Eagle Milwaukee-Eight Stage IV Kits. All models require ECM calibration with Screamin' Eagle Pro Street Tuner for proper installation. See Dealer for details.

16500512	Air/Oil-Cooled – Black Highlighted.	\$1,399.95
16500538	Air/Oil-Cooled – Black Granite Highlighted.	\$1,399.95

C. SCREAMIN' EAGLE PREMIUM TAPERED QUICK-INSTALL ADJUSTABLE PUSHRODS

These premium pushrods are tapered for enhanced clearance at the cylinder head, allowing the use of higher lift cams. The one-piece chrome moly tube adds rigidity and durability and the threaded adjustment feature provides easy cam installation without removing the cylinder heads or rocker boxes. To simplify adjustment, the tube features six flats, with one flat marked with a large dot for tracking the adjustment. The threaded rod features 4 flats to reduce wrench swing. Each pushrod features the Screamin' Eagle logo and is marked for Intake or Exhaust. These features enhance the overall installation experience by reducing labor to install. Kit includes 4 pushrods and required pushrod tube covers.

Fits '18-later Softail and '17-later Touring and Trike models.

17900073	With Black Covers.	\$249.95
17900058	With Chrome Covers.	\$199.95

D. SCREAMIN' EAGLE PERFORMANCE VALVE SPRING KIT

These performance beehive-shaped valve springs provide increased stiffness and strength in a compact design. Designed to support the installation of higher lift cams, these performance springs help maintain the stability of the valve train in high RPM conditions. When compressed, these valves have a higher rate of stiffness to keep the valves from bouncing off the valve seat or "floating" (not closing completely) during aggressive throttle application. Complete kit includes 8 springs, upper collars and keepers and lower collars with integral valve seals. Recommended for use with cam lifts greater than .470".

18100080 \$269.95

Fits '18-later Softail and '17-later Touring and Trike models.

Street legal and/or street compliant statements refer to product meeting 50-State emissions and noise standards in the United States.

The street legal and/or street compliant statements may not apply to markets outside of the United States.

Notice: The prices appearing in this catalog are the manufacturer's suggested retail prices. Actual retail prices may vary.

Builders Components

A. SCREAMIN' EAGLE® 4.075" BIG BORE BOLT-ON CYLINDERS - MILWAUKEE-EIGHT® POWERTRAIN

Now, you can increase the displacement of your Milwaukee-Eight® engine without removing the engine from the chassis. The Screamin' Eagle team has engineered a 4.075" Big Bore Cylinder that increase the internal bore but slips into the existing case bore without modification. When combined with the appropriate piston and flywheel combination in the Screamin' Eagle® Stage III or IV kits, these cylinders can increase the displacement of your Milwaukee-Eight engine from 107 to 114Cl or 114 to 117Cl. The kit includes front and rear cylinders and cylinder head and cylinder base gaskets.

Replacement cylinders for '18-later Softail® and '17-later Milwaukee-Eight models equipped with Screamin' Eagle Stage III and IV kits.

16800120	Black Highlighted.	\$389.95
16800125	Black Granite.	\$389.95
16800174	Black (non-highlighted).	\$389.95

B. STROKER FLYWHEEL AND ROD ASSEMBLY - 4-1/2

Original Equipment on '17-later CVO™ Touring and '18 Softail 114Cl models. Installation requires removal of engine from the chassis and disassembly of the engine cases.

24100045A \$849.95

Replacement Flywheel and Rod Assembly for '18-later Softail 114CI models and '17-later CVO Touring models.

C. SCREAMIN' EAGLE FORGED HIGH COMPRESSION PISTON KIT

Developed to work in concert with the Screamin' Eagle Milwaukee-Eight Stage III and IV kits, these pistons increase the engine's compression ratio to 11.0:1, and deliver impressive gains in torque and horsepower when coupled with those kits. Forged from high-strength aluminum, the pistons are precision-machined, and feature coated skirts for a tight tolerance fit and quieter operation. The pistons are equipped with a 1mm, 1mm, 2mm ring pack that features a steel top ring with a friction-fighting coating and a napier second ring. Complete kit includes 2 pistons, rings, wrist pins and clips.

4.075" Bore x 4-3/8" Stroke -21900084

\$349.95

107 to 114CI Conversion. Replacement pistons for '18-later Softail and '17-later Touring models equipped with Screamin' Eagle Milwaukee-Eight Stage III and IV 107-114CI kit.

4.075" Bore x 4-1/2" Stroke -21900087

114 to 117CI Conversion.

Replacement pistons for '18-later Softail and '17-later CVO Touring models equipped with Screamin' Eagle Milwaukee-Eight Stage III and IV 114-117Cl kit.

D. SCREAMIN' EAGLE HIGH-PERFORMANCE **INNER CAM BEARING**

High-performance Inner Cam Bearings are a smart upgrade when installing high-lift cams in a race bike. These bearings provide increased load capacity and extend the engine life in extreme racing conditions. Kit includes single bearing required for one Milwaukee-Eight engine.

9298A \$11.95

Fits '17-later Touring and Trike models



A. SCREAMIN' EAGLE 4.075" BIG BORE BOLT-ON CYLINDERS - MILWAUKEE-EIGHT POWERTRAIN



B. STROKER FLYWHEEL AND ROD ASSEMBLY - 4-1/2"



C. SCREAMIN' EAGLE FORGED HIGH COMPRESSION PISTON KIT (21900084 SHOWN)



D. SCREAMIN' EAGLE HIGH-PERFORMANCE **INNER CAM BEARING**

Street legal and/or street compliant statements refer to product meeting 50-State emissions and noise standards in the United States

The street legal and/or street compliant statements may not apply to markets outside of the United States.

Notice: The prices appearing in this catalog are the manufacturer's suggested retail prices. Actual retail prices may vary.

Builders Components

E. SCREAMIN' EAGLE® HIGH-FLOW 64MM EFI THROTTLE BODY – MILWAUKEE-EIGHT® ENGINE

Standard equipment in Milwaukee-Eight® engine Stage IV Kits, this high-flow 64mm Throttle Body will pass significantly more air and fuel mixture into your engine. Kit includes large capacity throttle body, port-matched aluminum intake manifold, and intake seals. Can be used with Original Equipment or High-Flow Injectors.

27200040

Replacement throttle body for '18-later Softail® and '17-later Touring models equipped with Screamin' Eagle® Milwaukee-Eight Stage IV kits. Compatible with all Screamin' Eagle Milwaukee-Eight High-Flow Air cleaners. All models require ECM calibration with Screamin' Eagle Pro Street Tuner for proper installation. See Dealer for details.

SCREAMIN' EAGLE HIGH-FLOW INJECTOR KIT - MILWAUKEE-EIGHT ENGINE (5.5 G/SEC)*

Standard equipment in Milwaukee-Eight Stage IV Kits, these high-flow injectors provide fuel delivery at the rate of 5.5 grams/second, 24% more than the Original Equipment injectors. Designed to match the increased air velocity and fuel delivery demands of the Milwaukee-Eight engine equipped with big bore cylinders, ported heads and larger throttle body.

\$149.95

Replacement fuel injectors for '18-later Softail '17-later Touring models equipped with Screamin' Eagle Milwaukee-Eight Stage IV kits. All models require ECM calibration with Screamin' Eagle Pro Street Tuner for proper installation. See Dealer for details.

*NOTICE: Installation of this kit requires recalibration for proper function. Failure to do so may cause a lean fuel condition which may result in engine damage.



E. SCREAMIN' EAGLE HIGH-FLOW 64MM EFI THROTTLE BODY - MILWAUKEE-EIGHT ENGINE



E. SCREAMIN' EAGLE HIGH-FLOW 64MM EFI THROTTLE BODY – MILWAUKEE-EIGHT ENGINE



F. SCREAMIN' EAGLE HIGH-FLOW INJECTOR KIT - MILWAUKEE-EIGHT ENGINE (5.5 G/SEC)

Street legal and/or street compliant statements refer to product meeting 50-State emissions and noise standards in the United States.

The street legal and/or street compliant statements may not apply to markets outside of the United States.

Notice: The prices appearing in this catalog are the manufacturer's suggested retail prices. Actual retail prices may vary.

TWIN CAM POWERTRAIN

Screamin' Eagle® Stage upgrades offer complete street-compliant performance configurations engineered to generate specific torque and horsepower gains. Eliminating all the guesswork and trial-and-error testing normally associated with engine modifications, Stage upgrades include everything you need to enhance your bike's performance.



STAGE I

INTAKE + EXHAUST + TUNING

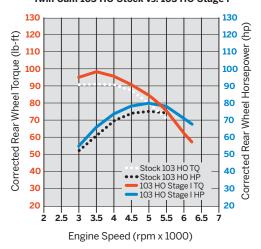
The easiest and most cost effective step to improve your motorcycle's performance is to increase the air flow into and out of the engine. A high-flow air cleaner and system-matched slip-on mufflers provide horsepower and torque improvements you can feel throughout the RPM range, and serve as the core components for all performance upgrades. ECM calibration is required to tune the fuel flow and timing required to accommodate the improved air flow.

Stage I upgrade can be installed without engine disassembly. No special tools are required. Requires ECM tuning.





Twin Cam 103 HO Stock vs. 103 HO Stage I



STAGE II

STAGE I + CAM UPGRADE

Adding performance cams to a Stage I equipped bike is the next step to improved performance. Cam choices allow you to tailor the engine's performance to your specific needs. A "torque" cam offers on-demand throttle response from low- to mid-RPM at cruising speed. A "power" cam targets high-rpm, wide-open throttle response that keeps pulling right up to redline. ECM calibration tuning is required to accommodate the increased valve timing, and performance valve springs may be required for high-lift cams.

Stage II upgrade requires minor engine disassembly to replace the cam. Adjustable pushrods allow cam installation without removing the rocker box. Special tools and ECM tuning are required.





STAGE III

STAGE I + CAMS + BIG BORE CYLINDERS & PISTONS

The next step on the performance journey is to build a "bigger" engine. An increase in engine displacement allows the engine to swallow more air and fuel, a higher compression piston squeezes the air/fuel into a more volatile mixture, and when combined, generates more power when ignited. A displacement and compression increase provides torque increases throughout the entire RPM range with a 15-25% improvement in the mid-range power. ECM calibration tuning is required to adjust fuel flow and timing to accommodate the increased displacement.

Stage III bolt-on upgrade requires removal of the engine's top-end and opening the cam chest. Engine remains in the chassis and no machining is required. Special tools and ECM tuning are required.





STAGE IV

STAGE I + CAMS, BIG BORE CYLINDERS & PISTONS, CYLINDER HEADS & THROTTLE BODY

To maximize the impact of the increased displacement gained with Stage III updates, the addition of free-flowing ported cylinder heads and a big bore throttle body top off the performance build. Designed to satisfy the high RPM, throttle twisting rider, the Stage IV update delivers 20-30% increase in power that keeps pulling right up to the redline, without sacrificing mid-range torque. ECM calibration tuning is required to add more fuel, and a higher-lift cam may be required to deliver maximum power.

Stage IV bolt-on upgrade requires removal of the engine's top-end and opening the cam chest. Engine remains in the chassis and no machining is required. Special tools and ECM tuning are required.





Street legal and/or street compliant statements refer to product meeting 50-State emissions and noise standards in the United States.

A. SCREAMIN' EAGLE® HEAVY BREATHER ELITE PERFORMANCE AIR CLEANER KIT

Really open it up. This Heavy Breather Elite Air Cleaner features a forward-facing filter element that flows huge volumes of clean air. The low-profile cast elbow and the oval cross-section element combine to hug the engine to provide increased leg room. The intake tube mounts to a custom back plate that features integral breathers and covers the throttle body and electronics for a finished look. Available in your choice of chrome or gloss black finish, the Heavy Breather Elite kit features a washable and re-chargeable filter and features bright chrome end caps and trim with Screamin' Eagle script. Kit includes filter, intake tube, custom back plate, water-repellent rain sock and all mounting hardware. 50-State U.S. EPA compliant.

₿

Fits '16-'17 FXDLS and Softail®, '11-'17 CVO™ Softail and '14-'16 Touring and Freewheeler® models. Does not fit models equipped with Twin-Cooled™ engine, fairing lower glove boxes or fairing lower speakers. Also fits '16-'17 FXDLS and Softail, '14-'17 CVO Softail and '14-'16 Touring models equipped with Screamin' Eagle® 58mm Throttle Body. All EFI models require ECM calibration for proper installation. '17 models require recalibration with Screamin' Eagle Pro Street Tuner (sold separately).

29400173	Chrome.	\$399.95
29400285	Full Gloss Black.	\$399.95

NOTE: The washable and rechargeable filter uses a special coating to help filter fine particles from the incoming air. With time, the oil in the filter will dissipate and the element will begin to turn gray. The original red color can be restored with an application of K&N® Air Filter Oil.



A. SCREAMIN' EAGLE HEAVY BREATHER ELITE PERFORMANCE AIR CLEANER KIT – CHROME



A. SCREAMIN' EAGLE HEAVY BREATHER ELITE PERFORMANCE AIR CLEANER KIT – FULL GLOSS BLACK





A. SCREAMIN' EAGLE HEAVY BREATHER ELITE PERFORMANCE AIR CLEANER KIT


Street legal and/or street compliant statements refer to product meeting 50-State emissions and noise standards in the United States.



B. SCREAMIN' EAGLE HEAVY BREATHER PERFORMANCE AIR CLEANER KIT – CHROME



B. SCREAMIN' EAGLE HEAVY BREATHER PERFORMANCE AIR CLEANER KIT – GLOSS BLACK



B. SCREAMIN' EAGLE HEAVY BREATHER AIR CLEANER KIT – COMPACT



B. SCREAMIN' EAGLE HEAVY BREATHER PERFORMANCE AIR CLEANER KIT – CHROME



B. SCREAMIN' EAGLE HEAVY BREATHER PERFORMANCE AIR CLEANER KIT – GLOSS BLACK

B. SCREAMIN' EAGLE® HEAVY BREATHER PERFORMANCE AIR CLEANER KIT

This high-flow forward-facing exposed element Air Cleaner Kit is sure to turn heads at the starting line. Featuring a polished elbow and exposed filter, this unique air cleaner system offers improved performance and airflow when compared to the stock or Screamin' Eagle® High-Flow Air Cleaner. The washable and rechargeable filter features a bright chrome end cap with a laser-engraved Screamin' Eagle logo. Intake tube and back plate are made from die-cast lightweight aluminum and are polished and chrome-plated or painted black for a brilliant finish. The back plate features integral breathers and sealed breather bolt plug. Kit includes a water-repellent rain sock and all mounting hardware. 50-State U.S. EPA compliant.

Fits '16-'17 Softail®, '11-'17 CVO™ Softail, '08-'16 Touring and '15-'16 Freewheeler® models. Also fits '16-'17 FXDLS and Softail, '14-'17 CVO Softail and '14-'16 Touring models equipped with Screamin' Eagle 58mm Throttle Body. Does not fit models equipped with fairing lower glove boxes or fairing lower speakers. Does not fit Twin-Cooled™ models. All models require ECM calibration for proper installation. '17 models require recalibration with Screamin' Eagle Pro Street Tuner (sold separately).

NOTE: Also fits with 58mm Throttle Body P/N 27713-08 and 27639-07B For race application only. Installation with Throttle Body 27639-07B requires purchase of (2) Screw P/N 29465-08.

 29253-08C
 Chrome.
 \$329.95

 29006-09C
 Gloss Black.
 \$329.95

Fits '08-'16 Touring and '15-'16 Freewheeler models equipped with Fairing Lower Glove Boxes (except Twin-Cooled models or models equipped with fairing lower speakers). Also fits '16-'17 FXDLS and Softail, '14-'17 CVO Softail and '14-'16 Touring models equipped with Screamin' Eagle 58mm Throttle Body. All models require ECM calibration for proper installation. '17 models require recalibration with Screamin' Eagle Pro Street Tuner (sold separately).

NOTE: Also fits with 58mm Throttle Body P/N 27713-08 and 27639-07B For race application only. Installation with Throttle Body 27639-07B requires purchase of (2) Screw P/N 29465-08.

28716-10A Compact Design – Chrome. **\$329.95**

Fits '08-'17 Dyna® (except '16-'17 FXDLS) and '08-'15 Softail models (except '14-'15 FLSTNSE, '11-'12 FLSTSE and '13-'14 FXSBSE). All models require ECM calibration for proper installation. '17 models require recalibration with Screamin' Eagle Pro Street Tuner (sold separately).

NOTE: Also fits '99-'07 Dyna, '00-'07 Softail and '99-'07 Touring models (except '99-'01 EFI Touring) and models equipped with 50mm Throttle Body P/N 27623-05 **For race application only.**

 29299-08A
 Chrome.
 \$329.95

 29098-09A
 Gloss Black.
 \$329.95

Fits '16-'17 Softail and '08-'17 Touring models equipped with 64mm EFI Throttle Body P/N 27300033. Does not fit models equipped with fairing lower glove boxes, fairing lower speakers or Twin-Cooled models. **For race application only.**

29000065A Chrome. \$349.95

Fits '06-'17 Dyna, '06-'15 Softail models (except '11-later CVO Softail) and '06-'07 Touring models equipped with 62mm EFI Throttle Body P/N 27300019A. Does not fit models equipped with fairing lower gloves boxes or fairing lower speakers.

29400105A Chrome.

\$349.95

Street legal and/or street compliant statements refer to product meeting 50-State emissions and noise standards in the United States.

The street legal and/or street compliant statements may not apply to markets outside of the United States.

Notice: The prices appearing in this catalog are the manufacturer's suggested retail prices. Actual retail prices may vary.

40 TWIN CAM

Stage I Upgrade - Intake

A. SCREAMIN' EAGLE® HEAVY BREATHER FILTER COVER – TEARDROP

Dress up the Heavy Breather Air Cleaner with this radical cover. Manufactured from forged aluminum and precision CNC-machined and polished, these easy-to-install two-piece covers add a rich custom look. Cover is available in mirror-chrome or cut back gloss black finish to match your customizing direction. Kit includes water-repellent rain sock.

Fits models equipped with Screamin' Eagle® Heavy Breather Air Cleaner Kits (except Compact Heavy Breather P/N 28716-10A, Heavy Breather Elite P/N 29400173, 29400172 or 29400285, and Milwaukee-Eight® Heavy Breather P/N 29400263 or 29400264).

29400061A	Cut Back Gloss Black – Side Logo.	\$174.95
28739-10A	Cut Back Gloss Black – End Logo.	\$169.95
28740-10A	Chrome – End Logo.	\$174.95

B. SCREAMIN' EAGLE HEAVY BREATHER DECORATIVE ENDCAP – WILLIE G SKULL

Add a sinister touch to your Heavy Breather Air Cleaner. Chrome-plated self-adhesive cover features a forward-facing Willie G Skull medallion.

28720-10 \$34.95

Fits models equipped with Screamin' Eagle Heavy Breather Air Cleaner Kits (except Compact Heavy Breather P/N 28716-10A, Heavy Breather Elite P/N 29400173, 29400172 or 29400285, and Milwaukee-Eight Heavy Breather P/N 29400263 or 29400264).

C. SCREAMIN' EAGLE HEAVY BREATHER DECORATIVE MEDALLION

Add the finishing touch to your Heavy Breather Air Cleaner by installing this medallion. Featuring a bright chrome-plated die-cast base and contrasting black inlay with diamond cut Screamin' Eagle script. Easy-to-install.

29017-09 \$21.95

Fits models equipped with Screamin' Eagle Heavy Breather Air Cleaner Kits (except Compact Heavy Breather P/N 28716-10A, Heavy Breather Elite P/N 29400173, 29400172 or 29400285, and Milwaukee-Eight Heavy Breather P/N 29400263 or 29400264).

D. THROTTLE BODY COVER

This cover dresses the area between the Twin Cam cylinders for a custom look. The formed cover hugs the contour and conceals the electronic control module throttle body for a clean appearance. Available in your choice of mirror chrome or gloss black finish. Easy-to-install kit includes gaskets.

Fits '14-'15 FLSTNSE, '11-'12 FLSTSE, '13-'14 FXSBSE, and '16-'17 FXDLS and Softail®, '08-'16 Touring and Trike models equipped with Screamin' Eagle Heavy Breather or Burst Air Cleaner Kit.

61300109	Chrome.	\$59.95
61300110	Gloss Black	\$59.95



A. SCREAMIN' EAGLE HEAVY BREATHER FILTER COVER -TEARDROP, CUT BACK GLOSS BLACK - SIDE LOGO



A. SCREAMIN' EAGLE HEAVY BREATHER FILTER COVER – TEARDROP, CHROME



A. SCREAMIN' EAGLE HEAVY BREATHER FILTER COVER – TEARDROP, CUT BACK GLOSS BLACK



B. SCREAMIN' EAGLE HEAVY BREATHER DECORATIVE ENDCAP – WILLIE G SKULL



C. SCREAMIN' EAGLE HEAVY BREATHER DECORATIVE MEDALLION





D. THROTTLE BODY COVERS

Street legal and/or street compliant statements refer to product meeting 50-State emissions and noise standards in the United States.

Stage I Upgrade – Intake

E. SCREAMIN' EAGLE® VENTILATOR ELITE AIR CLEANER KIT

This low-profile oval air cleaner features a 360° exposed filter element and a cast back plate designed to provide maximum air flow to the throttle body. This easy-to-install air cleaner produces significant performance gains, while the sleek center bar design cover with carbon fiber inserts add a luxurious touch. This complete kit includes low-profile air cleaner cover, high-flow filter element, back plate, diamond-cut Screamin' Eagle® medallion, protective rain sock and all required installation hardware. Street compliant when used with stock mufflers. 50-State U.S. EPA compliant.

Fits '16-'17 FXDLS and Softail® and '09-'16 Touring and Trike models. Also fits '11-'17 CVO™ Softail models. All models require ECM calibration for proper installation. '17 models require recalibration with Screamin' Eagle Pro Street Tuner (sold separately).

29400217	Chrome.	\$299.95
29400218	Gloss Black.	\$299.95

Fits '16-'17 FXDLS and Softail, '14-'17 CVO Softail and '14-'16 Touring and Trike models equipped with Screamin' Eagle® 58mm Throttle Body. All models require ECM calibration for proper installation. '17 models require recalibration with Screamin' Eagle Pro Street Tuner (sold separately).

29400219	Chrome.	\$299.95
29400230	Gloss Black.	\$299.95

Also available:

SCREAMIN' EAGLE VENTILATOR ELITE AIR CLEANER COVER

Add a luxurious finishing touch to your Ventilator Air Cleaner. Designed as a direct replacement for the Screamin' Eagle and CVO Ventilator Air Cleaners, this easy-to-install cover features a sleek center bar design surrounded with carbon fiber inserts. Kit includes low-profile cover, diamond-cut Screamin' Eagle medallion and chrome mounting hardware.

Fits '10-'17 Dyna®, '09-'16 Softail, '09-'16 Touring and Trike models equipped with Ventilator Air Cleaner Kits. Also fits Dyna H0103 and CVO models with Original Equipment Ventilator Air Cleaner.

61300516	Chrome.	\$109.95
61300517	Gloss Black.	\$109.95

F. SCREAMIN' EAGLE VENTILATOR PERFORMANCE AIR CLEANER KIT

Stylish low-profile exposed element air cleaner kit provides increased airflow to boost the power of your fuel-injected engine. The track-inspired exposed element adds a purposeful look to the bike and the included waterproof rain sock protects the filter during inclement weather. This easy-to-install kit includes low-profile air cleaner cover, high-flow filter element, back plate, Screamin' Eagle badge, protective rain sock and all required installation hardware. 50-State U.S. EPA compliant.

Fits '10-'17 Dyna (except '16-'17 FXDLS), and '10-'15 Softail models (except '14-'15 FLSTNSE, '11-'12 FLSTSE and '13-'14 FXSBSE). All models require ECM calibration for proper installation. '17 models require recalibration with Screamin' Eagle Pro Street Tuner (sold separately).

28721-10 Chron	
28722-10 Gloss	s Black. \$249.9 !



E. SCREAMIN' EAGLE VENTILATOR ELITE AIR CLEANER KIT – CHROME



E. SCREAMIN' EAGLE VENTILATOR ELITE AIR CLEANER KIT – GLOSS BLACK



E. SCREAMIN' EAGLE VENTILATOR ELITE AIR CLEANER KIT



F. SCREAMIN' EAGLE VENTILATOR PERFORMANCE AIR CLEANER KIT – CHROME



F. SCREAMIN' EAGLE VENTILATOR PERFORMANCE AIR CLEANER KIT – GLOSS BLACK

Street legal and/or street compliant statements refer to product meeting 50-State emissions and noise standards in the United States.

Stage I Upgrade - Intake

A. SCREAMIN' EAGLE® EXTREME BILLET VENTILATOR AIR CLEANER KIT

*** The proven, track-inspired exposed element Ventilator Air Cleaner with a unique look. This low-profile oval air cleaner

features a 360° exposed filter element for maximum air flow and a stylish machined billet aluminum cover for style. Available in your choice of chrome or cut back gloss black finish, the two-piece billet cover surrounds the filter and features a full color Screamin' Eagle® medallion. The cast back plate ensures smooth air flow to the throttle body and the included rain sock protects the filter and engine from drawing in moisture during inclement weather. This easy-to-install kit includes billet air cleaner cover, high-flow filter element, back plate, protective rain sock and all required installation hardware. 50-State U.S. EPA compliant.

Fits '16-'17 FXDLS and Softail® and '09-'16 Touring and Trike models. Also fits '11-'17 CVOTM Softail models. All models require ECM calibration for proper installation. '17 models require recalibration with Screamin' Eagle Pro Street Tuner (sold separately).

29400163	Chrome.	\$449.95
29400164	Cut Back Gloss Black.	\$449.95

Fits '16-'17 FXDLS and Softail, '14-'17 CVO Softail and '14-'16 Touring and Trike models equipped with Screamin' Eagle 58mm Throttle Body. All models require ECM calibration for proper installation. '17 models require recalibration with Screamin' Eagle Pro Street Tuner (sold separately).

29400223	Chrome.	\$449.95
29400224	Cut Back Gloss Black.	\$449.95

Fits '10-'17 Dyna® (except '16-'17 FXDLS), and '10-'15 Softail models (except '14-'15 FLSTNSE, '11-'12 FLSTSE and '13-'14 FXSBSE). All models require ECM calibration for proper installation. '17 models require recalibration with Screamin' Eagle Pro Street Tuner (sold separately).

29400167	Chrome.	\$449.95
29400168	Cut Back Gloss Black.	\$449.95

Fits '11-'13 CVO Softail and '08-'13 Touring models equipped with Screamin' Eagle Pro High Flow 58mm Throttle Body P/N 27713-08. For race application only.

Cut Back Gloss Black. 29400166

NOTE: The washable and rechargeable filter uses a special coating to help filter fine particles from the incoming air. With time, the oil in the filter will dissipate and the element will begin to turn gray. The original red color can be restored with an application of K&N® Air Filter Oil.



A. SCREAMIN' EAGLE EXTREME BILLET VENTILATOR AIR CLEANER KIT -CHROME



A. SCREAMIN' EAGLE EXTREME BILLET VENTILATOR AIR CLEANER KIT -**CUT BACK GLOSS BLACK**



A. SCREAMIN' EAGLE EXTREME BILLET VENTILATOR AIR CLEANER KIT - CHROME



A. EXTREME BILLET VENTILATOR AIR CLEANER KIT (SHOWN WITH RAIN SOCK)

Street legal and/or street compliant statements refer to product meeting 50-State emissions and noise standards in the United States

The street legal and/or street compliant statements may not apply to markets outside of the United States.

Notice: The prices appearing in this catalog are the manufacturer's suggested retail prices. Actual retail prices may vary.

CAM

Stage I Upgrade - Intake

B. SCREAMIN' EAGLE® EXTREME BILLET

.....



The bold styling of this intake system looks just as impressive as the long patch of burnout rubber you just laid down. The forged billet aluminum cover tops off a cast back plate with integral breather for a smooth transition to the throttle body. The race-inspired air cleaner is engineered to flow high volumes of air and the washable pleated element provides the ideal combination of efficiency and engine protection. Available in your choice of style and finish, this easy-to-install kit includes all mounting hardware and rain sock. 50-State U.S. EPA compliant.

Fits '16-'17 FXDLS and Softail® and '08-'16 Touring and Trike models with Original Equipment 50mm Throttle Body. All models require ECM calibration for proper installation. '17 models require recalibration with Screamin' Eagle® Pro Street Tuner (sold separately).

29400064	Agitator – Chrome.	\$349.95
29400063	Agitator – Cut Back Gloss Black.	\$349.95
29400104	Chisel – Chrome.	\$349.95
29400103	Chisel – Cut Back Gloss Black.	\$349.95

Fits '16-'17 FXDLS and Softail, '14-'17 CVO™ Softail and '14-'16 Touring and Trike models equipped with Screamin' Eagle 58mm Throttle Body. All models require ECM calibration for proper installation. '17 models require recalibration with Screamin' Eagle Pro Street Tuner (sold separately).


29400221	Chisel – Chrome.	\$369.95
29400220	Chisel - Cut Back Gloss Black.	\$369.95

Fits '08-'17 Dyna® (except '16-'17 FXDLS), and '08-'15 Softail models (except '14-'15 FLSTNSE, '11-'12 FLSTSE and '13-'14 FXSBSE). All models require ECM calibration for proper installation. '17 models require recalibration with Screamin' Eagle Pro Street Tuner (sold separately).

29400116	Chisel – Cut Back Gloss Black.	\$349.95
29400117	Chisel – Chrome.	\$349.95

Fits '08-'13 Touring models equipped with Screamin' Eagle Pro 58mm Throttle Body P/N 27713-08. For race application only. 29400124 Chisel - Chrome.

NOTE: The washable and rechargeable filter uses a special coating to help filter fine particles from the incoming air. With time, the oil in the filter will dissipate and the element will begin to turn gray. The original red color can be restored with an application of K&N $^{\circ}$ Air Filter Oil.



B. EXTREME BILLET AIR CLEANER KIT -AGITATOR, CHROME



B. EXTREME BILLET AIR CLEANER KIT -

B. EXTREME BILLET AIR CLEANER KIT -CHISEL, CUT BACK GLOSS BLACK



B. EXTREME BILLET AIR CLEANER KIT



B. EXTREME BILLET AIR CLEANER KIT (SHOWN WITH RAIN SOCK)

Street legal and/or street compliant statements refer to product meeting 50-State emissions and noise standards in the United States.

Stage I Upgrade - Intake

A. SCREAMIN' EAGLE® HIGH-FLOW AIR CLEANER – TWIN CAM

The High-Flow Air Cleaner Kit provides increased airflow to boost the power of your fuel-injected model. Kit features a one-piece cast back plate with integral breather and mounting brackets for simplified installation and a synthetic washable air cleaner element that does not require oiling. Available with a brilliant chrome or black back plate, this round air cleaner element can be dressed with most Original Equipment or accessory air cleaner covers. Or choose to flaunt your performance gains with the open element look, and finish it off with a Rain Sock Kit P/N 28728-10 and custom Air Cleaner Trim from one of the Harley-Davidson® decorative collections. This kit includes air cleaner, back plate, breather and all required hardware. 50-State U.S. EPA compliant.

₿

Fits '16-later Softail® and '14-'16 Touring and Trike models (except CVO™ Touring) with Original Equipment 50mm Throttle Body. All models require ECM calibration for proper installation. '17 models require recalibration with Screamin' Eagle® Pro Street Tuner (sold separately).

29400234	Chrome.	\$169.95
29400233	Texture Black.	\$159.95

Fits '08-'15 Softail models (except CVO Softail). Also fits '08-'17 Dyna® models equipped with accessory Air Cleaner Cover. Also fits '04-'07 EFI Dyna, '01-'07 EFI Softail, and '02-'07 EFI Touring. FXS, FLS, FLSTSB and '13-'17 FXDB models require separate purchase of Gasket P/N 29591-99 and Screw P/N 29703-00. All models require ECM calibration for proper installation. '17 models require recalibration with Screamin' Eagle Pro Street Tuner (sold separately).

29400240	Chrome.	\$169.95
29400239	Texture Black.	\$159.95

Fits '08-'15 Dyna models with Original Equipment Teardrop Air Cleaner Cover. All models require ECM calibration for proper installation

29400236	Chrome.	\$169.95
29400235	Texture Black.	\$159.95

Fits '08-'13 Touring and Trike models (except CVO Touring) with Original Equipment 50mm throttle body. All models require ECM calibration for proper installation.

29400238	Chrome.	\$169.95
29400237	Texture Black.	\$159.95

Fits '16-'17 FXDLS and Softail, '14-'17 CVO Softail, and '14-'16 Touring and Trike models equipped with Screamin' Eagle 58mm EFI Throttle Body. Requires separate purchase of an Accessory Air Cleaner Cover. All models require ECM calibration for proper installation. '17 models require recalibration with Screamin' Eagle Pro Street Tuner (sold separately).

29400222 Raw Aluminium. **\$159.95**

Fits '99-'01 fuel-injected Touring models. All models require ECM calibration for proper installation.


29489-99C Raw Aluminum. **\$174.95**



A. HIGH-FLOW AIR CLEANER KIT – CHROME (29400234 SHOWN)



A. HIGH-FLOW AIR CLEANER KIT – BLACK (29400233 SHOWN)



A. HIGH-FLOW AIR CLEANER KIT – BLACK (29400239 SHOWN)



A. HIGH-FLOW AIR CLEANER KIT – CHROME (29400240 SHOWN)



A. HIGH-FLOW AIR CLEANER KIT – BLACK (29400235 SHOWN)



A. HIGH-FLOW AIR CLEANER KIT – CHROME (29400236 SHOWN)

Street legal and/or street compliant statements refer to product meeting 50-State emissions and noise standards in the United States.

The street legal and/or street compliant statements may not apply to markets outside of the United States.

Notice: The prices appearing in this catalog are the manufacturer's suggested retail prices. Actual retail prices may vary.





B. SCREAMIN' EAGLE PERFORMANCE AIR CLEANER KIT - BURST COLLECTION



C. SCREAMIN' EAGLE AIR CLEANER TRIM (61300299 SHOWN)



C. SCREAMIN' EAGLE AIR CLEANER TRIM (29503-07 SHOWN)





D. SCREAMIN' EAGLE AIR CLEANER RAIN SOCK (SHOWN WITH #1 SKULL AIR CLEANER TRIM)



E. SCREAMIN' EAGLE AIR CLEANER BACK PLATE KITS

B. SCREAMIN' EAGLE® PERFORMANCE AIR CLEANER KIT – BURST COLLECTION

Ħ

Performance and style combined. Designed to complement the Burst Collection, this radical low profile air cleaner features a tuxedo black surround that has been expertly machined to expose the satin aluminum finish below. The billet cover conceals a one-piece cast back plate with integral breather and mounting bracket that promotes smooth air flow into the throttle body. The exposed reverse cone cotton element provides high-volumes of air and the element is washable for maximum efficiency and protection. The complete kit includes Burst Collection trim, backing plate, air cleaner element and all required installation hardware. 50-State U.S. EPA compliant.

29000066 \$374.95

Fits '16-'17 Softail® and '08-'16 Touring and Trike models with Original Equipment 50mm throttle body. Also fits '16-'17 FXDLS and Softail, '14-'17 CVO™ Softail and '14-'16 Touring models equipped with Screamin' Eagle® 58mm Throttle Body. All models require ECM calibration for proper installation. '17 models require recalibration with Screamin' Eagle® Pro Street Tuner (sold separately).

29400178

\$374.95

Fits '08-'17 Dyna® (except FXDLS), and '08-'15 Softail models (except '14-'15 FLSTNSE, '11-'12 FLSTSE and '13-'14 FXSBSE). All models require ECM calibration for proper installation. '17 models require recalibration with Screamin' Eagle Pro Street Tuner (sold separately).

C. SCREAMIN' EAGLE AIR CLEANER TRIM

Dress your air cleaner in the traditional H-D orange and black. Easy-to-install trim features Screamin' Eagle script set against a gloss black background.

61300299 \$19.95

Fits '16-'17 Softail (except FLSTFBS and FXSE) and '14-'16 Touring and Trike models with Original Equipment air cleaner cover. Does not fit CVO models.

29503-07

29510-05

\$14.95

Fits '07 Dyna, '07-'15 Softail (except FLSTSB and FXS), '07-'13 Touring and Trike models with Original Equipment air cleaner cover.

D. SCREAMIN' EAGLE AIR CLEANER RAIN SOCK

Add the open-element look to your Screamin' Eagle High-Flow style Air Cleaner. This easy-to-install kit allows you to replace the traditional Original Equipment air cleaner cover with custom inserts from one of the H-D® Decorative Collections. Kit includes a breathable mesh cover with classic Bar & Shield logo that stretches over the filter to maximize airflow while protecting the exposed element from the rain. Fits traditional cone-shaped air cleaner elements featured in many Screamin' Eagle Twin Cam Stage Kits.

28728-10 \$25.95

Fits Screamin' Eagle Round High-Flow Air Cleaner Kits.

E. SCREAMIN' EAGLE AIR CLEANER BACK PLATE KITS

Chrome

Ħ

\$59.95

Finished in brilliant chrome or wrinkle black, these replacement back plates complement the finish of your engine. Cast back plate design features integral breather and mounting brackets for simplified installation.

Fits models equipped with Screamin' Eagle High-Flow Air Cleaner Kits. Installation may require separate purchase of (2) O-Ring P/N 11292, (2) Breather Tube P/N 29557-05 and (2) Breather Screw P/N 29465-99. See your Dealer for details.

Fits '99-'07 Dyna, '99-'15 Softail (except '11-later CVO) and '02-'07 Touring models.

29586-06	Wrinkle Black.	\$49.95
Fits '08-'13 T	ouring and Trike models.	
29624-08	Chrome.	\$59.95
29319-08	Wrinkle Black.	\$49.95

Fits '08-'15 Dyna models with Original Equipment Teardrop Air Cleaner Cover.

29170-08	Chrome.	\$59.95
29119-08	Wrinkle Black.	\$49.95

Street legal and/or street compliant statements refer to product meeting 50-State emissions and noise standards in the United States.

Stage I Upgrade - Dyna® Exhaust

A. SCREAMIN' EAGLE® STREET PERFORMANCE SLIP-ON MUFFLERS – DYNA® SHORTY DUAL

Factory engineers tuned these pipes to satisfy the most discriminating Harley enthusiast. Mufflers feature high-flowing internals to maximize performance and a rich, deep exhaust note that lets everyone know you're around. With the aggressive sound quality and performance comparable to Screamin' Eagle® II race-use mufflers, it's hard to believe they are street compliant. Available in your choice of rich chrome or heat-resistant jet black ceramic finish. Jet black mufflers include matching muffler shield with a deep embossed Screamin' Eagle logo along the flank. Chrome mufflers allow for the reuse of stock muffler shields or the separate purchase of Chrome "Screamin' Eagle" Script Muffler Shields. 50-State U.S. EPA compliant.

Fits '07-'17 FXDB, '07-'10 FXD, '07-'14 FXDC, '07-'13 FXDL and '07-'08 FXDWG models with Shorty Dual exhaust. Installation requires separate purchase of Muffler Clamps P/N 65296-95A (Qty 2). All models require ECM calibration for proper installation. '17 models require recalibration with Screamin' Eagle Pro Street Tuner (sold separately).

80678-08	Chrome.	\$449.95
80794-10A	Jet Black w/Muffler Shields.	\$499.95

₿

B. SCREAMIN' EAGLE STREET PERFORMANCE MUFFLERS – DYNA STAGGERED DUAL

Make your statement before they see you coming. The throaty Screamin' Eagle Street Performance sound sets the tone and the bold styling drives the note home. One-of-a-kind ballistic inlet shape flows back past the embossed Screamin' Eagle logo to the unique "Blunt Revolver" end treatment. Available in your choice of brilliant chrome or tough jet black ceramic finish, the mufflers feature complementing end caps with cutout chambers that expose the finish below for a bold contrast. Complete the look with Jet Black Exhaust Shields (sold separately). 50-State U.S. EPA compliant.

Fits '08-'17 FXDF and '10-'17 FXDWG models. Installation requires separate purchase of Muffler Clamps P/N 65296-95A (Qty 2). All models require ECM calibration for proper installation. '17 models require recalibration with Screamin' Eagle Pro Street Tuner (sold separately).

80674-08A	Chrome w/Black End Caps.	\$374.95
80601-09A	Jet Black w/Chrome End Caps.	\$399.95



A. SCREAMIN' EAGLE STREET PERFORMANCE SLIP-ON SHORTY DUAL MUFFLERS - CHROME



A. SCREAMIN' EAGLE STREET PERFORMANCE SLIP-ON SHORTY DUAL MUFFLERS – JET BLACK WITH MUFFLER SHIELDS (SHOWN WITH JET BLACK EXHAUST SHIELD KIT)



B. SCREAMIN' EAGLE STREET PERFORMANCE STAGGERED DUAL MUFFLERS – CHROME WITH BLACK END CAPS



B. SCREAMIN' EAGLE STREET PERFORMANCE STAGGERED DUAL MUFFLERS – JET BLACK WITH CHROME END CAPS (SHOWN WITH JET BLACK EXHAUST SHIELD KIT)

Street legal and/or street compliant statements refer to product meeting 50-State emissions and noise standards in the United States.

NIW L



C. SCREAMIN' EAGLE NIGHTSTICK 2-INTO-1 SLIP-ON MUFFLERS - FLD MODELS



C. SCREAMIN' EAGLE NIGHTSTICK 2-INTO-1 SLIP-ON MUFFLERS - FXDL MODELS (SHOWN WITH JET BLACK EXHAUST SHIELD KIT)



D. JET BLACK EXHAUST SHIELD KIT - DYNA SHORTY DUAL



E. JET BLACK EXHAUST SHIELD KIT - DYNA STAGGERED DUAL



F. JET BLACK EXHAUST SHIELD KIT

TWIN CAM 47

Stage I Upgrade – Dyna® Exhaust

C. SCREAMIN' EAGLE® NIGHTSTICK 2-INTO-1 SLIP-ON MUFFLERS - DYNA®

Tuned by the factory for the ultimate combination of improved performance, rich tone and legal sound levels, these 50-State street compliant slip-on mufflers are the perfect match for your Dyna® Switchback™ or Low Rider® model. The high-flow design of the external diffusion discs produces plenty of lowend "guts" to get your bike away from the light and a fat torque curve that gets you quickly around slow-moving traffic. The flared opening, multiple stainless steel diffusion discs and domed end cap deliver an aggressive raspy sound. Available in mirror chrome and jet black finish, these long and lean pipes feature an embossed Screamin' Eagle® logo. Easy-to-install. 50-State U.S. EPA compliant.

Fits '12-'16 FLD models. All models require ECM calibration for proper installation.

80872-12	Chrome.	\$274.95
64900137	Jet Black.	\$329.95

Fits '14-'17 FXDL models. Does not fit FXDLS. All models require ECM calibration for proper installation. '17 models require recalibration with Screamin' Eagle Pro Street Tuner (sold separately)

64900243	Chrome.	\$299.95
64900242	Jet Black.	\$329.95

D. JET BLACK EXHAUST SHIELD KIT -DYNA SHORTY DUAL

Extend the custom look along the bike's entire profile. These formed steel exhaust shields are available in a unique jet black ceramic finish that complements jet black Screamin' Eagle Street Performance Slip-On Mufflers. This exhaust shield kit has survived stringent Harley-Davidson testing for durability and corrosion resistance. Manufactured to Original Equipment standards for exact fit, the easy-to-install kit includes front and rear head pipe shields.

\$159.95

Fits '06-'10 FXD, '06-'17 FXDB, '06-'14 FXDC, '06-'13 FXDL and '06-'08 FXDWG models with shorty dual exhaust.

E. JET BLACK EXHAUST SHIELD KIT -DYNA STAGGERED DUAL

Add a custom touch to your ride. These formed steel exhaust shields are available in a tough jet black ceramic that looks just right when paired with jet black Screamin' Eagle Street Performance Slip-On Mufflers. The jet-black coating adds a sinister look to your bike's profile. The slotted "tommy gun" cutouts expose the head pipe for a raw, rebellious attitude. Manufactured to Original Equipment standards for exact fit, this easy-to-install kit includes front and rear head pipe shields.

65247-09 Fits '08-'17 FXDF and '10-'17 FXDWG models with forward

\$229.95

controls.

F. JET BLACK EXHAUST SHIELD KIT - DYNA 2-INTO-1

Extend the blacked-out look along the bike's entire profile. These formed steel exhaust shields feature a unique jet black ceramic coating that complements the jet black Screamin' Eagle Street Performance Slip-On Mufflers. The jet black coating maintains its uniform black finish and has survived stringent Harley-Davidson testing for durability and corrosion resistance. Manufactured to Original Equipment standards for exacting fit, the easy-to-install kit includes front and rear head pipe shields.

65400088 Fits '12-'16 FLD models. \$199.95

65400172

\$199.95

Fits '14-'17 FXDL models equipped with Nightstick Muffler P/N 64900242 or 64900243.

Street legal and/or street compliant statements refer to product meeting 50-State emissions and noise standards in the United States.

Stage I Upgrade - Softail® Exhaust

A. SCREAMIN' EAGLE® STREET CANNON SLIP-ON MUFFLERS – SOFTAIL® SHOTGUN

These 3.25" street compliant high-flow mufflers have been specifically tuned to deliver an aggressive exhaust note and improved performance while preserving the peace with your neighbors. Available in your choice of rich chrome or heat resistant jet black ceramic finish. The Jet Black mufflers include Screamin' Eagle® muffler shields. Complete the look with your choice of 3.25" end caps (sold separately). 50-State U.S. EPA compliant.

8

₿

Fits '07-'17 FLS, FLSTN and FLSTSB models equipped with Shotgun exhaust. Does not fit FLSS. Installation requires separate purchase of 3.25" End Caps and Muffler Clamps P/N 65296-95A (Qty 2). All models require ECM calibration for proper installation. '17 models require recalibration with Screamin' Eagle Pro Street Tuner (sold separately).

64900335	Chrome.	\$449.95
64900334	Jet Black w/Muffler Shields.	\$499.95

Fits '07-'17 FLSTF, FLSTFB and FXS models equipped with Shotgun exhaust. Installation requires separate purchase of 3.25" End Caps and Muffler Clamps P/N 65296-95A (Qty 2). All models require ECM calibration for proper installation. '17 models require recalibration with Screamin' Eagle Pro Street Tuner (sold separately).

64900340	Chrome.	\$449.95
64900341	Jet Black w/Muffler Shields.	\$499.95

B. SCREAMIN' EAGLE STREET CANNON SLIP-ON MUFFLERS – SOFTAIL SHORTY DUAL

These 3.25" street compliant high-flow mufflers have been specifically tuned to deliver an aggressive exhaust note and improved performance while preserving the peace with your neighbors. Available in your choice of rich chrome or heat resistant jet black ceramic finish. The Jet Black mufflers include Screamin' Eagle muffler shields. Complete the look with your choice of 3.25" end caps (sold separately). 50-State U.S. EPA compliant.

Fits '07-'17 FLSTC and FXSB models equipped with Staggered Shorty Dual exhaust. Installation requires separate purchase of 3.25" End Caps and Muffler Clamps P/N 65296-95A (Qty 2). All models require ECM calibration for proper installation. '17 models require recalibration with Screamin' Eagle Pro Street Tuner (sold separately).

64900342	Chrome.	\$449.95
64900343	Jet Black w/Muffler Shields.	\$499.95



A. SCREAMIN' EAGLE STREET CANNON SLIP-ON MUFFLERS – SOFTAIL SHOTGUN, CHROME (SHOWN WITH CHROME SLASH END CAPS)



A. SCREAMIN' EAGLE STREET CANNON SLIP-ON MUFFLERS – SOFTAIL SHOTGUN, JET BLACK (SHOWN WITH JET BLACK SLASH END CAPS AND EXHAUST SHIELDS)



B. SCREAMIN' EAGLE STREET CANNON SLIP-ON MUFFLERS – SOFTAIL SHORTY DUAL, CHROME (SHOWN WITH BILLET CHROME END CAPS)



B. SCREAMIN' EAGLE STREET CANNON SLIP-ON MUFFLERS – SOFTAIL SHORTY DUAL, JET BLACK (SHOWN WITH SATIN BLACK END CAPS AND JET BLACK EXHAUST SHIELDS)

NOTE: There is no warranty on exhaust pipes and mufflers with regard to any discoloration. Blueing is caused by tuning characteristics, cam timing, carburetor jetting, over-heating, etc. and is not caused by defective manufacturing.


Street legal and/or street compliant statements refer to product meeting 50-State emissions and noise standards in the United States.

The street legal and/or street compliant statements may not apply to markets outside of the United States.

Notice: The prices appearing in this catalog are the manufacturer's suggested retail prices. Actual retail prices may vary.



C. MUFFLER END CAPS - 3.25"



D. JET BLACK EXHAUST SHIELD KIT - SOFTAIL

TWIN CAM 49

Stage I Upgrade – Softail® Exhaust

C. MUFFLER END CAPS - 3.25"

These easy-to-install caps allow you to finish your 3.25" Screamin' Eagle® mufflers your way. Sold in pairs. Installation hardware included.

Fits '14-later XL and '07-'17 Softail® models equipped with Screamin' Eagle 3.25" Street Cannon Mufflers.

65100049	Billet Chrome Slash Cut.	\$119.95
65100048A	Satin Black Anodized.	\$119.95
65100044	Chrome – Slash Up/Down/Out.	\$99.95
65100063	Jet Black - Slash Up/Down/Out.	\$109.95

D. JET BLACK EXHAUST SHIELD KIT - SOFTAIL®

Extend the blacked-out look along the bike's entire profile. These formed steel exhaust shields feature a unique jet black ceramic coating that complements the jet black Screamin' Eagle Street Performance Slip-On Mufflers. The jet black coating maintains its uniform black finish and has survived stringent Harley-Davidson testing for durability and corrosion resistance. Manufactured to Original Equipment standards for exacting fit, the easy-to-install kit includes front and rear head pipe shields.

1. 80817-10A

\$199.95

Fits '07-'17 FLSTF, FLSTFB and FLSTFBS, '11-'13 FXS and '07 FXSTD models equipped with shotgun exhaust.

2. 80829-10A

\$199.95

Fits '07-'17 FLS, FLSS, FLSTN and FLSTSB models.

3. 80818-10

\$159.95

Fits '08-'11 FXCW and FXCWC, '13-'17 FXSB, '16-'17 FXSE and '13-'14 FXSBSE models equipped with shorty dual exhaust.

NOTE: There is no warranty on exhaust pipes and mufflers with regard to any discoloration. Blueing is caused by tuning characteristics, cam timing, carburetor jetting, over-heating, etc. and is not caused by defective manufacturing.

Street legal and/or street compliant statements refer to product meeting 50-State emissions and noise standards in the United States.

The street legal and/or street compliant statements may not apply to markets outside of the United States.

Notice: The prices appearing in this catalog are the manufacturer's suggested retail prices. Actual retail prices may vary.

50 TWIN CAM

Stage I Upgrade - Touring & Trike Exhaust

₽

A. SCREAMIN' EAGLE® STREET CANNON PERFORMANCE SLIP-ON MUFFLERS – 4.0"

Cue the orchestra. We tuned these mufflers to provide an exhaust note with some extra deep bass. You get the rumble you want and enhance that famous Harley® sound, while preserving the peace with your neighbors. The tuned baffles work with the large internal volume to strike the perfect balance required to deliver performance that you can feel in your gut. The large 4.0" diameter Street Cannons provide free flow of exhaust gases with just the right amount of back pressure for a smooth-running ride. The die-cast Screamin' Eagle® medallion adds a rich touch to your bike's profile and a large selection of end cap designs are available (sold separately) to provide the perfect finishing touch. 50-State U.S. EPA compliant.

Fits '09-'16 Touring and '09-later Trike models (except CVO™ models and '10 FLHX and FLTRX models). Installation requires separate purchase of 4" end caps and Muffler Clamps P/N 65296-95A (Qty 2). All models require ECM calibration for proper installation. '17-later models require recalibration with Screamin' Eagle Pro Street Tuner (sold separately).

64900186B	Chrome.	\$399.95
64900187B	Jet Black.	\$449.95



A. SCREAMIN' EAGLE STREET CANNON PERFORMANCE MUFFLERS – CHROME (SHOWN WITH BILLET TAPERED SLASH END CAPS)



Street legal and/or street compliant statements refer to product meeting 50-State emissions and noise standards in the United States.

Stage I Upgrade - Touring & Trike Exhaust

B. SCREAMIN' EAGLE® HIGH-FLOW EXHAUST SYSTEM WITH STREET CANNON MUFFLERS


The Screamin' Eagle® High-Flow Exhaust system provides bolt-on performance by reducing the catalyst restrictions and improving exhaust flow. This exhaust system is optimized for use on engines producing 80+ horsepower and works great with Screamin' Eagle Stage Kits. The kit replaces the stock head pipe and mufflers with large diameter, free-flowing head pipes and matching mufflers. The muffler inlet diameter has been increased to 2.25" to enhance exhaust gas scavenging and the catalysts have been relocated to the mufflers to enhance flow. The proof is in the horsepower and torque numbers. Dial the system to your motorcycle by using the Screamin' Eagle Pro Street Tuner to tune your ECM specifically to match your performance upgrades.

The large 4" diameter Street Cannon mufflers are tuned to provide a deep bass exhaust note and a healthy rumble at idle, and that famous Harley® sound throughout the RPM range. 50-State U.S. EPA compliant.

Fits '10-'16 Touring models (except CVO™). Does not fit Trike models. Separate purchase of Screamin' Eagle 4" end caps required. All models require ECM calibration for proper

64800043	Chrome.	\$1,299.95
64800044	Jet Black.	\$1,399.95

Twin Cam 103 Stage II High-Flow vs.



₽

B. SCREAMIN' EAGLE HIGH-FLOW EXHAUST SYSTEM WITH STREET CANNON MUFFLERS

LARGE 2.25"

MUFFLER INLET

DIAMETER

COLLECTOR OPTIMIZED FOR FLOW WITH

2" OUTLET TUBES

ADDITIONAL LARGE

O₂ SENSOR BUNGS

HIGH-FLOW CATALYSTS

MUFFLERS

LOCATED IN STREET CANNON

FULL 2" DIAMETER

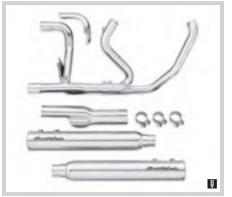
CROSSOVER TUBE



B. SCREAMIN' EAGLE HIGH-FLOW EXHAUST SYSTEM WITH STREET CANNON MUFFLERS – CHROME (SHOWN WITH SHORT SLASH OUT END CAPS)



B. SCREAMIN' EAGLE HIGH-FLOW EXHAUST SYSTEM WITH STREET CANNON MUFFLERS - JET BLACK (SHOWN WITH SATIN BLACK END CAPS)



B. HIGH-FLOW EXHAUST - CHROME



B. HIGH-FLOW EXHAUST - JET BLACK

103 Stage II with Street Cannons* 130 130 120 120 ₽ Corrected Rear Wheel Torque (Ib-110 110 Wheel Horsepower 100 100 90 90 80 80 70 70 60 60 Corrected Rear 50 50

Engine Speed (rpm x 1000)

3 3.5

2.5

40

30

20

*With SE-585 Cams and Heavy Breather Elite Air Cleaner.

Stage 2 High-Flow

4 4.5 5 5.5 6 6.5

Stage 2 High-Flow HP Stage 2 Cannon TQ Stage 2 Cannon HP

40

30 20

NOTE: There is no warranty on exhaust pipes and mufflers with regard to any discoloration. Blueing is caused by tuning characteristics, cam timing, carburetor jetting, over-heating, etc. and is not caused by defective manufacturing.

Street legal and/or street compliant statements refer to product meeting 50-State emissions and noise standards in the United States.

The street legal and/or street compliant statements may not apply to markets outside of the United States.

Notice: The prices appearing in this catalog are the manufacturer's suggested retail prices. Actual retail prices may vary.

Stage I Upgrade - Touring & Trike Exhaust

A. SCREAMIN' EAGLE® FATSHOTZ SLIP-ON MUFFLERS

Provide a performance and style boost to your 2-into-2 exhaust-equipped Touring motorcycle. Designed for easy installation on the Original Equipment header pipes and muffler hangers, these mirror chrome flared mufflers are tuned to maximize airflow while keeping the rich exhaust note within the legal limits. 50-State U.S. EPA compliant.

80847-10

\$429.95

Fits '10-'16 Touring and '09-'16 Trike models (except CVO™ and '10 FLHX and FLTRX models). Installation requires separate purchase of Muffler Clamps P/N 65296-95A (Qty. 2). All models require ECM calibration for proper installation. '17-later models require recalibration with Screamin' Eagle® Pro Street Tuner (sold separately).

B. MUFFLER BRACKET COVER KIT

Stamped-steel cover conceals the Original Equipment exhaust brackets. Contoured for a custom fit, these easy-to-install covers add a distinctive finishing touch. Available in mirror-chrome or black finish to match your customizing style (sold in pairs).

Fits '97-'13 Touring models. Fits Screamin' Eagle Street Performance Touring 4" Mufflers (except P/N 64900093 and 64900091). Does not fit with Fishtail 4.0" Muffler End Cap P/N 65100017. Does not fit with Screamin' Eagle 3.5" Mufflers.

80716-08	Chrome.	\$59.95
80812-10	Black.	\$59.95



A. SCREAMIN' EAGLE FATSHOTZ SLIP-ON MUFFLERS





B. MUFFLER BRACKET COVER KIT - CHROME





B. MUFFLER BRACKET COVER KIT - BLACK

NOTE: There is no warranty on exhaust pipes and mufflers with regard to any discoloration. Blueing is caused by tuning characteristics, cam timing, carburetor jetting, over-heating, etc. and is not caused by defective manufacturing.

Street legal and/or street compliant statements refer to product meeting 50-State emissions and noise standards in the United States.



C. BURST COLLECTION 4" END CAPS

D. 4" END CAPS - SHORT SLASH UP/DOWN/OUT



E. MUFFLER END CAPS - 4"

TWIN CAM 53

Stage I Upgrade - Touring & Trike Exhaust

C. BURST COLLECTION 4" END CAPS

Sculpted machining sends reflections of light in all directions. Burst Collection Muffler End Caps feature a rich black anodized finish that is machined to expose the highlights of raw aluminum. The contrasting cut-back look makes a powerful visual statement and works great with both chrome and jet black mufflers.

65100054

Fits '09-'16 Touring and '09-later Trike models equipped with Screamin' Eagle® Street Cannon 4" End Cap Mufflers. Does not fit 4" CVO™ Touring mufflers.

D. 4" END CAPS - SHORT SLASH UP/DOWN/OUT

These End Cap Kits allow you to personalize your Screamin' Eagle Street Performance Touring Mufflers. The Short Slash Up/Down/Out End Caps are 2" shorter than our traditional Slash Cut End Caps, and keep the mufflers tucked in close to the saddlebag or Trike model rear valance for a clean custom look. Sold in pairs, the kit includes all required mounting hardware.

65100062

Fits '09-'16 Touring and '09-later Trike models equipped with Screamin' Eagle Street Cannon 4" End Cap Mufflers. Does not fit 4" CVO Touring mufflers.

E. MUFFLER END CAPS - 4"

These End Cap Kits allow you to personalize your Screamin' Eagle Street Performance Touring Mufflers. Available in your choice of styles, these easy-to-install caps are dressed with the same finish as the mufflers and exhaust shields for a consistent look front to back. Sold in pairs, the kit includes all required mounting hardware.

Fits '09-'16 Touring and '09-later Trike models equipped with Screamin' Eagle Street Cannon 4" End Cap Mufflers. Does not fit 4" CVO Touring mufflers.

65100016	Revolver.	\$99.95
65100015	Piston.	\$99.95
65100019	Slash Up/Down/Out.	\$99.95
65100018	Billet Tapered Slash.	\$149.95
65100017	Fishtail.	\$149.95
65100028	Satin Black Anodized.	\$149.95
80611-09	Blunt Revolver.	\$129.95

Street legal and/or street compliant statements refer to product meeting 50-State emissions and noise standards in the United States.

54 TWIN CAM

Stage I Upgrade - Touring & Trike Exhaust

A. LASER EXHAUST SHIELD KIT

Show-winning style. This kit replaces the factory exhaust shields with a unique and attention-getting design. The shields feature laser cut openings that are filled with tightly-woven mesh that delivers a modern high performance look. Available in chrome or jet black ceramic, the finish is a perfect match for Original Equipment or Screamin' Eagle® mufflers. The easy-to-install kits include front and rear header shield and collector shield.

Fits '09-'16 Touring and Trike models (except '10 FLHX and FLTRX).

65400064	Chrome with Chrome Screens.	\$299.95
65400117	Jet Black with Stainless	
	Steel Screens.	\$349.95


B. JET BLACK EXHAUST SHIELD KIT - TOURING

Available for 2-into-1 and 2-into-2 exhaust systems, these formed steel exhaust shields feature a unique jet black ceramic coating that complements the jet black Screamin' Eagle Street Cannon Slip-On Mufflers. The jet black coating maintains its uniform black finish and has survived stringent Harley-Davidson testing for durability and corrosion resistance. Manufactured to Original Equipment standards for exacting fit, the easy-to-install kit includes front and rear head pipe shields.

64981-09

\$249.95

Fits '09-'16 Touring and Trike models (except '10 FLHX and FLTRX).



A. LASER EXHAUST SHIELD KIT - CHROME WITH CHROME SCREENS







A. LASER EXHAUST SHIELD KITS



Street legal and/or street compliant statements refer to product meeting 50-State emissions and noise standards in the United States.

TWIN CAM STAGE II UPGRADE

Camshafts are a fundamental ingredient in the performance recipe. because they control the timing and duration of all major engine events. They are the primary means by which you can tune your engine's horsepower and torque output. Every cam has unique lift and overlap performance characteristics, which means you need to select cams based on exactly the kind of power you're looking for.



SCREAMIN EAGLE® TWIN CAM PERFORMANCE CAMS

Kits include front and rear cams. Splined rear cam is included for exceptional load handling capability. Gaskets and bearings not included. Cam Installation Kit P/N 17045-99C (sold separately) includes all required gaskets, bearings and seals for proper installation. Dealer installation is recommended and special tools are required for proper installation.

The ultimate in torque cams, this cam offers substantial increase in low end torque for engines up to 110 cubic inches with compression ratios up to 10 to 1. The low end torque increases are great for heavy bikes or for the person who routinely shifts below 4500 RPM and wants the power available to pass without downshifting. The cam still makes peak power above 5000 RPM so people with lighter bikes will enjoy the torque increases without feeling like the bike runs out of air at higher engine speeds. 50-State U.S. EPA compliant.

For use on '09-'13 Dyna®, Softail®, and '09-'13 Touring and Trike models with 103Cl and 110Cl engines. All EFI models require ECM calibration for proper installation. Labor cost not included. See Dealer for details.

SE-259E CAM KIT

Developed specifically for big displacement Twin Cam engines, this cam has a modern lobe design that allows for higher valve lifts for a given duration. A high-lift version of the SE-211 camshaft, this cam works great with 103 cubic inch and larger engines with free-flowing intake and exhaust. It can be used with stock heads (updated with race springs) and high-compression pistons for even more torque than a SE-211 cam or can be coupled with any of the performance heads to realize the full power potential. 50-State U.S. EPA compliant.

25482-10 \$329.95

For use on '11-'15 103Cl and 110Cl Touring and Trike models. Installation requires separate purchase of Performance Valve Spring Kit P/N 18013-03A. All EFI models require ECM calibration for proper installation. Labor cost not included. See Dealer for details.

SE-585 CAM KIT

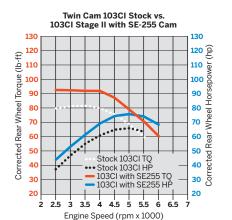
This cam is a great match for riders of heavy Touring bikes looking for big torque at the low end. Just a quick downshift to fourth gear results in an effortless pass of that slow moving tractor-trailer ahead of you. This cam provides an early hit of torque at the low end of the RPM spectrum. A unique combination of lift, cam lobe duration and an enhanced cam profile ramp provides a performance boost you can feel. The cam's QRD (Quiet Ramp Design) delivers high torque throughout the RPM range while reducing valve train noise. 50-State U.S. EPA compliant.

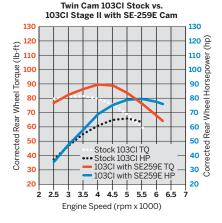
25400117

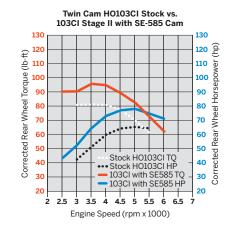
For use on '14-'16 Touring models with the use of a 58mm Throttle Body. Also fits '14-'16 CVO™ Touring models with or without the use of a 58mm Throttle Body. Does not fit Trike models. Installation requires separate purchase of Performance Valve Spring Kit P/N 18013-03A. All EFI models require ECM calibration for proper installation. Labor cost not included. See Dealer for details.

NOTE: Separate purchase of Cam Drive Retention Kit P/N 25566-06 and Cam Spacer Kit P/N 25928-06 may be required. These kits contain five different spacers to achieve proper sprocket alignment. Individual spacers can be purchased separately.

Street legal and/or street compliant statements refer to product meeting 50-State emissions and noise standards in the United States.







Stage III Upgrade



SCREAMIN' EAGLE® TWIN CAM CONVERSION KIT WITH CAMS – 88CI TO 95CI

When stock cams just won't do. This Big Bore Kit provides the parts you need to increase the horsepower of your EFI-equipped model. The kit increases the displacement of your '99-'06 Twin Cam 88® from 88 cubic inches (1450cc) to 95 cubic inches (1550cc).

Kit includes:

- Big Bore Cylinders
- Big Bore Flat Top Pistons and Rings
- SE-203 Cams
- Top End Gasket Kit
- Heavy Duty Clutch Spring

Requires separate purchase of primary cover gasket and Air Cleaner Trim Ring. (Not all components shown.) All EFI-equipped models require ECM calibration* (priced separately). For race application only.

Fits '04-'05 EFI Dyna®, '01-'06 EFI Softail® and '02-'06 EFI Touring models.

29859-04B	Silver.	\$999.95
29775-02C	Black Highlighted.	\$999.95

Fits '99-'01 fuel-injected Touring models. '99 models require Splined Cam Sprocket P/N 25716-99.

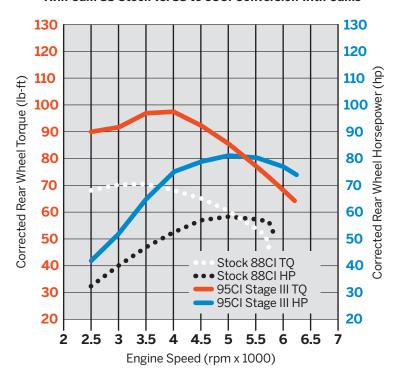
29492-99D Black Highlighted.

\$999.95

NOTE: Separate purchase of Cam Spacer Kit P/N 25938-00 is recommended for '99-'06 Touring,' 01-'06 Softail and '04-'05 Dyna® models. This kit contains five different spacers to achieve proper sprocket alignment. Individual spacers can be purchased separately. For '06 Dyna models, see service manual for proper procedure and Cam Spacer part numbers.



Twin Cam 88 Stock vs. 88 to 95Cl Conversion with Cams



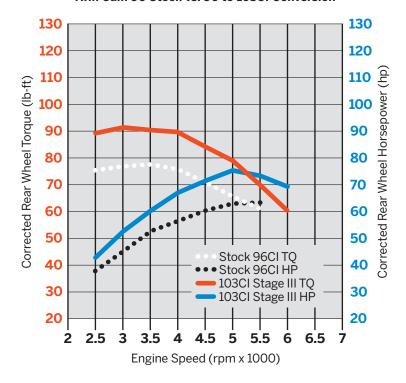
Street legal and/or street compliant statements refer to product meeting 50-State emissions and noise standards in the United States.

^{*}Recalibration is required for proper installation. See Dealer for details. Labor cost not included.



When installed by an authorized Harley-Davidson® Dealer within 60-days of the vehicle purchase, compliant kits do not impact the vehicle's limited warranty.

Twin Cam 96 Stock vs. 96 to 103CI Conversion



SCREAMIN' EAGLE® TWIN CAM CONVERSION KIT – 96CI TO 103CI

This Big Bore Kit lets you increase the displacement of your Twin Cam 96™ engine-equipped model from 96 cubic inches (1584cc) to 103 cubic inches (1690cc). A high-performance clutch spring is included to provide the additional clutch capacity required by the extra torque. 50-State U.S. EPA compliant.

Kit includes:

installation.

- Big Bore Cylinders
- Big Bore Flat Top Pistons and Rings
- High-Flow Air Cleaner with One-Piece Back Plate
- Top End Gasket Kit
- Heavy Duty Clutch Spring

29903-07A Black Highlighted. **\$699.95**Fits all '07 Twin Cam and '08-'11 Softail® models equipped with a Twin Cam 96 engine. Installation requires separate purchase of Primary Cover Gasket. Cam Drive Retention Kit P/N 25566-06. Cam Spacer Kit P/N 25928-06 is recommended. All models require ECM calibration for proper

27539-08A Black Highlighted (not shown). **\$699.95** Fits '08-'11 Touring models equipped with a Twin Cam 96 engine. Installation requires separate purchase of Primary Cover Gasket. Cam Drive Retention Kit P/N 25566-06. Cam Spacer Kit P/N 25928-06 is recommended. All models require ECM calibration for proper installation.

NOTICE: Installation of automatic or manual compression releases on large displacement engines is highly recommended.

Street legal and/or street compliant statements refer to product meeting 50-State emissions and noise standards in the United States.

Stage III Upgrade



SCREAMIN' EAGLE® TWIN CAM CONVERSION KIT WITH CAMS – 96CI TO 103CI*

The Conversion Kit provides the parts you need to improve the track performance and horsepower of your EFI-equipped model.

Kit includes:

- Big Bore Cylinders
- Big Bore Flat Top Pistons and Rings
- SE-255 Cams
- High-Flow Air Cleaner with One-Piece Back Plate
- Top End Gasket Kit
- Heavy Duty Clutch Spring

Just add your choice of a Screamin' Eagle® High-Flow or Heavy Breather Air Cleaner (sold separately) for maximum track performance. Requires separate purchase of primary cover gasket. Not all components shown. All models require ECM calibration* (priced separately). Separate purchase of cam spacers is required. See service manual for proper procedure and cam spacer part numbers. For race application only.

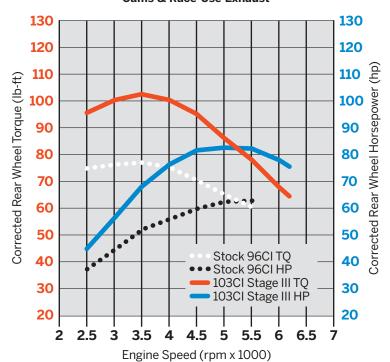
Fits '07-'13 models equipped with a Twin Cam 96™ engine.

29893-07B	Black Highlighted.	\$799.95
29894-07B	Silver.	\$799.95

^{*}Recalibration is required for proper installation. See Dealer for details. Labor cost not included.



Twin Cam 96 Stock vs. 96 to 103Cl Conversion with Cams & Race-Use Exhaust

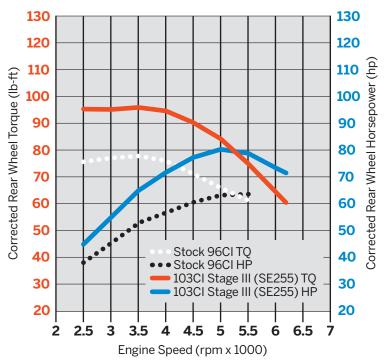


Street legal and/or street compliant statements refer to product meeting 50-State emissions and noise standards in the United States.



When installed by an authorized Harley-Davidson® Dealer within 60-days of the vehicle purchase, compliant kits do not impact the vehicle's limited warranty.

Twin Cam 96 Stock vs. 96 to 103Cl Conversion with Street Use Exhaust



SCREAMIN' EAGLE® TWIN CAM CONVERSION KIT WITH CAMS - 96CI TO 103CI

The Stage II Big Bore Kit provides the parts you need to increase the horsepower of your EFI-equipped model. The kit increases the displacement of your Twin Cam-equipped model from 96 cubic inches (1584cc) to 103 cubic inches (1690cc). 50-State U.S. EPA compliant. California kits are street compliant on California pollution controlled vehicles when used with Original Equipment mufflers.

Kit includes:

- Big Bore Cylinders
- Big Bore Flat Top Pistons and Rings
- SE-255 Cams
- High-Flow Air Cleaner Kit with One-Piece Back Plate
- Top End Gasket Kit
- Heavy Duty Clutch Spring

27543-08 Black Highlighted. \$949.95
Fits '10-'11 Softail® models equipped with a Twin Cam 96™ engine. Also fits '08-'09 California Softail models. Installation requires separate purchase of Primary Cover Gasket. Cam Drive Retention Kit P/N 25566-06. Cam Spacer Kit P/N 25928-06 is recommended. All models require ECM calibration for proper installation. **\$949.95**

27557-08 Black Highlighted. \$949.98
Fits '10-'11 Touring models equipped with Twin Cam 96
engine. Also fits '08-'09 California Touring models. '10 FLHX
and FLTRX models require separate purchase of 2-into-2
Head Pipe and mufflers. Installation requires separate
purchase of Primary Cover Gasket. Cam Drive Retention Kit
P/N 25566-06. Cam Spacer Kit P/N 25928-06 is
recommended. All models require ECM calibration for
proper installation.

27564-09A Black Highlighted. \$949.95
Fits 49-State '09 Touring models. Kit includes catalyst head pipe. Does not fit Trike models. Not street compliant in California. Installation requires separate purchase of Primary Cover Gasket. Cam Drive Retention Kit P/N 25566-06. Cam Spacer Kit P/N 25928-06 is recommended. All models require ECM calibration for proper installation.

NOTICE: Installation of automatic or manual compression releases on large displacement engines is highly recommended.

NOTICE: Installation of a California performance kit onto a 49-State model motorcycle or a 49-State performance kit onto a California model motorcycle will void manufacturers warranty, as it will not result in a street compliant configuration.

Street legal and/or street compliant statements refer to product meeting 50-State emissions and noise standards in the United States.

Stage III Upgrade

STAGE III

SCREAMIN' EAGLE® TWIN CAM STAGE III KIT - 96CI TO 103CI

This 103 bolt on kit is designed to provide increased performance enhancements at an attractive price range that will work with your Original Equipment heads. For race application only.

Kit includes:

- 3-7/8" Big Bore Cylinders
- Forged 10.5:1 Compression Piston Kit
- SST Piston Rings
- SE-259E Performance Cam Kit
- Perfect Fit Pushrods - Heavy Duty Clutch Spring
- Top End Gasket Kit

27513-08D Black Highlighted.

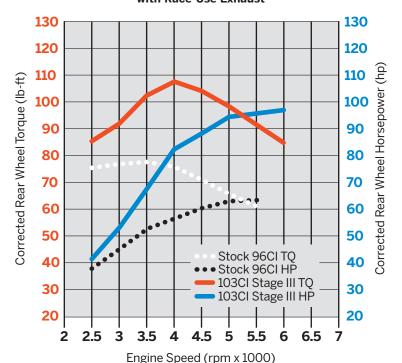
\$1,249.95

Fits '07-'14 models equipped with a Twin Cam 96™ engine.

NOTE: Installation of automatic or manual compression releases on large displacement engines is highly recommended.



Twin Cam 96 Stock vs. 96 to 103CI Stage III Kit with Race-Use Exhaust



Street legal and/or street compliant statements refer to product meeting 50-State emissions and noise standards in the United States.



SCREAMIN' EAGLE® TWIN CAM HIGH-COMPRESSION KIT WITH CAMS -**103CI AIR COOLED**

Give your bike the kick it needs. This Stage III "in-a-box" kit includes the system-matched components you need to build a performance Twin Cam engine with the torque and horsepower characteristics you crave. Designed for use with stock cylinder heads, this kit produces big torque gains at lower RPM. This performance engine has the potential to produce 88 HP and 100 lb-ft of torque with the stock cylinder heads.

- Forged 10.5:1 High Compression Pistons and Rings
- SE-585 Cams
- High Performance Valve Springs
- Perfect-Fit Pushrods
- Top End Gasket Kit
- Heavy Duty Clutch Spring

92500028

\$969.95

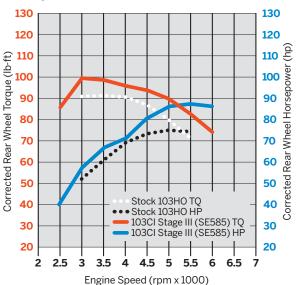
Fits '14-'16 Touring models. Does not fit Trike or models with Twin-Cooled™ engines. Requires separate purchase of outer Primary Cover Gasket. Installation requires separate purchase of Cam Drive Retention Kit P/N 25566-06. May require Cam Spacer Kit P/N 25928-06. All models require ECM calibration for proper installation. Labor cost not included. See Dealer for details. 50-State U.S. EPA compliant.

92500023A

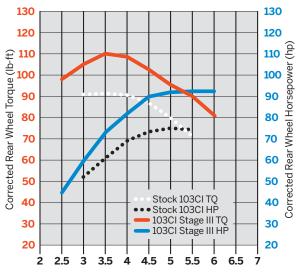
Fits '10-'17 Dyna® (except FXDLS), Softail® (except FLSS and FLSTFBS), and '10-'13 Touring and Trike models with Original Equipment Twin Cam 103 engine. Does not fit Twin-Cooled models. For race application only.

NOTICE: Installation of automatic or manual compression releases on large displacement engines is highly recommended.

₿ 92500028 - Air Cooled Twin Cam 103HO Stock vs. 103Cl High Compression Kit with Cams & Street Cannon Mufflers



92500023A - Air Cooled Twin Cam 103HO Stock vs. 103Cl High Compression Kit with Cams & Race-Use Exhaust



Engine Speed (rpm x 1000)

Street legal and/or street compliant statements refer to product meeting 50-State emissions and noise standards in the United States.

STAGE III

SCREAMIN' EAGLE® TWIN CAM HIGH-COMPRESSION KIT WITH CAMS -103CI TWIN-COOLED™

This kit was engineered specifically for the 103 cubic inch HO (High Output) Twin-Cooled™ engine. Designed to maximize performance with Original Equipment heads, this "in-a-box" kit features everything you need to race tune your Twin-Cooled engine.

Kit includes:

- Forged 10.75:1 High Compression Pistons and Rings
- SE-259 Cams
- High Performance Valve Springs
- Perfect-Fit Pushrods
- Top End Gasket Kit
- Heavy Duty Clutch Spring

When teamed with a high-flow exhaust system, this Stage III configuration can be tuned to deliver 100+ horsepower and 100+ lb-ft of torque at the rear wheel. For race application only.

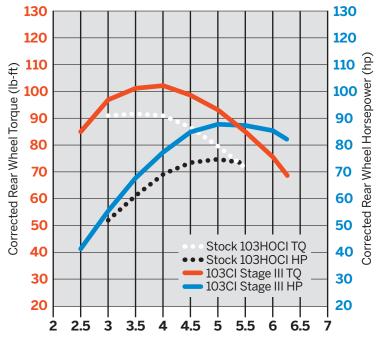
92500021A \$969.95

Fits '14-'16 FLHTCU, FLHTCUL, FLHTK, FLHTKL, FLTRU and FLHTCUTG models with Original Equipment Twin Cam 103™ Twin-Cooled engines.

NOTICE: Installation of automatic or manual compression releases on large displacement engines is highly recommended.



Twin-Cooled™
Twin Cam 103HO Stock vs. 103Cl High Compression Kit with Cams & Street Cannon Mufflers



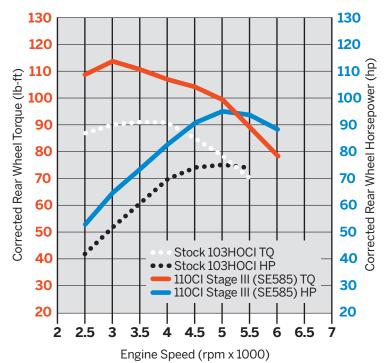
Engine Speed (rpm x 1000)

Street legal and/or street compliant statements refer to product meeting 50-State emissions and noise standards in the United States.



When installed by an authorized Harley-Davidson® Dealer within 60-days of the vehicle purchase, compliant kits do not impact the vehicle's limited warranty.

Twin Cam 103HO Stock vs. 103 to 110CI Stage III with SE CVO™ Mufflers



SCREAMIN' EAGLE® TWIN CAM STAGE III KIT -103CI TO 110CI

Build a fast, reliable 110 cubic inch Twin Cam hauler without having to remove the motor from the chassis. This Stage III Street Performance Kit combines system-matched Screamin' Eagle® big bore cylinders, high compression pistons and performance cams and valve train components with the Original Equipment cylinder heads for a cost-effective boost in torque and performance. The exclusive bolt-on 4.0" cylinders are engineered with high strength slim-wall spigots that slip into the factory crank case without any additional machining. The 4" flat top pistons team with the stock cylinder heads to produce a performance-enhancing 10.2:1 compression ratio (10.4:1 on Twin-Cooled™ models), and the high-lift SE-585 cam produces a boost in torque throughout the RPM range. 50-State U.S. EPA compliant.

Kit includes:

- Screamin' Eagle 4.0" Bolt-On Cylinders
- Forged 10.2:1 Compression Pistons and Rings
- SE-585 Cams
- High Performance Valve Springs
- Perfect-Fit Pushrods
- Screamin' Eagle High-Capacity Roller Tappets
- Top End and Cam Cover Gaskets
- Heavy Duty Clutch Spring

92500035 Black Highlighted. \$1,849.95 Fits '16-'17 Softail® and '14-'16 Touring models. Does not fit Trike models, FLSS, FLSTFBS, CVO™ 110 models or models with engine cases that have been machined to accept largebore cylinders. Requires separate purchase of Cam Drive Retention Kit P/N 25566-06. Cam Spacer Kit P/N 25928-06

is recommended. Twin-Cooled models require separate purchase of model-specific head gaskets. All models require recalibration with Screamin' Eagle Pro Street Tuner (sold separately).

Street legal and/or street compliant statements refer to product meeting 50-State emissions and noise standards in the United States.

Stage III Upgrade

STAGE III

SCREAMIN' EAGLE® TWIN CAM HIGH COMPRESSION KIT WITH CAMS – 110 TO 110CI

This kit was engineered and tested to upgrade the CVO™ 110 powertrain for use on the race track. Designed to maximize performance with the stock cylinder heads.

Kit includes:

- Forged 10.5:1 Compression Piston Kit
- SE-259E Performance Cam Kit
- Perfect Fit Pushrods
- Heavy Duty Clutch Spring
- Top End Gasket Kit

Installation provides significant improvements in performance over the street compliant 110Cl CVO vehicle configuration. When equipped with high-flow air intake and high-flow exhaust, the combination has the potential to produce up to 105 HP and 110 lb-ft of torque with the stock cylinder heads.

For race application only.

27548-10C

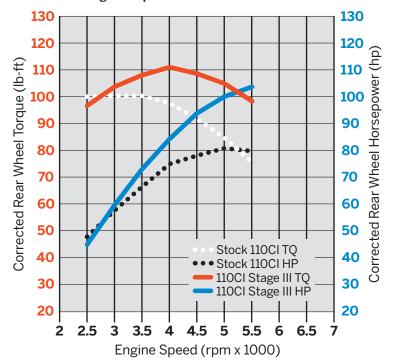
\$999.95

Fits '16-'17 FXDLS, FLSS, FLSTFBS and '07-'17 CVO Dyna®, Softail® and Touring models with Original Equipment Twin Cam 110™ engines. Twin-Cooled™ CVO models require separate purchase of head gasket. NOTE: Diaphragm clutch spring is not applicable on CVO models equipped with A&S Clutch package.

NOTE: Installation of automatic or manual compression releases on large displacement engines is highly recommended.



Twin Cam 110 Stock vs. 110Cl High Compression Kit with Race-Use Exhaust



Street legal and/or street compliant statements refer to product meeting 50-State emissions and noise standards in the United States.

•••



SCREAMIN' EAGLE® TWIN CAM STAGE IV KIT - 96CI TO 103CI

If you're looking to turn your 96Cl Twin Cam into a track-ready 103, this kit eliminates the guess work.

Kit includes:

- 3-7/8" Big Bore Cylinders
- CNC Ported Factory Cylinder Heads with Performance Valve Springs
- Forged 10.5:1 Compression Piston Kit
- SST Piston Rings
- SE-259E Performance Cam Kit
- Perfect Fit Pushrods
- 58mm Throttle Body
- Intake Manifold
- High-Flow Injector Kit (4.9 g/s)
- Heavy Duty Clutch Spring
- Top End Gasket Kit

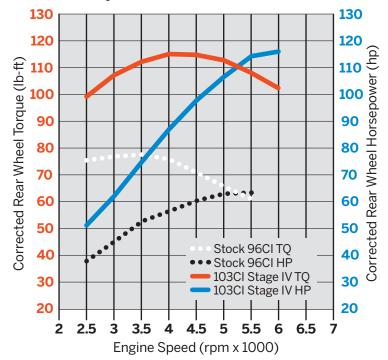
The kit also includes high-performance clutch spring and sprocket retention hardware to put the power to the ground. Kit includes top end gaskets. Installation requires separate purchase of Cam Service Kit P/N 17045-99D and Drive Gear Retention Kit P/N 25566-06. For race application only.

27516-08F Black Highlighted. **\$2,399.95** Fits '07-'14 Dyna® and Softail® and '07 Touring models with Original Equipment Twin Cam 96™ engine. Not compatible with cruise control.

27517-08E Black Highlighted (not shown). **\$2,399.95**Fits '08-'11 Touring models with Original Equipment Twin
Cam 96 engine.

NOTE: Installation of automatic or manual compression releases on large displacement engines is highly recommended.

Twin Cam 96 Stock vs. 103CI Stage IV Kit with Heavy Breather & Street Cannon Mufflers



Street legal and/or street compliant statements refer to product meeting 50-State emissions and noise standards in the United States.

Stage IV Upgrade



SCREAMIN' EAGLE® TWIN CAM STAGE IV KIT – 103CI TO 103CI

This Street Performance kit provides the maximum horsepower output for a legal 103 Kit that will maintain the factory warranty. The Air Cooled Street Performance Kit produces 96 hp and 105 lbs-ft of torque. The Twin-Cooled™ engine version is rated at 93 hp and 100 lbs-ft of torque. 50-State U.S. EPA compliant.

Kit includes:

- Forged 10.5:1 High Compression Pistons and Rings
- Screamin' Eagle® 58mm Throttle Body
- Screamin' Eagle CNC Ported Cylinder Heads
- SE-259E Cams
- Perfect-Fit Pushrods
- Top End Gasket Kit
- Heavy Duty Clutch Spring

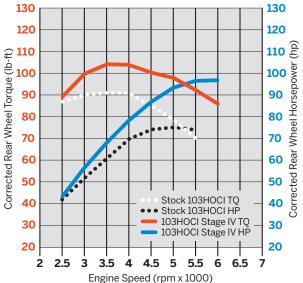
92500011 Black Highlighted. \$1,995.95
Fits '16-'17 Softail® (except FLSS, FLSTFBS and FXSE) and '10-'16 Touring models (except '14-'16 models with Twin-Cooled™ engines) equipped with a Twin Cam 103™ engine. Fits 49-State '10-'11 Touring models equipped with a Twin Cam 96™ engine with separate purchase of Screamin' Eagle 3-7/8" Big Bore Cylinder Kit. '10 FLHX and FLTRX requires dual exhaust. Does not fit Trike models. Installation requires separate purchase of Primary Cover Gasket. Cam Drive Retention Kit P/N 25566-06. Cam Spacer Kit P/N 25928-06 is recommended. All models require ECM calibration for proper installation. '17 models require recalibration with Screamin' Eagle Pro Street Tuner (sold separately).

92500019 Black Highlighted. **\$1,995.95** Fits '14-'16 FLHTCU, FLHTCUL, FLHTK and FLHTKL models with Twin-Cooled engines. Does not fit Trike models. Installation requires separate purchase of Primary Cover Gasket. Cam Drive Retention Kit P/N 25566-06. Cam Spacer Kit P/N 25928-06 is recommended. All models require ECM calibration for proper installation.



When installed by an authorized Harley-Davidson® Dealer within 60-days of the vehicle purchase, compliant kits do not impact the vehicle's limited warranty.



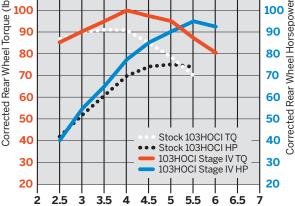




Twin-Cooled™

Twin Cam 103HO Stock vs. 103CI Stage IV

with Heavy Breather & Street Cannon Mufflers



Engine Speed (rpm x 1000)

Street legal and/or street compliant statements refer to product meeting 50-State emissions and noise standards in the United States.





SCREAMIN' EAGLE® TWIN CAM STAGE IV KIT -103CI TO 103CI

The perfect track-ready upgrade for your 103CI Twin Cam model. Ready to install using your Original Equipment 103 cylinder barrels.

Kit includes:

- CNC Ported Factory Cylinder Heads with Performance Valve Springs
- Forged 10.5:1 Compression Piston Kit
- SE-259E Performance Cam Kit
- Perfect Fit Pushrods
- 58mm Throttle Body
- High-Flow Injector Kit (4.9 g/s)
- Heavy Duty Clutch Spring
- Top End Gasket Kit

Installation requires separate purchase of Cam Service Kit P/N 17045-99D and Drive Gear Retention Kit P/N 25566-06.

For race application only. **92500010B** Black Highlighted. **\$1,995**Fits '12-'17 Dyna® and '12-'15 Softail® models with Original Equipment Twin Cam 103™ engine.

\$1,995.95

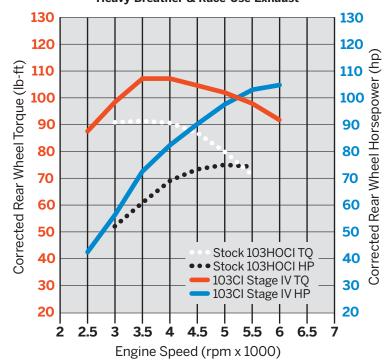
92500005A Black Highlighted. Fits '08-'09 Touring models equipped with a Twin Cam 96™ engine with separate purchase of Screamin' Eagle 3-7/8 Big Bore Cylinder Kit. Dual exhaust is required for '10 FLHX and

FLTRX models.

92500018A Black Highlighted. \$1,995.9 Fits '14-'16 FLHTCU, FLHTCUL, FLHTKL, FLHTKL, FLTRU and \$1,995.95 FLHTCUTG models with Original Equipment Twin Cam 103 Twin-Cooled™ engines.

NOTE: Installation of automatic or manual compression releases on large displacement engines is highly recommended.

Twin Cam 103HO Stock vs. 103CI Stage IV Kit with **Heavy Breather & Race-Use Exhaust**



Street legal and/or street compliant statements refer to product meeting 50-State emissions and noise standards in the United States.

Stage IV Upgrade

STAGE IV

₿

SCREAMIN' EAGLE® TWIN CAM CONVERSION KIT – 103CI TO 110CI

Bring your Twin Cam motorcycle up to the same 110 cubic inch displacement and power output as the CVOTM Screamin' Eagle® models without expensive machining or removing the engine from the chassis. This street compliant kit combines the proven SE-255 cams and cylinder heads of the CVO model with exclusive Screamin' Eagle bolt-on 4.0" cylinders and system-matched pistons to deliver high torque and reliable everyday performance. The automatic compression release-equipped cylinder heads and the flat top forged pistons combine to develop a 9.3:1 compression ratio for easy starting, and the Screamin' Eagle lifters ensure quiet reliable valve train operation. 50-State U.S. EPA compliant.

Kit includes

- Screamin' Eagle 4.0" Bolt-On Cylinders
- Forged 9.3:1 Compression Pistons and Rings
- CVO 110 Cylinder Heads
- SE-255 Cams
- High-Capacity Roller Tappets
- Top End and Cam Cover Gaskets
- Heavy Duty Clutch Spring
- Cam Spacer Kit P/N 25928-06 is recommended

Black Highlighted. \$2,195.95 Fits '10-'16 Touring models (except '14-'16 models with Twin-Cooled™ engines). Does not fit Trike models, CVO 110 models, or models with engine cases that have been machined to accept large bore cylinders. Requires separate purchase of Screamin' Eagle high-flow air cleaner. '10 FLHX and FLTRX models require separate purchase of 2-into-2 Head Pipe Kit and Mufflers. '11-'16 Touring models require installation of CVO Mufflers P/N 64768-09A and 64769-09A or FatShotz Muffler Kit P/N 80847-10 (sold separately). '10-'11 Touring models require ACR Harness P/N 70623-08. Installation requires separate purchase of Primary Cover Gasket. Cam Drive Retention Kit P/N 25566-06. Cam Spacer Kit P/N 25928-06 is recommended. All models require ECM calibration for proper installation.

92500032 Black Highlighted. \$2,395.95
Fits '14-'16 FLHTCU, FLHTCUL, FLHTK, FLHTKL and FLTRU models with Twin-Cooled engines. Does not fit Trike models, CVO 110 models, or models with engine cases that have been machined to accept large bore cylinders. Requires separate purchase of Screamin' Eagle high-flow air cleaner. Installation requires separate purchase of Primary Cover Gasket. Cam Drive Retention Kit P/N 25566-06. Cam Spacer Kit P/N 25928-06 is recommended. All models require ECM calibration for proper installation.

92500033 Black Highlighted. \$2,195.95 Fits '11-'17 Dyna® FXD, FXDB and FXDC models equipped with Shorty Dual Exhaust. Installation requires separate purchase of Muffler P/N 64895-09 (Qty 2). Also fits 50-State '10-'17 FXDF and FXDWG models. FXDF and FXDWG models requires separate purchase of Mufflers P/N 65884-09 and 65886-09. All Dyna models require separate purchase of Screamin' Eagle high flow cleaner. '10-'11 Dyna models require ACR Harness P/N 70623-06. Does not fit models with engine cases that have been machined to accept largebore cylinders. Also fits 50-State '11-'17 Softail® models (except FLS, FLSS, FLSTFBS, FLSTN, FLSTSB, CVO 110 models or models with engine cases that have been machined to accept large-bore cylinders.). Requires separate purchase of Screamin' Eagle high flow air cleaner. '11 Softail models require ACR Harness P/N 70623-11. Installation requires separate purchase of Primary Cover Gasket. Cam Drive Retention Kit P/N 25566-06. Cam Spacer Kit P/N 25928-06 is recommended. All models require ECM calibration for proper installation. '17 models require recalibration with Screamin' Eagle Pro Street Tuner (sold separately)

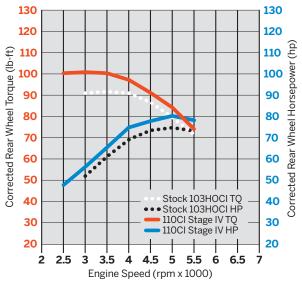
Street legal and/or street compliant statements refer to product meeting 50-State emissions and noise standards in the United States.

The street legal and/or street compliant statements may not apply to markets outside of the United States.



When installed by an authorized Harley-Davidson® Dealer within 60-days of the vehicle purchase, compliant kits do not impact the vehicle's limited warranty.

Twin Cam 103HO Stock vs. 103 to 110Cl Stage IV Conversion Kit







■ When installed by an authorized Harley-Davidson® Dealer within 60-days of the vehicle purchase, compliant kits do not impact the vehicle's limited warranty.

SCREAMIN' EAGLE® TWIN CAM TIRE SHREDDER KIT - 103CI TO 110CI

This comprehensive kit provides a complete package of matched components that allow you to build a high performance 110CI Twin Cam without voiding the factory warranty. The unique Screamin' Eagle® 4.0" big bore cylinders are engineered to slip into the engine cases without case machining or modification, so the engine stays in the chassis during the build.

Kit includes:

- Screamin' Eagle 4.0" Bolt-On Cylinders
- Forged 10.2:1 High Compression Pistons and Rings
- Screamin' Eagle 58mm Throttle Body
- High Flow Fuel Injectors (5.3 g/s)
- Screamin' Eagle CNC-Ported Cylinder Heads
- SE-259E Cams
- Perfect-Fit Pushrods
- Screamin' Eagle High-Capacity Roller Tappets
- Top End and Cam Cover Gaskets
- Heavy Duty Clutch Spring

92500038 \$2,649.95

Fits 50-State '14-'16 Touring models, Does not fit Twin-Cooled™ models. Does not fit Trike models, CVO™ 110 models or models with engine cases that have been machined to accept large-bore cylinders. Requires separate purchase of accessory 58mm air cleaner and Cam Drive Retention Kit P/N 25566-06. Cam Spacer Kit P/N 25928-06 is recommended. All models require recalibration with Screamin' Eagle® Pro Street Tuner (sold separately)

92500037A Black Highlighted.

\$2,649.95

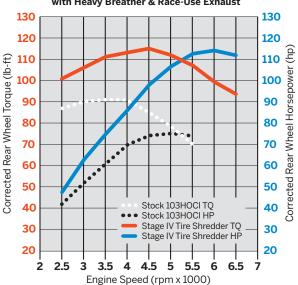
Fits '16-'17 Softail® and '08-'13 Touring models. Cannot be installed on CVO 110 models, FLSS or FLSTFBS 110 models or models with engine cases that have been machined to accept large-bore cylinders. Requires separate purchase of accessory 58mm air cleaner and Cam Drive Retention Kit P/N 25566-06. Cam Spacer Kit P/N 25928-06 is recommended. Models without automatic compression releases require installation of model specific Compression Release Kit and Wiring Harness.

For race application only.

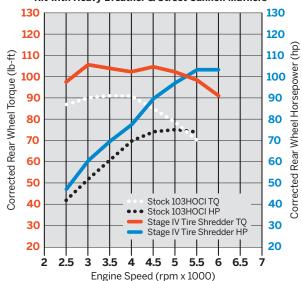
Street legal and/or street compliant statements refer to product meeting 50-State emissions and noise standards in the United States.

The street legal and/or street compliant statements may not apply to markets outside of the United States.

*** 92500037A Twin Cam 103HO Stock vs. 103 to 110Cl Tire Shredder Kit with Heavy Breather & Race-Use Exhaust



B 92500038 Twin Cam 103HO Stock vs. 103 to 110Cl Tire Shredder Kit with Heavy Breather & Street Cannon Mufflers



₿

SCREAMIN' EAGLE® TWIN CAM BOLT-ON 110CI TO 117CI KIT

Turn your Original Equipment 110 cubic inch model into a fast, reliable 117 cubic inch Twin Cam hauler without having to remove the motor from the chassis. This Street Performance Kit combines system-matched Screamin' Eagle® big bore cylinders, forged pistons and performance cams and valve train components with the Original Equipment cylinder heads for a cost-effective boost in torque and performance. The exclusive bolt-on 4.125" cylinders are engineered with high strength slim-wall spigots that slip into the factory 110Cl crank case without any additional machining. The 4.125" flat top pistons team with the stock cylinder heads to produce a performance-enhancing 9.9:1 compression ratio, and the high-lift SE-259E cam produces a boost in torque throughout the RPM range. 50-State U.S. EPA compliant.

Kit includes:

- Screamin' Eagle 4.125" Bolt-On Cylinders
- Forged 9.9:1 Compression Pistons and Rings
- Screamin' Eagle 58mm Throttle Body
- High Flow Fuel Injectors (5.3 g/s)
- SE-259E Cams
- Perfect-Fit Pushrods
- Screamin' Eagle High-Capacity Roller Tappets
- Screamin' Eagle Inner Cam Bearing Kit
- Top End and Cam Cover Gaskets

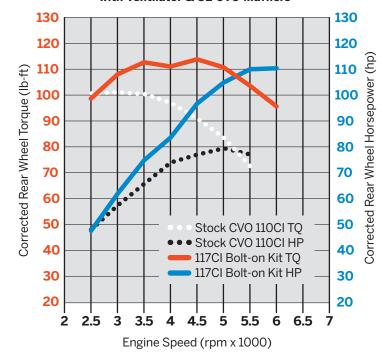
Fits '14-'17 CVO™ 110CI Softail® and '14-'16 CVO Touring models. Also fits '16-'17 110CI FLSS, FLSTFBS and FXDLS models. Requires purchase of accessory 58mm air cleaner and Cam Drive Retention Kit P/N 25566-06 (except models equipped with Screamin' Eagle Heavy Breather Elite Performance Air Cleaner Kits). Models equipped with Ventilator Air Cleaner require separate purchase of 58mm Air Cleaner Backplate P/N 29400038. All models require ECM calibration for proper installation. '16-'17 FXDLS and all '17 models require recalibration with Screamin' Eagle Pro Street Tuner (sold separately).

92500055	Granite Finish.	\$2,095.95
92500054	Black Finish.	\$2,095.95



When installed by an authorized Harley-Davidson® Dealer within 60-days of the vehicle purchase, compliant kits do not impact the vehicle's limited warranty.

Twin Cam CVO™ 110Cl Stock vs 110 to 117Cl Bolt-On Kit with Ventilator & SE CVO Mufflers



Street legal and/or street compliant statements refer to product meeting 50-State emissions and noise standards in the United States.

•••



SCREAMIN' EAGLE® TWIN CAM BOLT-ON 110CI TO 117CI KIT

Turn your Original Equipment 110 cubic inch model into a track-ready 117 cubic inch hauler without removing the engine from the chassis. This kit features exclusive bolt-on 4.125" bore cylinders that are engineered with high strength steel liners that slip into the existing factory 110Cl Twin Cam crankcase openings. System-matched pistons combine with the Original Equipment CVO™ cylinder heads to produce a strong 9.9:1 compression ratio. Installation does not require

Kit includes:

- Screamin' Eagle® 4.125" Bolt-On Cylinders
- Forged 9.9:1 Compression Pistons and Rings
- Screamin' Eagle 58mm Throttle Body
- High-Flow Injector Kit (5.3 g/s)

case machining or modification.

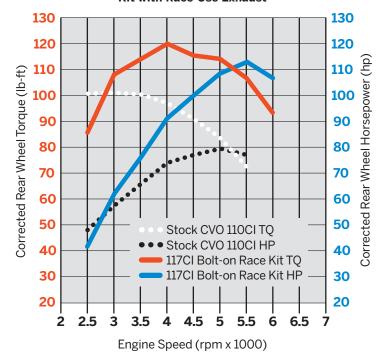
- SE-259E Cams
- Perfect-Fit Pushrods
- Screamin' Eagle High-Capacity Roller Tappets
- Screamin' Eagle Inner Cam Bearing Kit
- Top End and Cam Cover Gaskets
- Heavy Duty Clutch Spring

When installed with your choice of 58mm high-flow air cleaner and free-flowing exhaust, this engine has the potential to produce 114 horsepower at the rear wheel, a 42% increase over stock and 121 ft. lbs. of torque, a 20% increase over stock.

Fits '11-'13 CVO 110Cl Softail® models, '08-'13 CVO 110Cl Touring models. Also fits '08-'13 Touring models with electronic throttle control and crankcases previously machined to accept 4.00" CVO-style cylinders. Requires purchase of accessory 58mm air cleaner and Cam Drive Retention Kit P/N 25566-06 (except models equipped with Screamin' Eagle Heavy Breather Elite Performance Air Cleaner Kits). Models equipped with Ventilator Air Cleaner require separate purchase of 58mm Air Cleaner Backplate P/N 29400038. '08-'12 CVO models require separate purchase of Primary Cover Gasket. All models will require ECM tuning. For race application only.

92500053	Granite Finish.	\$2,095.95
92500052	Black Finish.	\$2.095.95

Twin Cam CVO™ 110Cl vs 110 to 117Cl Bolt-On Kit with Race-Use Exhaust



Street legal and/or street compliant statements refer to product meeting 50-State emissions and noise standards in the United States.

Builders Components

A. SCREAMIN' EAGLE® STREET PERFORMANCE **HIGH-FLOW 58MM EFI THROTTLE BODY***

The biggest engines deserve the most fuel and air. This huge 58mm Throttle Body (8mm or 16% larger than stock) won't leave your engine starving for more air. The one-piece throttle body features Electronic Throttle Control technology. Just add your stock injectors. Choose from several different 58mm compatible high-flow air cleaner kits to feed this big-mouthed beast. All EFI equipped models require ECM calibration* (sold separately)

₿

27200029

Fits '16-'17 FXDLS, FLSS and FLSTFBS, and '14-'17 CVO™ Touring models equipped with 110Cl engines. Also fits '14-'17 Softail® and '14-'16 Touring models equipped with Screamin' Eagle® 110 Street Performance Upgrade Kits P/N 92500020, 92500031, 92500032 and 27508-11. Does not fit Trike models. Requires separate purchase of a 58mm Air Cleaner.

27713-08 \$449.95 ***


Fits '16-'17 Softail and '11-'17 CVO Softail and '08-'13 Touring models. For race application only

B. SCREAMIN' EAGLE PRO 50MM *** **EFI THROTTLE BODY***

Higher flowing for larger displacement race engine applications. Includes throttle body and unique intake flanges and seals. This big bore throttle body features a 50mm throttle plate (a 4mm increase over the '06 Original Equipment throttle body) to provide increased airflow and more power. Higher flow rate injectors provide 25% more fuel to complement the increased airflow. Sensors, injectors (with a flow rate of 4.9 grams/second) and the IAC stepper motor are fully assembled on this bolt-on unit. All EFI-equipped models require ECM calibration (priced separately). For race application only.

27623-05A \$429.95

Fits '06-'17 Dyna® (except FXDLS), '06-'15 Softail and '06-'07 Touring equipped with accessory performance cylinder heads. The intake flanges supplied in this kit will only fit cylinder heads machined for use with the stock symmetrical intake flanges (Original Equipment since MY06). All Screamin' Eagle performance cylinder heads (except Kompressor and MCR Performance) with kit P/N extension of '06 or later have a intake port diameter of 1.750" and are machined for use with symmetrical intake flanges



A. SCREAMIN' EAGLE STREET PERFORMANCE HIGH-FLOW 58MM EFI THROTTLE BODY



A. SCREAMIN' EAGLE STREET PERFORMANCE HIGH-FLOW 58MM EFI THROTTLE BODY



B. SCREAMIN' EAGLE PRO 50MM EFI THROTTLE BODY (SHOWN WITH MAP SENSOR, NOT INCLUDED)

*NOTICE: Installation of this kit requires jetting or recalibration for proper function. Failure to do so may cause a lean fuel condition which may result in engine damage.

Street legal and/or street compliant statements refer to product meeting 50-State emissions and noise standards in the United States

The street legal and/or street compliant statements may not apply to markets outside of the United States.

•••



C. SCREAMIN' EAGLE PRO HIGH-FLOW 64MM EFI THROTTLE BODY - ELECTRONIC THROTTLE



D. SCREAMIN' EAGLE PRO HIGH-FLOW INTAKE MANIFOLD - 64MM



E. SCREAMIN' EAGLE PRO HIGH-FLOW 62MM EFI THROTTLE BODY – CABLE OPERATED THROTTLE



F. SCREAMIN' EAGLE PRO HIGH-FLOW **INTAKE MANIFOLD - 62MM**

TWIN CAM 73

Builders Components

C. SCREAMIN' EAGLE® PRO HIGH-FLOW 64MM EFI THROTTLE BODY – ELECTRONIC THROTTLE*

To provide the ultimate results, race engines need all the unrestricted air they can get. Designed to maximize the performance of your Race Xtreme component-equipped SE120R engine, this throttle body is ready to take on the track. The gigantic 64mm Throttle Body is precision-machined to ensure a smooth air flow. Throttle Body can be combined with the Oval-Ported High-Flow Intake Manifold P/N 27300035 and port-matched Hurricane Cylinder Heads, or mated to MVA and Factory CNC-Ported cylinder heads with Intake Manifold P/N 27300052. Screamin' Eagle® High-Flow Fuel Injectors P/N 27796-08 (sold separately) are recommended. All EFI models require ECM calibration (priced separately). For race application only.

27300033

Fits '16-'17 Softail®, '11-'17 CVO™ Softail and '08-'16 Touring models equipped with Screamin' Eagle Pro Hurricane CNC Oval Ported Cylinder Heads and High-Flow Intake Manifold P/N 27300035 or MVA Cylinder Heads and CNC-Ported Factory Heads with Intake Manifold P/N 27300052.

D. SCREAMIN' EAGLE PRO HIGH-FLOW INTAKE MANIFOLD - 64MM*

This cast manifold is machined to provide an exact fit and match to the CNC Ported Heads. Shaped to ensure a smooth transition and maximum air flow, this manifold is designed to accept the Screamin' Eagle Race Xtreme Throttle Body. Screamin' Eagle Pro High-Flow Injectors P/N 27796-08 (sold separately) are recommended. Kit includes mounting hardware. All EFI models require ECM calibration (priced separately). For race application only.

Hurricane Heads. Fits '16-'17 Softail, '11-'17 CVO Softail and '08-'16 Touring models equipped with Screamin' Eagle Pro 64mm EFI Throttle Body P/N 27300033 and Hurricane CNC Oval Ported Cylinder Heads P/N 17799-10.

27300052 MVA Heads. \$159.95 Fits '16-'17 Softail, '11-'17 CVO Softail and '08-'16 Touring models equipped with Screamin' Eagle Pro 64mm EFI Throttle Body P/N 27300033 and Screamin' Eagle Pro MVA Heads, Factory CNC Ported heads or other heads with 1.750" intake port diameter.

E. SCREAMIN' EAGLE PRO HIGH-FLOW 62MM EFI THROTTLE BODY - CABLE OPERATED THROTTLE*

To provide the ultimate results, race engines need all the unrestricted air they can get. Designed to maximize the performance of your Race Xtreme component-equipped SE120R engine, this 62mm Throttle Body is ready to take on the track. The gigantic 62mm bore Throttle Body is extruded, precision machined to ensure a smooth air flow when combined with the Oval-Ported High-Flow Intake Manifold and port-matched Hurricane Cylinder Heads. Screamin' Eagle High-Flow Fuel Injectors P/N 27797-07 (sold separately) are recommended. All EFI models require ECM calibration (priced separately). For race application only.

27300019A Black finish.

Fits '06-'17 Dyna® (except FXDLS), '06-'15 Softail and '06-'07 Touring models equipped with Screamin' Eagle Pro Cylinder Heads and High-Flow Intake Manifold P/N 27082-10 or 27300054.

F. SCREAMIN' EAGLE PRO HIGH-FLOW **INTAKE MANIFOLD - 62MM***

This cast intake manifold is machined to provide and exact fit and match to the CNC Ported Heads. Shaped to ensure a smooth transition and maximum air flow, this manifold is designed to accept the Screamin' Eagle Race Xtreme 62mm Throttle Body. Screamin' Eagle Pro High-Flow Injectors P/N 27797-07 (sold separately) are recommended. Kit includes mounting hardware. All ÉFI models require ECM calibration (priced separately). For race application only.

Hurricane Heads. Fits '06-'17 Dyna, '06-'15 Softail EFI models and '06-'07 Touring EFI models equipped with Screamin' Eagle Pro 62mm EFI Throttle Body P/N 27300019A and Hurricane CNC Oval Ported Cylinder Heads P/N 17799-10.

27300054 MVA Heads. \$159.95 Fits '06-'17 Dyna, '06-'15 Softail EFI models and '06-'07 Touring EFI models equipped with Screamin Eagle Pro 62mm EFI Throttle Body P/N 27300019A and Screamin Eagle Pro MVA Heads, Factory CNC Ported heads or other heads with 1.750" intake port diameter.

Notice: The prices appearing in this catalog are the manufacturer's suggested retail prices. Actual retail prices may vary.

Builders Components

A. SCREAMIN' EAGLE® PRO HIGH-FLOW 58MM EFI THROTTLE BODY – CABLE OPERATED THROTTLE*

This massive 58mm bore Throttle Body is extruded, precision machined and polished to provide all the air you'll need to dominate at the track. Designed for use with Screamin' Eagle® Pro cylinder heads, installation requires separate purchase of Screamin' Eagle Pro High-Flow Intake Manifold P/N 29667-07, and either the Screamin' Eagle Pro High-Flow Air Cleaner Kit P/N 29515-08 or the Heavy Breather Air Intake System 29253-08A, 29006-09A or 28716-10. Injectors mount to the Screamin' Eagle Manifold, stock injectors can be reused for engines making up to 100 rear wheel horsepower, Screamin' Eagle Pro High-Flow Injectors P/N 27797-07 are recommended for engines producing greater than 100 Rear Wheel Horsepower. All EFI-equipped models require ECM calibration (sold separately). For race application only.

27639-07B

\$449.95

Fits '06-'17 Dyna® (except FXDLS), '06-'15 Softail® EFI models (except '11-'15 CVO™) and '06-'07 Touring EFI models. Not compatible with cruise control.

B. SCREAMIN' EAGLE PRO HIGH-FLOW INTAKE MANIFOLD – 58MM THROTTLE BODY*

This manifold is cast and precision machined to provide an exact fit with Screamin' Eagle Pro Accessory cylinder heads and the Screamin' Eagle Pro 58mm EFI Throttle Body P/N 27639-07B. This manifold has intake runners which are .100" larger in diameter than all stock Twin Cam heads and early Screamin' Eagle performance cylinder heads. The intake port diameter in the cylinder heads should be 1.750", if not; an experienced engine builder can open the cylinder head ports to this diameter to ensure a smooth transition and airflow. Stock injectors can be reused for applications making up to 100 rear wheel horsepower, Screamin' Eagle Pro High-Flow Injectors P/N 27797-07 are recommended for engines producing greater than 100 rear wheel horsepower. All EFI-equipped models require ECM calibration (sold separately). For race application only.

29667-07

\$99.95

Fits '06-'17 Dyna (except FXDLS), '06-'15 Softail EFI models (except '11-'15 CVO) and '06-'07 Touring EFI models equipped with Screamin' Eagle Pro 58mm EFI Throttle Body P/N 27639-07B.

C. SCREAMIN' EAGLE PRO HIGH-FLOW INJECTOR KIT – 6.2 g/s*

Injectors provide fuel delivery at the rate of 6.2 grams/second, 59% more than the Original Equipment injectors. All models require ECM calibration (sold separately). For race application only.

27400002 \$179.9

Fits Twin Cam models equipped with Screamin' Eagle Pro 62mm EFI Throttle Body P/N 27300019A with High Flow Oval Port Intake Manifold P/N 27082-10 or Screamin' Eagle Pro 58mm Throttle Body P/N 27639-07B with High Flow Intake Manifold P/N 29667-07.

SCREAMIN' EAGLE PRO HIGH-FLOW INJECTOR KIT – 5.3 g/s* Injectors provide fuel delivery at the rate of 5.3 grams/second,

Injectors provide fuel delivery at the rate of 5.3 grams/second, 23% more than Original Equipment injectors. All models require ECM calibration (sold separately). For race application only.

27796-08 \$159.95

Fits models equipped with Screamin' Eagle 58mm Throttle Body P/N 27713-08 or Screamin' Eagle High Flow Oval Port Intake Manifold P/N 27300035.

SCREAMIN' EAGLE PRO HIGH-FLOW INJECTOR KIT – 4.9 g/s*

Injectors provide fuel delivery at the rate of 4.9 grams/second, 25% more than Original Equipment injectors. All models require ECM calibration (sold separately). For race application only.

27797-07 \$159.95

Fits Twin Cam models equipped with Screamin' Eagle 58mm EFI Throttle Body P/N 27639-07B or 62mm EFI Throttle Body P/N 27300019A.

*NOTICE: Installation of this kit requires jetting or recalibration for proper function. Failure to do so may cause a lean fuel condition which may result in engine damage.

Street legal and/or street compliant statements refer to product meeting 50-State emissions and noise standards in the United States.

The street legal and/or street compliant statements may not apply to markets outside of the United States.



A. SCREAMIN' EAGLE PRO HIGH-FLOW 58MM EFI THROTTLE BODY – CABLE OPERATED THROTTLE



B. SCREAMIN' EAGLE PRO HIGH-FLOW INTAKE MANIFOLD – 58MM THROTTLE BODY



C. SCREAMIN' EAGLE PRO HIGH-FLOW INJECTOR KIT (27797-07 SHOWN)

SCREAMIN' EAGLE (SE) & ORIGINAL EQUIPMENT (OE) FUEL INJECTOR IDENTIFICATION

Kit P/N	Flow Rate (Static) @ 400kPa	Application	Identification
27400002	6.2 g/s	SE 62mm Cable Drive SE 58mm Cable Drive	GM 12613412 printed on body of injector (opposite side of connector)
27796-08	5.3 g/s	SE 58mm w/Electronic Throttle Control (ETC*)	IWP029B printed on injector electrical connector, red band/gray connector
27797-07	4.9 g/s	SE 50mm Cable Drive (1P), SE 58mm Cable Drive (2P), '06-later Twin Cam (except ETC* models)	27654-06 printed on body of injector (opposite side of connector)
27609-01B	4.3 g/s	SE 43mm Dual Bore, OE 46mm Cable Drive (2P), OE 50mm / SE 58mm ETC*	IWP162 printed on injector electrical connector, white band/gray connector

27625-06	3.91 g/s	OE 46mm Cable Drive (2P) '06 Twin Cam	27625-06 printed on body of injector (opposite side of connector)
27709-06A	3.91 g/s	OE 46mm Cable Drive (2P) Late '06-later Twin Cam (except ETC* models)	27709-06/A printed on body of injector (opposite side of connector)

^{*}ETC-equipped models: '16-'17 Softail, '14-'15 FLSTNSE, '11-'12 FLSTSE, '13-'14 FXSBSE and '08-'17 Touring and Trike models.



D. SCREAMIN' EAGLE PRO SUPER BORE 51MM CV CARBURETOR KIT



E. SCREAMIN' EAGLE PRO HIGH-FLOW **INTAKE MANIFOLD -**51MM SUPER BORE CARBURETOR



H. SCREAMIN' EAGLE PRO BIG BORE INTAKE MANIFOLD

Builders Components

D. SCREAMIN' EAGLE® PRO SUPER BORE 51MM CV CARBURETOR KIT

This is the highest-flowing carburetor Screamin' Eagle® has ever tested. It will satisfy the flow need of the largest V-Twins. This Harley-Davidson® exclusive kit is complete with carb, higherflow air cleaner and mounting hardware. This is the largest CV-style carb available and has easy access to main and pilot jets without removing the bowl. Recommended for engines 95 cubic inch and larger. Uses stock throttle cables. The 51mm CV Carburetor is not cruise control compatible. For race application only.

27928-07A

Fits '99-'06 carbureted Twin Cam models. Requires separate purchase of Intake Manifold P/N 27927-07. (Not compatible with standard HTCC Heads, Harley-Davidson Air Cleaner Cover P/N 29754-01, 29598-00, 29599-00 or Screamin' Eagle Teardrop Air Cleaner P/N 29409-02.)

E. SCREAMIN' EAGLE PRO HIGH-FLOW INTAKE ••• MANIFOLD - 51MM SUPER BORE CARBURETOR

This manifold is designed for use with Screamin' Eagle Pro Super Bore 51mm CV Carburetor P/N 27926-02A (sold separately). Large manifold eliminates restrictions and is machined for precision alignment to Screamin' Eagle accessory cylinder head intake flange dimensions. For race application only.

Fits '99-'06 carbureted Twin Cam models. This manifold has intake runners which are .100" larger in diameter than all stock Twin Cam heads and early Screamin' Eagle performance cylinder heads. The intake port diameter in the cylinder heads should be 1.750", if not; an experienced engine builder can open the cylinder head ports to this diameter to ensure a smooth transition and air-flow. The intake flanges supplied in this kit will only fit cylinder heads machined for use with the stock symmetrical intake flanges (Original Equipment since MY06). All Screamin' Eagle performance cylinder heads (except Kompressor) with kit P/N extension of '06-later have a intake port diameter of 1.750" and are machined for use with symmetrical intake flanges.

27927-07

Fits '99-'06 carbureted Twin Cam models. This manifold has intake runners which are the same diameter as all stock Twin Cam heads and early Twin Cam performance heads. Install using stock intake flanges.

F. DYNOJET® KIT

•••

.....

A premium performance modification kit for models with Original Equipment CV carburetors. Works well with freebreathing intake and exhaust. For race application only.

Fits '00-'06 carbureted Twin Cam-equipped models.

G. SCREAMIN' EAGLE PRO BIG BORE 44MM CV CARBURETOR KIT

This carb kit is exclusive to Screamin' Eagle parts. The CV (constant velocity) design creates smooth air/fuel delivery for exceptional low- and mid-range power. The big 44mm bore allows this carb to feed even the most air hungry engine at high RPM. Easy-to-install with stock cables. Screamin' Eagle® Intake Manifold required for proper fitment. Separate purchase of Screamin' Eagle High-Flow Air Cleaner Kit is recommended for optimal performance. This 44mm CV carburetor is not cruise-control compatible. For race application only.

27934-99

Fits '90-'99 carbureted Evolution® 1340-equipped models, '99-'06 carbureted Twin Cam-equipped models and '88-'06 XL models.

H. SCREAMIN' EAGLE PRO BIG BORE INTAKE MANIFOLD

·//-

This intake manifold is required for use with the Screamin' Eagle 44mm CV and 45mm Flatslide Carburetors. Can also be used with 42mm Flatslide or your stock CV carburetor. For race application only.

29635-99

\$89.95

Fits '99-'06 Twin Cam-equipped models.

Street legal and/or street compliant statements refer to product meeting 50-State emissions and noise standards in the United States.

The street legal and/or street compliant statements may not apply to markets outside of the United States.

Notice: The prices appearing in this catalog are the manufacturer's suggested retail prices. Actual retail prices may vary.



G. SCREAMIN' EAGLE PRO BIG BORE 44MM CV CARBURETOR KIT

SCREAMIN' EAGLE® PRO TWIN CAM PERFORMANCE CAMS ***

FOR '99-'05 DYNA®, '00-'06 SOFTAIL® AND '99-'06 TOURING MODELS.

Kits include front and rear cams. Splined rear cam is included for exceptional load handling capability. Gaskets and bearings not included. Dealer installation is recommended and special tools are required for proper installation. Cam Installation Kit P/N 17045-99C (sold separately) includes all required gaskets, bearings and seals for proper installation. '99 models require splined Cam Sprocket P/N 25716-99 for installation. All EFI models require ECM calibration (Not available from Harley-Davidson for race applications). For race application only.

FOR '06-'17 DYNA, '07-'17 SOFTAIL AND '07-'16 TOURING MODELS.

Kits include front and rear cams. Splined rear cam is included for exceptional load handling capability. Gaskets and bearings not included. Dealer installation is recommended and special tools are required for proper installation. Cam Installation Kit P/N 17045-99C (sold separately) includes all required gaskets, bearings and seals for proper installation. All EFI models require ECM calibration (Not available from Harley-Davidson for race applications). For race application only.

In race applications, high-lift cams and stiff valve springs put extreme pressure on the engine's lifters and pushrods. At 7,000 RPM, instantaneous forces of up to 1200 lbs. can be experienced. This severe dynamic loading can lead to accelerated tappet wear. In these applications, we suggest installation of Screamin' Eagle® High-Capacity Tappets and periodic tappet inspection and replacement to maximize engine life.

SE-203 CAM KIT

Bolt-in performance cams designed to provide exceptional midrange torque. Installation does not require any headwork or performance valve springs and will work well with stock or mildly ported heads. Peak power occurs around 5500 RPM. Works well with displacements up to 96 cubic inches. For race application only.

SE-204 CAM KIT

This midrange torque bolt-in cam produces peak horsepower around 5800 RPM and installation does not require any headwork or performance valve springs. Should be used in conjunction with open intake and exhaust. For race application only.

SE-211 CAM KIT

This camshaft works great with 103" and larger engines with free-flowing intake and exhaust. This bolt-in camshaft works well with stock heads and high-compression pistons. It increases midrange torque and top-end power. For race application only.

SE-251 CAM KIT*

This camshaft is a high lift version of the SE-211 camshaft. As such, it works great with 103" and larger engines with free-flowing intake and exhaust. It can be used with stock heads updated with race springs and high-compression pistons to get even more torque than a SE-211 cam or couple it with any of the performance heads to realize the full power potential of this cam. For race application only.

SE-253 CAM KIT*

This high lift, torque cam is designed for larger displacement engines where increased midrange power is desired. This cam works well with increased compression and free-flowing intake and exhaust. For race application only.

SE-254E CAM KIT

This cam provides great low-end torque along with good midrange. A good "all-around" cam, the SE-254E is a good match for a Dyna®, Softail® or light Touring bike - Road King®, Street Glide® or Road Glide® Customwhen the aggressive rider desires a little more top-end horsepower. In a 0-60 sprint or 1/4 mile drag race, the SE-254E-equipped model would pull ahead of an identical model with a SE-255 cam. For race application only.

NOTE: Separate purchase of Cam Spacer Kit P/N 25928-06 is recommended for '06-'17 Dyna®, '07-'17 Softail® and '07-'16 Touring models. These kits contain five different spacers to achieve proper sprocket alignment. Individual spacers can be purchased separately.

SE-255 CAM KIT

The ultimate in torque cams, this cam offers substantial increase in low-end torque for engines up to 110 cubic inches with compression ratios up to 10 to 1. The low-end torque increases are great for heavy bikes or for the person who routinely shifts below 4500 RPM and wants the power available to pass without downshifting. The cam still makes peak power above 5000 RPM so people with lighter bikes will enjoy the torque increases without feeling like the bike runs out of air at higher engines speeds. These cams are used in the '07-later street compliant 103 Stage II Kits and the 110 Stage I Kits. Compression releases may be required depending on displacement and compression ratio. **For race application only.**

SE-257 CAM KIT*

This cam delivers high-end horsepower you will feel in the straightaway while maintaining decent midrange torque. This cam requires increased compression for optimum performance. Works well in conjunction with big bore or larger cylinders, forged high-compression pistons, performance heads and open intake and exhaust. For race application only.

SE-258 CAM KIT*

This higher power version of the SE-257 cam has been designed for high -compression big bore or larger cylinders and piston when used in conjunction with performance heads and open intake and exhaust. The later intake closing sacrifices some low-end torque to gain top-end power. The cam works great in cruiser bikes and provides an extra kick above 3000 RPM so hold on tight. For race application only.

SE-259E CAM KIT - EFI*

Developed specifically for throttle body EFI systems, this cam has a modern lobe design that allows for higher valve lifts for a given duration. A high-lift version of the SE-211 camshaft, this cam works great with 103" and larger engines with free-flowing intake and exhaust. It can be used with stock heads (updated with race springs) and high-compression pistons for even more torque than a SE-211 cam, or can be coupled with any of the performance heads to realize the full power potential. This cam is used in the 103" Stage III Race Kit. For race application only.

SE-585 CAM KIT*

This cam is a great match for riders of heavy Touring bikes looking for big torque at the low end. Just a quick downshift to fourth gear results in an effortless pass of that slow moving tractor-trailer ahead of you. This cam provides early on high torque at the low end of the RPM spectrum. A unique combination of lift, cam lobe duration and an enhanced cam profile ramp provides a performance boost you can feel. The cam's QRD (Quiet Ramp Design) delivers high torque throughout the RPM range while reducing valve train noise. For race application only.

SE-260 CAM KIT*

This cam is designed around large displacement and high RPM engines. This cam should be used with high-compression, performance heads and open intake and exhaust. This cam is used in the 103" and larger Stage IV Race Kits. It has the lift and duration necessary to take advantage of the 110+ and CNC ported heads. For race application only.

SE-263E CAM KIT - EFI*

Developed specifically for throttle body EFI systems, this cam has a modern lobe design that allows for higher valve lifts for a given duration. Overlap is reduced to improve part throttle drivability while maintaining great wide open throttle torque and power. This camshaft works well with 110" and larger engines. It should be used with high-compression performance heads and free-flowing intake and exhaust. For race applications only.

SE-266E CAM KIT - EFI*

Developed specifically for throttle body EFI systems, this cam has a modern lobe design that allows for higher valve lifts for a given duration. Overlap is reduced to improve part throttle drivability while maintaining great wide open throttle torque and power. This camshaft works well with 110" and larger engines. It should be used with high-compression performance heads and free-flowing intake and exhaust. This cam shaft is used in the 113" Stage IV Race Kit and SE120R engines. For race applications only.

RX-267 CAM KIT*

This Race Xtreme camshaft uses a very aggressive fullrace lobe design to maximize airflow into the engine. The aggressive ramp design opens and closes the valves quickly to maximize the valve open area and promotes maximum flow and power. These cams are not for the faint of heart or novice – they are for the serious racer with a desire to beat the competition. These cams are designed to work in concert with the Hurricane CNC Oval Ported cylinder heads, high-compression pistons, Oval Port High-Flow Intake Manifold, Screamin 'Eagle® 62mm Throttle Body with high-flow injectors and matching Velocity Stack. For race application only.

CAM SPECIFICATIONS

Description	'99-'05 Dyna [®] '00-'06 Softail [®] '99-'06 Touring	'06-'17 Dyna '07-'17 Softail '07-'16 Touring	Lift @ Valve Intake/Exhaust	Duration @ .053 Intake/Exhaust	Timing @ .053 Lift Open/Close	TDC Lift @ Valve Intake/Exhaust
Stock TC88, 95, 103	-	_	.484"/.484"	198°/222°	Intake: 12° ATDC/30° ABDC Exhaust: 38° BBDC/04° ATDC	0.041"/.102"
Stock TC 103 HO	-	See Service manual for specific P/N	.511"/511"	212°/233°	Intake: 02° BTDC/30° ABDC Exhaust: 43° BBDC/10° ATDC	.091"/.125"
SE-203 Midrange TQ	25937-99B \$329.95	-	.510"/.483"	234°/239°	Intake: 18° BTDC/36° ABDC Exhaust: 42° BBDC/17° ATDC	0.178"/.152"
SE-204 Midrange TQ	25149-00 \$329.95	25464-06 \$329.95	.508"/.508"	236°/240°	Intake: 22° BTDC/34° ABDC Exhaust: 52° BBDC/08° ATDC	0.208"/.129"
SE-211 Midrange TQ	25152-00 \$329.95	25465-06 \$329.95	.508"/.508"	248°/256°	Intake: 23° BTDC/45° ABDC Exhaust: 59° BBDC/17° ATDC	0.203"/.170"
SE-251* Midrange TQ	25121-03 \$329.95	-	.579"/.579"	244°/250°	Intake: 18° BTDC/46° ABDC Exhaust: 56° BBDC/14° ATDC	0.178"/.158"
SE-253* Midrange TQ	25376-03 \$329.95	-	.538"/.538"	240°/256°	Intake: 7° BTDC/53° ABDC Exhaust: 59° BBDC/17° ATDC	0.119"/.158"
SE-254E Midrange TQ	-	25503-10 \$329.95	.535"/.536"	224°/234°	Intake: 01° ATDC/43° ABDC Exhaust: 50° BBDC/04° ATDC	0.094"/.102"
SE-255 Low Speed TQ	-	25638-07 \$329.95	.556"/.556"	211°/235°	Intake: 6° BTDC/25° ABDC Exhaust: 48° BBDC/7° ATDC	0.130"/.116"
SE-257* Midrange HP	25155-00 \$329.95	_	.569"/.569"	252°/260°	Intake: 24° BTDC/48° ABDC Exhaust: 59° BBDC/21° ATDC	0.213"/.200"
SE-258* Hi Speed HP	25137-00 \$329.95	25474-06 \$329.95	.569"/.569"	258°/268°	Intake: 26° BTDC/52° ABDC Exhaust: 65° BBDC/23° ATDC	0.224"/.208"
SE-259E* Midrange HP	-	25482-10 \$329.95	.579"/.579"	246°/250°	Intake: 19° BTDC/47° ABDC Exhaust: 58° BBDC/12° ATDC	0.182"/.155"
SE-585* Midrange TQ	-	25400117 \$329.95	584"/.584"	234°/240°	Intake: 18° BTDC/36° ABDC Exhaust: 47° BBDC/13° ATDC	0.178"/.142"
SE-260* Hi Speed HP	25122-02 \$329.95	25475-06 \$329.95	.609"/.609"	263°/269°	Intake: 28° BTDC/55° ABDC Exhaust: 65° BBDC/24° ATDC	0.236"/.213"
SE-263E* Hi Speed HP	-	25483-10 \$329.95	.637"/.637"	254°/258°	Intake: 22° BTDC/53° ABDC Exhaust: 64° BBDC/15° ATDC	0.196"/.168"
SE-266E* Hi Speed HP	25400029 \$329.95	25494-10 \$329.95	.658"/.658"	262°/266°	Intake: 24° BTDC/58° ABDC Exhaust: 69° BBDC/17° ATDC	0.208"/.178"
RX-267* Hi Speed HP	-	25602-10 \$329.95	.660"/.660"	278°/282°	Intake: 31° BTDC/67° ABDC Exhaust: 76° BBDC/26° ATDC	0.257"/.231"

Theoretical based on rocker arm ratio of 1.65. Valve train components, operation temperature and tolerance stack-up will affect actual lifts.

*NOTICE: Requires use of Screamin' Eagle® Valve Spring Kit and appropriate Screamin Eagle Pushrods for installation and to ensure proper clearance. Failure to comply may result in engine damage.

NOTE: It is recommended that older models should have valve springs replaced over time as valve springs lose their tension over time and lose their ability to support appropriate valve spring tension especially when used at higher RPM's.

NOTE: Separate purchase of Cam Spacer Kit P/N 25928-06 is recommended for '06-'17 Dyna®, '07-'17 Softail® and '07-'16 Touring models. These kits contain five different spacers to achieve proper sprocket alignment. Individual spacers can be purchased separately.

Builders Components

A. SCREAMIN' EAGLE® RACE VALVE SPRING KIT*

This straight coil double spring Race Valve Spring Kit will allow the engine to rev to 7000 RPM and enable the use of higher lift cams. Complete kit includes springs, upper and lower collars and valve keys.

B

₿

18344-05 7mm dia. Valve Stems. **\$164.95** Fits '04-later XL and '05-'17 Twin Cam models with stock cylinder heads. Will not fit FXDLS, FLSS, FLSTFBS, CVO™ 103Cl and 110Cl models or models equipped with Screamin' Eagle® cylinder heads.

18281-02A 5/16" dia. Valve Stems. **\$164.95**Fits '99-'04 Twin Cam, all Evolution® 1340 and '86-'03 XL models. (not shown)

B. SCREAMIN' EAGLE PERFORMANCE VALVE SPRING KIT*

This performance Beehive-shaped Valve Spring Kit will permit the Sportster® engine to rev to 7000 RPM. The unique ovate wire yields increased performance from a compact spring design. The installed spring pressure is increased to 208 lbs, and allows a maximum lift of .590". Complete kit includes springs, upper collars and keepers and lower collars with integral valve seals.

18013-03AFits '04-later XL, XR and '05-'17 Twin Cam-equipped models.

Fits '04-later XL, XR and '05-'17 Twin Cam-equipped models Does not fit FXDLS, FLSS, FLSTFBS or Screamin' Eagle® Performance Heads with .3125" diameter valves.

Also available:

SCREAMIN' EAGLE VALVE SPRING SHIM KIT

This Valve Spring Shim Kit allows the engine builder to adjust spring pressure by combining various thickness shims. The kit is a great help when trying to obtain consistent spring pressure across all valves. Kit includes 12 shims (4 each: .015", .030", .060" thickness).

18226-03 \$11.95

Fits '04-later XL and '05-'17 Twin Cam models equipped with Valve Spring Kit P/N 18344-05. Also fits '99-'04 Twin Cam, all Evolution 1340 and '86-'03 XL models equipped with Valve Spring Kit P/N 18013-03A.

C. SCREAMIN' EAGLE BIG BORE HIGH-PERFORMANCE HEAD GASKET KIT

This multi-layered head gasket provides improved sealing for 3-7/8" Big Bore high-performance engines. Sold in pairs. For engines with compression ratios above 10.0:1, Screamin' Eagle High Tensile Cylinder Studs P/N 16505-01 are required.

16101-01 \$49.95

Fits '99-'17 Big Bore (3.875" bore) Twin Cam-equipped models. Does not fit FXDLS, FLSS, FLSTFBS, FXSE or Twin-Cooled™ models.

D. SCREAMIN' EAGLE HIGH TENSILE CYLINDER STUD KIT

This 8-piece High Tensile Cylinder Stud Kit is a must for the serious engine builder. The studs feature a unique thread design and enhanced material properties to withstand the forces of a high-compression engine.

16505-01 \$49.95

Fits '99-'17 Twin Cam-equipped models.

*NOTICE: Proper valve spring to rocker cover clearance must always be verified during installation of Screamin' Eagle® Valve Spring Kits. Failure to have adequate clearance may result in engine damage.

Street legal and/or street compliant statements refer to product meeting 50-State emissions and noise standards in the United States.

The street legal and/or street compliant statements may not apply to markets outside of the United States.

Notice: The prices appearing in this catalog are the manufacturer's suggested retail prices. Actual retail prices may vary.



A. SCREAMIN' EAGLE RACE VALVE SPRING KIT




B. SCREAMIN' EAGLE PERFORMANCE VALVE SPRING KIT

	Force at 1.800" Installed Height	Recommended Max Lift	Spring Force at Max Lift	RPM Range	Spring Type	Cam Application	Notes
18013-03A (7mm)	208	.585	380	0-6500	Ovate Beehive	SE-203, 204, 211, 253, 255, 258, 259E, 585	Used on SE XL, OE CNC Ported and SE Kompressor Twin Cam Heads.
18344-05 (7mm)	195	.660	520	0-7000	Double wound	SE-251, 260, 264, 263E, 266E	N/A
18281-02A	195	.660	520	0-7000	Double wound	SE-251, 260, 264, 263E, 266E, RX267	Used on SE MVA and SE 110+

SCREAMIN' EAGLE VALVE SPRING KIT CHART



C. SCREAMIN' EAGLE BIG-BORE HIGH-PERFORMANCE HEAD GASKET KIT




D. SCREAMIN' EAGLE "HIGH TENSILE" CYLINDER STUD KIT



E. SCREAMIN' EAGLE ROLLER ROCKER ARMS



F. SCREAMIN' EAGLE PRO ROCKER ARMS - 1.725:1 RATIO



G. SCREAMIN' EAGLE HIGH-CAPACITY TAPPETS



H. SCREAMIN' EAGLE TWIN CAM FORGED ROCKER SUPPORTS

Builders Components

E. SCREAMIN' EAGLE® ROLLER **ROCKER ARMS**

Unique roller-tip design increases strength and reduces valve stem side-loading and tip friction. Built to handle cams with up to .700" lift in high RPM application. Complete kit includes set of four.

17378-98 \$469.95

Fits '84-'99 Evolution® 1340-equipped models, '86-later XL and XR models and '99-'17 Twin Cam-equipped models. (Modification is required on Twin Cam rocker covers.)

F. SCREAMIN' EAGLE PRO ROCKER ARMS - 1.725:1 RATIO

Manufactured from the forging used for Original Equipment rocker arms for enhanced integrity, these Screamin' Eagle® Rocker Arms feature a lift ratio of 1.725:1 verses the stock ratio of 1.65. The larger ratio will increase valve opening to enhance power output on larger displacement engines. As with all performance products, these Rocker Arms should be installed by a qualified technician to ensure appropriate clearances between valves and pistons. Kit includes four rocker arms. For race application only.

17396-08 \$194.95

Fits '84-'99 Evolution 1340-equipped models, '86-later XL models and '99-'17 Twin Cam-equipped models.

G. SCREAMIN' EAGLE HIGH-CAPACITY TAPPETS*

This latest version of the Screamin' Eagle High-Capacity Tappet incorporates a special heat treatment on the bearing needles and axle. In addition to the already proven, 25% larger, high capacity needle bearings, this new heat treat technology increases material hardness and compressive strength, ultimately enabling the tappet to withstand the grueling engine speeds and high valve lift found in many performance engine configurations. The newest technology is identified with a

laser-etched "SE" on the axle of the tappet (shown in product image). Set of 4. 18572-13

Fits '99-'17 Twin Cam-equipped models and '00-later XL and XR models.

H. SCREAMIN' EAGLE TWIN CAM FORGED ROCKER SUPPORTS

Increased strength Rocker Supports will handle the increased loads from higher lift cams and higher RPM applications. This product keeps valve train geometry solid. Works with stock or roller rocker arms. Includes required hardware for installation.

17675-01B

\$159.95

Fits '99-'17 Twin Cam-equipped models.

*NOTE: In race applications, high-lift cams and stiff valve springs put extreme pressure on the engine's lifters and pushrods. At 7,000 RPM, instantaneous forces of up to 1200 lbs. can be experienced. This severe dynamic loading can lead to accelerated tappet wear. In these applications, we suggest installation of Screamin' Eagle® High-Capacity Tappets and periodic tappet inspection and replacement to maximize

Street legal and/or street compliant statements refer to product meeting 50-State emissions and noise standards in the United States.

The street legal and/or street compliant statements may not apply to markets outside of the United States.

Notice: The prices appearing in this catalog are the manufacturer's suggested retail prices. Actual retail prices may vary.

Builders Components

A. SCREAMIN' EAGLE® PREMIUM TAPERED **QUICK-INSTALL ADJUSTABLE PUSHRODS**

These premium pushrods are tapered for enhanced clearance at the cylinder head, allowing the use of higher lift cams. The one-piece chrome moly tube adds rigidity and durability and the threaded adjustment feature provides easy cam installation without removing the cylinder heads or rocker boxes. To simplify adjustment, the tube features six flats, with one flat marked with a large dot for tracking the adjustment. The threaded rod features 4 flats to reduce wrench swing. Each pushrod features the Screamin' Eagle logo and is marked for Intake or Exhaust. Kit includes 4 pushrods and required pushrod tubes.

Fits '99-'17 Twin Cam-equipped models.

17900032	With Gloss Black Covers.	\$189.95
18404-08	With Chrome Covers.	\$184.95

B. SCREAMIN' EAGLE PRO PERFECT FIT PUSHRODS*

₿

These one-piece tapered pushrods are stiffer than conventional pushrods and are lighter than adjustable pushrods. These are perfectly sized for the engine builder who knows what head and cam combination are being used. Four sizes to fit the most popular head and cam combinations. Refer to pages 76-77 for model-specific cam information. Sold in sets of 4.

Fits '99-'17 Twin Cam engines. Refer to application chart at the bottom of this page for applicable cylinder head and cam

18400-03	Original Equipment Length.	\$119.95
18401-03	+.030"	\$119.95
18402-03	- 030"	\$119 95



A. SCREAMIN' EAGLE PREMIUM TAPERED QUICK-INSTALL ADJUSTABLE PUSHRODS – GLOSS BLACK COVERS



A. SCREAMIN' EAGLE PREMIUM TAPERED QUICK-INSTALL ADJUSTABLE PUSHRODS -**CHROME COVERS**



Type	Ωf	Head	Instal	led

Type of Cam Installed	Original Equipment	CNC-Ported Factory Heads or Screamin' Eagle MVA Heads	Screamin' Eagle Kompressor Heads
Stock, SE-203, SE-204, SE-211, SE-253, SE-254E, SE-255	18400-03	18402-03	
SE-251, SE-257, SE-258, SE-259E, SE-585	18401-03	18400-03	18402-03
SE-260, SE-264, SE-263E	N/A	18401-03	N/A
RX-267, SE-266E	N/A		N/A

₿ ••**›**

*NOTE: Screamin' Eagle Adjustable or Perfect Fit Pushrods are required when installing Screamin' Eagle Twin Cam Cylinder Heads and SE-251, SE-257, SE-258 or SE-260 Camshafts.

*CAUTION: Proper valve spring to rocker cover clearance must always be verified during installation of Screamin' Eagle Valve Spring Kits. Failure to have adequate clearance may result in engine damage.

Street legal and/or street compliant statements refer to product meeting 50-State emissions and noise standards in the United States.


The street legal and/or street compliant statements may not apply to markets outside of the United States.



C. SCREAMIN' EAGLE HYDRAULIC CAM CHAIN TENSIONER AND HIGH-FLOW OIL PUMP UPGRADE KIT



D. SCREAMIN' EAGLE BILLET CAM SUPPORT PLATE WITH HIGH VOLUME OIL PUMP



E. S



E. SCREAMIN' EAGLE HIGH-PERFORMANCE INNER CAM BEARINGS

Builders Components

C. SCREAMIN' EAGLE® HYDRAULIC CAM CHAIN TENSIONER AND HIGH-FLOW OIL PUMP UPGRADE KIT

₽

This kit updates the cam chain of your Twin Cam 88® engine to the latest design, as featured on the Twin Cam 96™ engine. The billet cam support plate has been designed to allow the installation of the Twin Cam 96 hydraulic cam chain tensioner to Twin Cam 88-equipped models. These Hydraulic Cam Chain Tensioners will significantly outlast the spring loaded tensioners and are an ideal addition to an engine modified for improved performance. In addition, '02-'06 models utilize a Twin Cam 96 single row front roller chain and sprocket (included in kit). '99-'01 models use Original Equipment front silent chain and sprocket to retain the cam position sensor function. The kit includes an improved Screamin' Eagle® High-Flow Oil Pump that provides increased oil pressure at highoperating temperatures. This kit increases the oil supply by 23% and scavenging by 50% when compared to the '99-'05 Original Equipment oil pump and reduces operating temperature of bearings to improve bearing life.

25284-11 \$499.95

Fits '99-'05 Dyna®, '00-'06 Softail® and '99-'06 Touring models. Installation requires separate purchase of Spacer Kit P/N 25285-08, Cam Service Kit P/N 17045-99D and Drive Gear Retention Kit P/N 25566-06.

Also available:

₽

SCREAMIN' EAGLE CAM CHAIN TENSIONER SPACER KIT

Specifically designed for Hydraulic Cam Chain Tensioner Upgrade Kit P/N 25284-11. Kit includes an assortment of six different spacers. Spacers are required to space the cam sprocket to correct alignment with the mating pinion chain sprocket.

25285-08

Required for installation of Screamin' Eagle Hydraulic Cam Chain Tensioner Upgrade Kit P/N 25284-11.

D. SCREAMIN' EAGLE BILLET CAM SUPPORT PLATE | WITH HIGH VOLUME OIL PUMP

A great upgrade for any performance motor. The Billet Cam Support Plate is manufactured from billet aluminum with pressed-in bronze bushings and is pre-assembled with the crankshaft bushing and oil pressure relief valve. Aluminum is specified at 6061 billet plate, heat treated to T6 specifications with a surface-hardened anodized finish to provide superior strength, rigidity and durability. CNC-precision machining ensures precise dimensions and constant material thickness across the plate, enabling perfect alignment of cams and chains. Cam bushings are made from 660 bronze materials to provide enhanced wear resistance and to stand up to increased loads from the high lift cams common in large displacement motors. The improved Screamin' Eagle highflow oil pump provides higher pressure when the oil is hot to keep pressure drops to a minimum and increases the oil supply by 16% and the scavenging by 29% over the '06-'17 Original Equipment oil pump.

25282-11 \$429.9

Fits '06-'17 Dyna and '07-'17 Softail, and '07-'16 Touring and Trike models. Installation requires separate purchase of Cam Service Kit P/N 17045-99D and Drive Gear Retention Kit P/N 25566-06.

E. SCREAMIN' EAGLE HIGH-PERFORMANCE INNER CAM BEARINGS

High-performance Inner Cam Bearings are a smart upgrade when installing high-lift cams in a race bike. These bearings provide increased load capacity and extend the engine life in extreme racing conditions. Kit includes two bearings required to complete one Twin Cam engine.

24017-10 \$19.95 Fits '99-'05 Dyna, '00-'06 Softail and '99-'06 Touring models.

Fits '99-'05 Dyna, '00-'06 Softail and '99-'06 Touring models. **24018-10 \$19.95**

Fits '06-'17 Dyna, '07-'17 Softail and '07-'16 Touring and Trike models.

Street legal and/or street compliant statements refer to product meeting 50-State emissions and noise standards in the United States.

The street legal and/or street compliant statements may not apply to markets outside of the United States.

Builders Components

A. SCREAMIN' EAGLE® PRO HURRICANE CNC OVAL PORTED CYLINDER HEADS*

Engineered to maximize the track performance potential of the SE12OR race-engine, these Hurricane Cylinder Heads are ready to complete your Race Xtreme conversion. These black-highlighted cylinder heads have been meticulously CNC-machined for efficient air flow and the machined raised oval intake ports allow a straighter shot into the combustion chamber. The heads feature large 2.175" intake and 1.635" exhaust valves that are held in check with a set of Screamin' Eagle® Race Valve Springs with Titanium upper collars that allow use of cams with up to .660" valve lift. All EFI models require ECM calibration (priced separately). For race application only.

17799-11 Black Highlighted. **\$1,599.95** Fits '06-'17 Twin-Cam engines equipped with Oval Port High-Flow Intake Manifold P/N 27082-10 or 27300035. Does not fit Twin-Cooled™ models. Requires Rocker Box clearance machining for valve springs.

B. SCREAMIN' EAGLE PRO MAXIMUM VELOCITY AREA (MVA) CYLINDER HEADS – CNC PORTED*

The most advanced Twin Cam performance cylinder head design available. Screamin' Eagle CNC Ported Maximum Velocity Area (MVA) cylinder heads create power across the entire RPM range by maximizing velocity through the intake ports. Increased air speed velocity through the ports is achieved by "right sizing" port volume at 98cc, lowering the port roof, and by precision-machining the shape of the port to complement the giant 2.120" intake valves. Screamin' Eagle CNC-Ported MVA Cylinder Heads conquer a unique engineering challenge and provide the highest possible torque and acceleration at any RPM. MVA Heads will boost the punch of a 103" engine. When paired with high lift cams, MVA Heads can give a 110" or 113" motor everything it needs to achieve new levels of performance. Countless hours of dyno testing resulted in a 95cc combustion chamber that performs in perfect balance with the port size and shape and reduced detonation. MVA Heads feature Screamin' Eagle Race Springs that permit the use of high lift cams (up to .660") and are machined to accept automatic compression releases (sold separately) for easier starting. MVA Heads are manufactured and assembled at Harley-Davidson's world class engine factory in Milwaukee, ensuring every set is made to exact tolerances. All EFI Models require ECM calibration (priced separately). For race applications only.

16925-11 Black Highlighted. \$1,399.95 Fits '99-'17 Twin Cam equipped models (except Twin-Cooled models), '99-'05 models require separate purchase of (2) Intake Seal Flanges P/N 26993-06. Requires Rocker Box clearance machining for valve springs.



A. SCREAMIN' EAGLE PRO HURRICANE CNC OVAL PORTED CYLINDER HEADS –
BLACK HIGHLIGHTED



NOTICE: Screamin' Eagle® Adjustable or Perfect Fit Pushrods are required for installation.

*NOTE: See matrix on page 86 for recommended cylinder head/piston combination.



C. SCREAMIN' EAGLE PRO CNC PORTED FACTORY CYLINDER HEADS WITH VALVE UPGRADE

Screamin' Eagle Cylinder Head Type

	Hurricane	MVA	CNC Factory	Kompressor/OE
Lift (in.)	SCFM	SCFM	SCFM	SCFM
0	0	0	0	0
0.1	60	65	66	61
0.2	134	134	124	121
0.3	202	194	200	174
0.4	265	246	244	192
0.5	313	279	256	197
0.55	328	284	254	199
0.6	336	290	-	-
0.65	345	295	-	-

INTAKE PORT FLOW AS A FUNCTION OF VALVE LIFT

TWIN CAM 83

Builders Components

C. SCREAMIN' EAGLE® PRO CNC PORTED FACTORY HEADS WITH VALVE UPGRADE

A cost-effective alternative for upgrading the performance of your bike. The intake and exhaust ports are meticulously machined to smooth the surfaces, enhancing the flow characteristics of air and fuel to provide enhanced performance. But it doesn't stop there; oversized (1.875") stainless steel intake valves and stock (1.575") stainless steel exhaust valves rest in reshaped valve seats that improve flow rates. The combustion chambers have been machined to smooth the surface and feature a blended radius on the bathtub's edge to reduce detonation by eliminating hot spots and promoting improved combustion. The head gasket surface has been milled to maintain stock combustion chamber volume, which results in stock compression when used with Original Equipment pistons. Compression can be increased with the installation of matched Screamin' Eagle® high compression pistons. Heads are assembled with high performance valve springs that support cams with lift up to .585". Heads are machined and threaded to simplify installation of Automatic Compression Release (sold separately). All EFI models require ECM calibration (priced separately). For race application only.

16500208 Complete Head Kit. \$999.9 Fits '14-'16 FLHTCU, FLHTCUL, FLHTK, FLHTKL and FLTRU models equipped with Twin-Cooled™ engines.

16500013A Complete Head Kit. **\$999.95** Fits '99-'17 Twin Cam-equipped models. '99-'05 models require separate purchase of (2) Intake Flanges P/N 26993-06. Does not fit FXDLS, FLSS, FLSTBS, FXSE or Twin-Cooled equipped models.

NOTICE: Screamin' Eagle[®] Adjustable or Perfect Fit Pushrods are required for installation.

BIG BORE BOLT-ON CYLINDERS

When it comes to increasing engine power, there is no substitute for more cubic inches. With efficient filling of the air/fuel mixture, the bigger the displacement, the more power your engine can produce. In the past, the only way to increase the bore of your 103 or 110 cubic inch Twin Cam V-Twin motor was to tear down the motor and re-bore the engine cases to fit larger bore cylinder spigots. It was a labor-intensive – and expensive – process.

The Screamin' Eagle team has engineered a Big Bore Cylinder and Piston package that increase the internal bore without increasing the outside diameter of the cylinder spigot. The cylinder slips into the existing case bore without modification.

HIGH-STRENGTH CYLINDER LINERS ARE MACHINED TO SLIP INTO THE STOCK CASE OPENING



A. SCREAMIN' EAGLE® PRO 4.125" BIG BORE BOLT-ON CYLINDER AND PISTON KIT – CVO™ 110CI TO 117CI

Racers can take their model's Original Equipment 110 cubic inch motor to a full 117 cubic inches without removing the engine from the chassis. The Screamin' Eagle team has engineered a 4.125" Big Bore Cylinder and Piston package that increase the internal bore from 4.0" to 4.125", without increasing the outside diameter of the cylinder spigot. The cylinder slips into the existing case bore without modification. Have you already installed a CVO™ Stage III performance kit on your CVO 110 Twin Cam motor? If so, you can retain that performance investment and combine those components with this kit. This kit will add a whopping 7 cubic inches of displacement for more torque throughout the RPM range. The kit includes front and rear cylinders, system-matched pistons with rings, and cylinder head gaskets. All EFI models require ECM calibration (priced separately). For race application only.

Fits '07-'17 CVO 110Cl models. Also fits '16-'17 110Cl FLSS, FLSTFBS and FXDLS models. Requires custom tuning to your specific application.

92500051	Granite Highlighted.	\$1,299.95
92500050	Black Highlighted.	\$1,299.95

Street legal and/or street compliant statements refer to product meeting 50-State emissions and noise standards in the United States.

The street legal and/or street compliant statements may not apply to markets outside of the United States.



A. SCREAMIN' EAGLE PRO 4.125" BIG BORE BOLT-ON CYLINDER AND PISTON KIT – CVO 110CI TO 117CI



B. SCREAMIN' EAGLE PRO 4" BIG BORE BOLT-ON CYLINDER AND PISTON KIT - 96/103CI TO 110CI



C. SCREAMIN' EAGLE PRO 4.060" BIGGER-BORE CYLINDER KIT



D. SCREAMIN' EAGLE 3-7/8" BIG-BORE CYLINDER KIT

Builders Components

B. SCREAMIN' EAGLE® PRO 4" BIG BORE BOLT-ON CYLINDER AND PISTON KIT - 96/103CI TO 110CI

Take your 96 or 103 cubic inch motor to a full 110 cubic inches without removing the engine from the chassis. The Screamin' Eagle team has engineered a 4" Big Bore Cylinder and Piston package that increase the internal bore from 3-7/8" to 4", without increasing the outside diameter of the cylinder spigot. The cylinder slips into the existing case bore without modification. Have you already installed a Stage III or Stage IV performance kit on your 103 Twin Cam motor? This kit will add a whopping 7 cubic inches of displacement for more torque throughout the RPM range. The kit includes front and rear cylinders, system-matched pistons with rings, and top head gaskets. All EFI models require ECM calibration (priced separately). For race application only.

92500039 Black Highlighted.

\$1,195.95 Fits '07-'17 Twin Cam models with 4-3/8" stroke flywheel. Cannot be installed on CVO™ 110, FXDLS, FLSS or FLSTFBS 110 models or models with engine cases that have been machined to accept large-bore cylinders. Twin-Cooled™ models require separate purchase of model-specific head

C. SCREAMIN' EAGLE PRO 4.060" **BIGGER-BORE CYLINDER KIT**

gaskets.

•••

These 4.060 inch Bigger Bore cylinders increase the displacement of a Twin Cam engine to 1856cc's (113"/1.9 Liter) (Twin Cam 88® engines also require Screamin Eagle® Pro Stroker Flywheel and Rod Assembly). Cylinders are factory-honed to accept standard bore size 4.060" pistons. Cylinder spigot is machined for cylinder-to-cylinder clearance for this large displacement application. Installation requires crankcase machining by a qualified machinist. Dealer installation is recommended. Kit includes front and rear cylinders and required gaskets. All EFI models require ECM calibration (priced separately). For race application only.

16550-04C Black Highlighted. (pair) Fits '99-'17 Twin Cam-equipped models (except FXDLS, FLSS, FLSTFBS or Twin-Cooled models). Cannot be installed on 110Cl CVO models, or any Twin Cam model previously upgraded to a 110Cl motor. Requires crankcase modifications or separate purchase of SE Pro Crankcase P/N 24601-10 or 24400001A.

D. SCREAMIN' EAGLE 3-7/8" BIG-BORE CYLINDER KIT

₿

Bigger is better. This kit increases displacement of the Twin Cam 88 (1450) to 95 cubic inches (1550) or 103 cubic inches (1690) when used with Screamin' Eagle Stroker Flywheel and Rod Assembly. Also can be used with Twin Cam 96™ (1584) models to produce 103 cubic inches (1690) with stock flywheels. These cylinders require no crankcase machining and are finished honed for standard size 3-7/8" pistons. Use with flat-top, high-compression or Stroker pistons. All EFI models require ECM calibration (priced separately).

Fits '99-'17 Twin Cam 88 or 96CI-equipped models.

16500045A	Black Non-Highlighted. (pair)	\$299.95
16546-99A	Black Highlighted. (pair)	\$299.95
16549-99A	Silver Highlighted. (pair)	\$349.95

Street legal and/or street compliant statements refer to product meeting 50-State emissions and noise standards in the United States.

The street legal and/or street compliant statements may not apply to markets outside of the United States.

Builders Components

A. SCREAMIN' EAGLE® PRO HIGH COMPRESSION PISTONS – TWIN-COOLED™ HEADS*

Designed for use with the unique combustion chamber of the Original Equipment or Factory CNC-Ported Heads for Twin-Cooled™ 103CI models, these pistons deliver impressive performance gains. The liquid-cooled exhaust valves reduce the chance of detonation and allow the engine to take advantage of higher compression ratios. Forged from high-strength aluminum, these 10.75:1 (Original Equipment) or 11.0:1 (CNC Ported) ratio pistons feature nickel-plated surfaces for enhanced durability and special coated skirting for improved wear-resistance. These pistons include Titanium SST rings to withstand the stresses seen in racing. Complete kit includes pistons, rings, wrist pins and clips. All EFI models require ECM calibration (priced separately). For race application only.

Fits '14-'16 FLHTCU, FLHTCUL, FLHTKI, FLHTKL, FLTRU and FLHTCUTG models with 103Cl Twin-Cooled engines.

27000007 3.875" (Standard Bore).

\$329.95

NOTE: High-Compression Piston applications require installation of appropriate compression release in cylinder heads.



A. SCREAMIN' EAGLE PRO HIGH COMPRESSION PISTONS - TWIN-COOLED HEADS

Displacement Calculation:

 π x r^2 x stroke x 2 cylinders Where π = 3.14, and r = (bore diameter/2)

Cylinder Head/Piston Combination Compression Ratio Chart

where $\pi = 3.14$	4, and r = (bore diameter/2)	Cylinder fready Fiscon Combination Compression Ratio Chart				
Displacement	Piston Type	Original Equipment and CNC-Ported Factory Cylinder Heads	Kompressor Heads	CVO™ Stock Head and CNC Ported MVA	Hurricane Heads	
	SE Cast Big Bore Flat-Top Pistons P/N 22851-99A	9.4:1	10:1	N.A.	N.A.	
95CI	SE Cast High-Compression Pistons for stock TC 88® heads only P/N 22661-99A	10.25:1	N.A.	N.A.	N.A.	
	SE Forged High-Compression Pistons P/N 22868-00A	9.6:1	10.5:1	N.A.	N.A.	
96CI	Original Equipment	9.2:1	10.3:1	N.A.	N.A.	
9001	Опуппа Ефирппен	9.2.1	10.5.1	N.A.	IV.A.	
	SE Cast Flat-Top Stroker Pistons P/N 21966-07	10:1	10.5:1	N.A.	N.A.	
	SE Forged Flat-Top Stroker Pistons P/N 22942-00A	10:1	10.5:1	9:1	N.A.	
	SE Forged High-Compression Pistons for stock TC 96™ heads or Kompressor Heads P/N 22144-08B	10.5:1	11:1	N.A.	N.A.	
103Cl	SE Forged Stroker Pistons for CVO™ 110 or CNC Ported MVA Heads P/N 22137-08B	N.A.	N.A.	10.5:1	N.A.	
	SE Forged Race High-Compression Pistons for CVO 110 or CNC Ported MVA Heads P/N 21928-08A	N.A.	N.A.	11.1	N.A.	
	SE High Compression Pistons – Twin-Cooled P/N 27000007	11.25:1	N.A.	N.A.	N.A.	
	Original Equipment (CVO)	N.A.	N.A.	9.3:1	N.A.	
110CI	SE Forged High-Compression Pistons for CVO 110 or CNC Ported MVA Heads P/N 22502-07	N.A.	N.A.	10.5:1	N.A.	
113CI	SE Forged High-Compression Pistons for CVO 110 or CNC Ported MVA Heads P/N 22571-07B	N.A.	N.A.	10.5:1	N.A.	
11361	SE Forged Race High-Compression Pistons for CVO 110 or CNC Ported MVA Heads P/N 21915-08A	N.A.	N.A.	11.1	N.A.	
120CI	SE Pro Twin Cam Forged Piston Kit for 4-5/8" Stroke P/N 22574-10	N.A.	N.A.	10.5:1	10.5:1	
12001	SE Pro Twin Cam Forged Piston Kit for 4-5/8" Stroke P/N 21900001	N.A.	N.A.	12.1	12:1	

[&]quot;N.A." denotes not applicable - these combinations are not recommended



B. SCREAMIN' EAGLE PRO TWIN CAM FORGED 12:1 COMPRESSION PISTON KIT*



C. SCREAMIN' EAGLE PRO TWIN CAM FORGED 11.1:1 COMPRESSION PISTON KIT FOR MVA, 110+ OR ACR PERFORMANCE CYLINDER HEADS – 4.060" AND 3-7/8"



- D. SCREAMIN' EAGLE PRO TWIN CAM FORGED 10.5:1 COMPRESSION PISTON KIT FOR MVA, 110+ OR ACR PERFORMANCE CYLINDER HEADS – 4.060" AND 3-7/8"
- *NOTE: See matrix on page 86 for recommended cylinder head/piston combinations.
- *Recalibration is required for proper installation. See Dealer for details. Labor cost not included.
- *NOTICE: Always check piston-to-valve clearance with modified dome pistons and non-stock cam shafts.

NOTE: High-Compression Piston applications require installation of appropriate compression release in cylinder heads.

SCREAMIN' EAGLE PRO TWIN CAM PISTON KITS

•••

TWIN CAM 87

Builders Components

B. SCREAMIN' EAGLE® PRO TWIN CAM FORGED 12:1 COMPRESSION PISTON KIT*

These race-only ultra-high-compression pistons squeeze every bit of power out of the 120R engine. Forged from high-strength aluminum, these 12.0:1 compression pistons feature nickel-plated surfaces for enhanced durability, and a special Teflon® coating for improved wear resistance required in racing applications. Theses pistons include state-of-the-art Titanium SST rings to withstand the stresses seen in racing. Designed to work with the 4-5/8" Stroker Flywheel only, this complete kit includes pistons, rings, wrist pins and clips. All EFI models require ECM calibration (priced separately). For race application only.

Fits '06-'17 Dyna® (except FXDLS), '07-'17 Softail® (except FLSS, FLSTFBS and FXSE), and '07-'16 Touring models equipped with 4.060" cylinders and 4-5/8" Stroker Flywheels. Does not fit Twin-Cooled™ models.

21900001	4.060" (Standard Bore).	\$349.95
21900002	4.060" (+.010 o/s).	\$349.95

C. SCREAMIN' EAGLE PRO TWIN CAM FORGED 11.1:1 *** COMPRESSION PISTON KIT FOR MVA, 110+ OR ACR PERFORMANCE CYLINDER HEADS – 4.060" & 3-7/8"*

These 11.1:1 High-Compression Pistons are forged from light-weight aluminum for maximum strength. The piston top dome is designed to match specifically with the combustion chamber to provide additional performance over other piston designs. Pistons are electroless-nickel coated for increased durability and the piston skirts feature a unique black coating for improved wear-resistance, better fit and reduced noise. Complete kit includes pistons, rings, wrist pins and clips. All EFI models require ECM calibration (priced separately). For race application only.

Fits '99-'17 Twin Cam models equipped with 4.060" cylinders and Screamin' Eagle® MVA, 110+ or ACR Performance Cylinder Heads. '99-'06 models also require appropriate Screamin' Eagle 4-3/8" Stroker Flywheel and Rod Assembly. Does not fit FXDLS, FLSS, FLSTFBS, FXSE, CVO™ or Twin-Cooled models.

21915-08A	4.060" Standard Bore, SST Rings.	\$319.95
21914-08A	4.060" Bore, +.010 o/s, SST Rings.	\$395.95

Fits '99-'17 Twin Cam models equipped with 3-7/8" cylinders and Screamin' Eagle MVA, 110+ or ACR Performance Cylinder Heads. '99-'06 models also require appropriate Screamin' Eagle 4-3/8" Stroker Flywheel and Rod Assembly. Does not fit FXDLS, FLSS, FLSTFBS, FXSE, Twin-Cooled or CVO models.

21928-08A	3.875" Standard Bore.	\$319.95
21916-08A	3.875" Bore + 010 o/s SST Rings	\$319.95

D. SCREAMIN' EAGLE PRO TWIN CAM FORGED 10.5:1 **/X** COMPRESSION PISTON KIT FOR MVA, 110+ OR ACR PERFORMANCE CYLINDER HEADS – 4.060" & 3.7/8"*

Made from high-strength forged aluminum, these high-compression big bore pistons are designed to match the combustion chamber of the Screamin' Eagle® Pro MVA, 110+ and ACR Performance Cylinder Heads. The resulting compression ratio of 10.5:1 provides maximum power from this combination. Piston skirts feature a unique black coating for improved wear-resistance, better fit and reduced noise. Complete kit includes pistons, rings, wrist pins and clips. All EFI models require ECM calibration (priced separately). For race application only.

Fits '99-'17 Twin Cam models equipped with 4.060" cylinders and Screamin' Eagle MVA, 110+ or ACR Performance Cylinder Heads. '99-'06 models also require appropriate Screamin' Eagle 4-3/8" Stroker Flywheel and Rod Assembly. Does not fit FXDLS, FLSS, FLSTFBS, FXSE, CVO or Twin-Cooled models.

225/1-U/B	4.060" Standard Bore, SST Rings.	\$319.95
22575-07B	4.060" Bore, +.010 o/s, SST Rings.	\$319.95

Fits '99-'17 Twin Cam models equipped with 3-7/8" cylinders and Screamin' Eagle MVA, 110+ or ACR Performance Cylinder Heads. '99-'06 models also require appropriate Screamin' Eagle 4-3/8" Stroker Flywheel and Rod Assembly. Does not fit FXDLS, FLSS, FLSTFBS, FXSE or Twin-Cooled models.

22137-08B	3.875" Standard Bore, SST Rings.	\$299.95
22141-08B	3.875" Bore, +.010 o/s, SST Rings.	\$299.95

Builders Components

A. SCREAMIN' EAGLE® PRO TWIN CAM FORGED HIGH-COMPRESSION PISTONS FOR MVA, CVO™ 110, ACR PERFORMANCE OR 110+ CYLINDER HEADS – 4.000"*

Bump torque and horsepower on your 110" Twin Cam power train with the addition of high-compression pistons. Developed for the 110" Race Kit, these pistons increase the compression ratio to 10.5:1. Forged from high-strength aluminum, the pistons are precision-machined, and feature coated skirts for a tight-tolerance fit and quieter operation. All EFI models require ECM calibration (priced separately). For race application only.

Fits '07-'17 Twin Cam models equipped with 4.000" cylinders and Screamin' Eagle® MVA, CVO™ 110, ACR Performance or 110+ Cylinder heads.

22502-07B	4.000" Standard Bore.	\$349.95
22503-07B	4.000" Bore, +.010 o/s.	\$359.95

B. SCREAMIN' EAGLE PRO TWIN CAM FORGED PISTON KIT FOR 4-5/8" STROKE – 4.060"*

Forged from high-strength aluminum, these 10.5 to 1 ratio pistons feature nickel-plated surfaces for enhanced durability and a special Teflon® coating for improved wear-resistance required for racing applications. These pistons include Titanium SST rings to withstand the stresses seen in racing. Complete kit includes pistons, rings, wrist pins and clips. All EFI models require ECM calibration (priced separately). For race application only.

Fits '06-'17 Dyna® (except FXDLS), '07-'17 Softail® (except FLSS, FLSTFBS and FXSE) and '07-'16 Touring models equipped with 4.060 cylinders, 4-5/8" Flywheel and Rod assembly, 110+ Cylinder Heads, MVA Cylinder Heads or ACR Performance Cylinder Heads. Does not fit Twin-Cooled™ models.

22574-10	4.060" Standard Bore.	\$319.95
22576-10	4.060" Bore, +.010 o/s.	\$319.95

C. SCREAMIN' EAGLE PRO TWIN CAM FORGED FLAT-TOP STROKER PISTONS – 3-7/8"*

Designed for use with 4-3/8" stroke engines, these 3-7/8" forged pistons can be combined with different heads depending on your horsepower and torque requirements. Kit includes pistons, rings, pins and clips. All EFI models require ECM calibration (priced separately). For race application only.

Fits '99-'17 Twin Cam models equipped with 3-7/8" cylinders. '99-'06 models also require Screamin' Eagle 4-3/8" Stroker Flywheel and Rod Assembly. Does not fit FXDLS, FLSS, FLSTFBS, FXSE, Twin-Cooled or CVO models.

22942-00A	3.875" Standard Bore.	\$309.95
22944-00A	3.875" Bore, +.010" o/s.	\$309.95

D. SCREAMIN' EAGLE PRO TWIN CAM HIGH-COMPRESSION FORGED PISTONS FOR STOCK CYLINDER HEADS – 3-7/8"*

When combined with stock cylinder heads and 4-3/8" stroke flywheels, these forged 3-7/8" pistons boost the compression ratio of your 3-7/8" big bore cylinder set-up. The combination results in a compression ratio of 10.5:1. Piston skirts feature a unique black coating for improved wear-resistance, better fit and reduced noise. These pistons include Titanium SST rings to withstand the stresses seen in racing. Complete kit includes pistons, rings, wrist pins and clips. All EFI models require ECM calibration (priced separately). For race application only.

Fits '07-'17 Twin Cam models equipped with 3-7/8" cylinders and 4-3/8" stroke flywheels. Does not fit FXDLS, FLSS, FLSTFBS, FXSE or Twin-Cooled models.

22144-08B	3.875" Standard Bore.	\$299.95
22143-08B	3.875" Bore, +.010 o/s.	\$299.95



A. SCREAMIN' EAGLE PRO TWIN CAM FORGED HIGH-COMPRESSION PISTONS FOR MVA, CVO 110, ACR PERFORMANCE OR 110+ CYLINDER HEADS – 4.000"

B. SCREAMIN' EAGLE PRO TWIN CAM FORGED PISTON KIT FOR 4-5/8" STROKE – 4.060"



C. SCREAMIN' EAGLE PRO TWIN CAM FORGED FLAT-TOP STROKER PISTONS – 3-7/8"

D. SCREAMIN' EAGLE PRO TWIN CAM HIGH-COMPRESSION FORGED PISTONS FOR STOCK CYLINDER HEADS – 3-7/8"

NOTE: High-Compression Piston applications require installation of appropriate compression release in cylinder heads.

^{*}NOTE: See matrix on page 86 for recommended cylinder head/piston combinations.

^{*}Recalibration is required for proper installation. See Dealer for details. Labor cost not included.

^{*}NOTICE: Always check piston-to-valve clearance with modified dome pistons and non-stock cam shafts.

Builders Components

E. SCREAMIN' EAGLE® PRO TWIN CAM CAST FLAT TOP STROKER PISTONS - 3-7/8"*

Flat-Top Cast Pistons are designed for use with 3-7/8" cylinders. Kit includes rings, clips and pins. All EFI models require ECM calibration (priced separately). For race appli-

Fits '07-'17 Twin Cam models (except FXDLS, FLSS and FLSTFBS) equipped with 3-7/8" cylinders.

21966-07	3.875" Standard Bore.	\$199.95
21968-07	3.875" Bore. +.010 o/s.	\$199.95

F. SCREAMIN' EAGLE PRO TWIN CAM HIGH-COMPRESSION FORGED PISTON KITS* - 3-7/8"

These pistons have been designed to be used with our Twin Cam Performance Heads and can also be used with stock cylinder heads. These pistons are forged for higher RPM capability than cast pistons and come complete with rings, wrist pins and clips. These pistons cannot be used in Stroker applications. All EFI models require ECM calibration (priced separately). For race application only.

Fits '99-'06 Twin Cam 1550 models equipped with 3-7/8" cylinders with 4 inch flywheel stroke.

22868-00A	3.875" Standard Bore.	\$299.95
22870-00A	3.875" Bore, +.010" o/s.	\$299.95

G. SCREAMIN' EAGLE PRO TWIN CAM HIGH-COMPRESSION CAST PISTON KITS* - 3-7/8"

These high-compression 10.25:1 cast pistons are designed for use in a Twin Cam engine equipped with stock cylinder heads and 3-7/8" cylinders (1550). Piston kit includes rings, clips and pins. All EFI models require ECM calibration (priced separately). For race application only.

Fits '99-'06 Twin Cam 1550 models equipped with 3-7/8' cylinders.

22661-99A	3.875" Standard Bore.	\$199.95
22179-99A	3.875" Bore, +.010" o/s.	\$199.95

NOTICE: Cast pistons should not be used when engine speed is expected to exceed 6200RPM. Failure to comply may result in engine damage.

H. SCREAMIN' EAGLE PRO TWIN CAM BIG BORE FLAT-TOP CAST PISTON KITS* - 3-7/8"

These Flat-Top Cast Pistons are designed for use with 3-7/8" Big Bore performance cylinders (1550). Kit includes rings, clips and pins. All EFI models require ECM calibration (priced separately). For race application only.

Fits '99-'06 Twin Cam 1550 models equipped with 3-7/8" cylinders.

22851-99A	3.875" Standard Bore.	\$199.95
22853-99A	3.875" Bore, +.010" o/s.	\$199.95

NOTICE: Cast pistons should not be used when engine speed is expected to exceed 6200RPM. Failure to comply may result in engine damage.









G. SCREAMIN' EAGLE PRO TWIN CAM **HIGH-COMPRESSION CAST PISTON** KITS - 3-7/8"



NOTE: High-Compression Piston applications require installation of appropriate compression release in cylinder heads.

**

*NOTE: See matrix on page 86 for recommended

*NOTICE: Always check piston-to-valve clearance with modified dome pistons and non-stock cam shafts.

^{*}Recalibration is required for proper installation. See Dealer for details. Labor cost not included.

Builders Components

A. SCREAMIN' EAGLE® PRO STROKER FLYWHEEL AND ROD ASSEMBLY – 4-3/8"

These Stroker flywheels provide 103 or 113 cubic inches of raw power for your Twin Cam engine by increasing your stock stroke from 4.0" to 4-3/8" and adding the appropriate pistons and cylinders. The flywheels and rods are made from high-strength forgings. The assembly makes use of the Original Equipment (straight press) crankpin and bearings, which mean you get proven durability. Stroker installation requires Big Bore Stroker Pistons and Big Bore Cylinders. All EFI models require ECM calibration (priced separately).

23703-02A 4-3/8" Stroke. \$1,299.95
Fits '00-'06 Softail® models. '03-'06 models require the installation of Bearing Assembly P/N 24004-03B. (shown)

23600-00A 4-3/8" Stroke. \$1,299.95
Fits '99-'05 Dyna® and '99-'06 Touring models.
'03-'06 models require the installation of Bearing
Assembly P/N 24004-03B. (shown)

23601-05A 4-3/8" Stroke. **\$1,299.95**Fits '06-'17 Dyna and '07-'16 Touring models. Works with Piston Kits P/N 21915-08A, 21914-08A, 21928-08A, 21916-08A, 22571-07A, 22575-07A, 22137-08A, 22141-08A, 22942-00, 22944-00, 22144-08A, 22143-08A. '03-'06 models require installation of Bearing Assembly P/N 24004-03B.

SCREAMIN' EAGLE PRO STROKER FLYWHEEL AND ROD ASSEMBLY – 4-5/8"

The flywheels and rods are manufactured from high strength forgings, fully-machined to their final shape and balanced for smooth operation. All EFI models require ECM calibration (priced separately).

24100004A 4-5/8" Stroke. \$1,299.95
Fits '07-'17 Softail models (except FLSS, FLSTBS and FXSE). '07-'11 Softail models (except FXCW and FXCWC) require separate purchase of Screamin Eagle® Big Twin Compensator P/N 40274-08A.

23893-10A 4-5/8" Stroke. \$1,299.95 Fits '06-'17 Dyna (except FXDLS) and '07-'16 Touring models. '06-'11 Dyna and '07-'10 Touring models require separate purchase of Screamin' Eagle Big Twin Compensator P/N 42200064. '03-'06 models require the installation of Bearing Assembly P/N 24004-03B. Does not fit Twin-Cooled™ models.

B. SCREAMIN' EAGLE PRO STROKER FLYWHEEL AND ROD ASSEMBLY - 4-3/8"

This 4-3/8" stroker flywheel assembly can be combined with 3-7/8" cylinders and pistons to produce 1690cc (103") displacement, 4.00" cylinders and pistons for 1800cc (110") or with 4.060" cylinders and pistons for 1856cc (113") displacement. All EFI models require ECM calibration (priced separately).

 23728-07A
 4-3/8" Stroke.
 \$799.95

 Fits '99-'05 Dyna and '99-'06 Touring models.
 \$799.95

 23727-07A
 4-3/8" Stroke.
 \$799.95

 Fits '00-'06 Softail models.
 \$799.95

 24100021
 4-3/8" Stroke.
 \$1,159.51

 Fits '06 Dyna models. Stock on '07-later Dyna and Touring Twin Cam 96™ models.
 \$1,159.51

Street legal and/or street compliant statements refer to product meeting 50-State emissions and noise standards in the United States.

The street legal and/or street compliant statements may not apply to markets outside of the United States.



A. SCREAMIN' EAGLE PRO STROKER FLYWHEEL AND ROD ASSEMBLY



B. SCREAMIN' EAGLE PRO STROKER FLYWHEEL AND ROD ASSEMBLY

\$19.95

\$999.95



C. SCREAMIN' EAGLE PRO CRANKCASE SET -DYNA/TOURING SHOWN



C. SCREAMIN' EAGLE PRO CRANKCASE SET -SOFTAIL SHOWN



D. CRATE ENGINE SHORTBLOCK ASSEMBLY - BLACK 96CI/103CI (16200070 SHOWN)



E. SCREAMIN' EAGLE PISTON OIL JET ASSEMBLY

TWIN CAM 91

Builders Components

C. SCREAMIN' EAGLE® PRO CRANKCASE SET

These Screamin' Eagle® Twin Cam crankcases are precisely machined with the larger cylinder bores required to accept 4.060" cylinders and can be used to build 113Cl and 120Cl motors. The Crankcase is pre-assembled with Screamin' Eagle Piston Oil Jets designed to accommodate a 4-3/8" or 4-5/8" Stroker Crank Assembly and features factory-installed high-capacity Lefty main bearing, right side bearing and Screamin' Eagle high-performance cam bearings. Includes Manufacturers Statement of Origin (MSO-Domestic only). For race application only.

24400001A

24601-10B Fits '06-'17 Dyna® and '07-'16 Touring models. Does not fit

Twin-Cooled™ models.

Fits '0/-1/ Softail® models.	
24400031	\$999.95
Fite 'QQ_'05 Dyna and 'QQ_'06 Touring models	

24400033 \$1,049.95 Fits '00-'06 Softail models

D. CRATE ENGINE SHORTBLOCK ASSEMBLY

B The perfect starting point for building the engine of your dreams. Engine shortblocks are manufactured and assembled on Harley-Davidson's main engine assembly line for exceptional quality and reliability. Shortblock cases, flywheels, bearings and rods are pre-assembled and ready for your custom build. Kit includes current spec Original Equipment cam plate, oil pump, cam drive components and the gaskets, seals and most of the hardware required to complete the engine and install it (not all components shown). You select your cylinders, heads, cams, covers and other top-end components. Choose one of the Screamin' Eagle Stage kits to incorporate reliable performance and pick from our decorative engine covers to customize the look. Shortblock Assemblies are stamped with a new VIN number and include MSO (Manufacturers Statement of Origin). The MSO is for Domestic only. Kits ship directly from the factory within 3-5 days.

16200070 Black 96CI/103CI. \$1,795.00 Fits '07-'17 Dyna (except FXDLS), and '07-'16 Touring and Trike models (except CVO™).

16200071 Black 96CI/103CI. \$2,095.00 Fits '07-'17 Softail models (except FLSS, FLSTFBS and CVO).

E. SCREAMIN' EAGLE PISTON OIL JET ASSEMBLY

This unique oil jet is designed to provide additional piston skirt clearance when used with flywheels featuring a stroke longer than the 4-3/8" Original Equipment configuration. This oil jet will provide appropriate clearance for flywheels with stroke up to 4-5/8" when used with Screamin' Eagle pistons. Two

22315-06A Fits '99-'17 Dyna, '00-'17 Softail and '99-'16

Touring models.

Street legal and/or street compliant statements refer to product meeting 50-State emissions and noise standards in the United States.

The street legal and/or street compliant statements may not apply to markets outside of the United States.

Builders Components

A. SCREAMIN' EAGLE® AUTOMATIC **COMPRESSION RELEASE**

Automatic Compression Release (ACR) valves reduce the strain of starting your high performance motor by reducing cylinder compression – automatically! The engine is easier to turn over, resulting in less wear on your starter and battery. After start, the ACR valves close to restore full compression. ACR gives you peace of mind and protects your invest-ment. ACR can be installed on stock or Screamin' Eagle® Performance cylinder heads for all '07-'17 Twin Cam-equipped models. Installation requires machining to be performed by a competent machinist using the Screamin' Eagle Automatic Compression Release Fixture Kit P/N 94648-08 (sold separately). Installation requires separate purchase of modelspecific ACR Wiring Harness.

B

₿

28861-07A

Fits '07-'17 Twin Cam-equipped models. Can be used with Original Equipment or Screamin' Eagle Cylinder Heads. Does not fit with Twin-Cooled™ engines. (each)

B. SCREAMIN' EAGLE AUTOMATIC COMPRESSION ₿ **RELEASE WIRING HARNESS**

\$59.95

Fits '07-'11 Dyna®, '07-'10 Softail® and '07 Touring models equipped with Automatic Compression Release Cylinder Heads.

\$59.95 Fits '08-'11 Touring models equipped with Automatic

Compression Release Cylinder Heads.

\$59.95 70623-11 Fits '11 Softail models equipped with Automatic Compression Release Heads

C. SCREAMIN' EAGLE PRO MECHANICAL COMPRESSION RELEASE

70623-08

These compression releases may be used to ease starting on high-compression engines, especially Stroker flywheelequipped models. Releases are activated by pushing on the top before starting, which reduces cranking pressure, and allows the engine to spin over easier. After the engine starts they automatically close to restore full compression. Installation of these compression releases may require machining of the cylinder head. This operation should only be performed by a competent machinist or by using Mechanical Compression Release Machining Fixture P/N 94638-08. Sold in pairs.

32076-04 \$84.95

Fits all Screamin' Eagle Twin Cam Cylinder Heads (except heads equipped with Automatic Compression Release).



A. SCREAMIN' EAGLE AUTOMATIC COMPRESSION RELEASE



B. SCREAMIN' EAGLE AUTOMATIC COMPRESSION RELEASE WIRING HARNESS



The street legal and/or street compliant statements may not apply to markets outside of the United States.

in the United States.

Notice: The prices appearing in this catalog are the manufacturer's suggested retail prices. Actual retail prices may vary.

Street legal and/or street compliant statements refer to product meeting 50-State emissions and noise standards

C. SCREAMIN' EAGLE PRO MECHANICAL COMPRESSION RELEASE

Builders Components

D. SCREAMIN' EAGLE® HIGH CAPACITY OIL PAN

Keep your engine running cooler by increasing your Touring bike's oil capacity. A great addition to a high-performance motor or for the rider that tours in extreme temperature conditions, the Screamin' Eagle® cast-aluminum oil pan is designed to increase the oil capacity by 1.5 quarts over the Original Equipment pan. Increased capacity means the oil cycles through the engine less frequently and the oil can remain in the pan for a longer period of time. The cast-in internal baffles manage the flow to the oil pickup and keep the hot oil exposed to the heat-conducting ribbed aluminum sump. Kit includes cast aluminum oil pan and pan gasket.

24400099

\$599.95

Fits '09-'16 Touring models. Does not fit with Oil Temperature Gauge – Fairing Mount P/N 70900284, 70900283, 70900176 and 70900193. Does not fit Trike models.

E. SCREAMIN' EAGLE LEFTY BEARING

When high-performance engine modifications are made, the increased torque is transferred via the crankshaft to the drive system, putting a significantly higher load on the bearing. The Lefty Bearing is case hardened on the inner and outer race to provide increased load capacity and enhanced durability in high-torque applications. The bearing is installed in the left side of the crank case and supports the output shaft to the primary drive system.

24004-03B

\$45.95

Fits '03-'17 Twin Cam-equipped models.

F. SCREAMIN' EAGLE TIMKEN® BEARING SLEEVE

Convert a 2003-later Twin Cam model with a factory-installed roller bearing to a Timken® tapered bearing. When used with Screamin' Eagle Timken Bearing Tool P/N 34823-08 (sold separately), the Bearing Sleeve can be installed without precision machining. Sleeve accepts press-in Timken bearing (sold separately).

34822-08 \$134.95

Fits '03-'17 Twin Cam-equipped models. Installation requires separate purchase of model-specific Sprocket Spacer. '03-'05 Dyna® use P/N 24038-99A, '03-'06 Softail® use P/N 24039-01A, '03-'06 Touring use P/N 24008-99 and '06-later Dyna and '07-later Softail, Touring and Trike models use P/N 11887. Requires separate purchase of Tapered Roller Bearing Set P/N 9028.



D. SCREAMIN' EAGLE HIGH CAPACITY OIL PAN



E. SCREAMIN' EAGLE LEFTY BEARING



F. SCREAMIN' EAGLE TIMKEN BEARING SLEEVE


Street legal and/or street compliant statements refer to product meeting 50-State emissions and noise standards in the United States.

The street legal and/or street compliant statements may not apply to markets outside of the United States.

Notice: The prices appearing in this catalog are the manufacturer's suggested retail prices. Actual retail prices may vary.

SPORTSTER® POWERTRAIN

Screamin' Eagle® Stage upgrades offer complete street-compliant performance configurations engineered to generate specific torque and horsepower gains. Eliminating all the guesswork and trial-and-error testing normally associated with engine modifications, Stage upgrades include everything you need to enhance your bike's performance.



130

2.5

2

STAGE I

INTAKE + EXHAUST + TUNING

The easiest and most cost effective step to improve your motorcycle's performance is to increase the air flow into and out of the engine. A high-flow air cleaner and system-matched slip-on mufflers provide horsepower and torque improvements you can feel throughout the RPM range, and serve as the core components for all performance upgrades. ECM calibration is required to tune the fuel flow and timing required to accommodate the improved air flow.

Stage I upgrade can be installed without engine disassembly. No special tools are required. Requires ECM tuning.





Street legal and/or street compliant statements refer to product meeting 50-State emissions and noise standards in the United States.

The street legal and/or street compliant statements may not apply to markets outside of the United States.

Stock 1200 TQ 120 120 Stock 1200 HP 110 1200 SE Stage I TQ 110 Corrected Rear Wheel Torque (Ib-ft) 1200 SE Stage I HP 100 100 90 90 80 80 70 60 60 **50 50** 40 40 30 30 20 20

Sportster 1200 Stock vs. 1200 Stage I*

130

*14-later XL1200 Stage II with Heavy Breather A/C & Street Cannon Mufflers

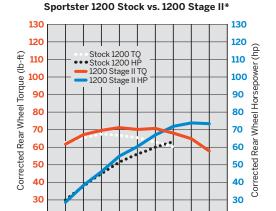
Engine Speed (rpm x 1000)

3 3.5 4 4.5 5 5.5 6 6.5 7

STAGE II

STAGE I + CAM UPGRADE

Adding performance cams to a Stage I equipped bike is the next step to improved performance. Cam choices allow you to tailor the engine's performance to your specific needs. A torque cam offers on-demand throttle response from low- to mid-RPM at cruising speed. A power cam targets high-rpm, wide-open throttle response that keeps pulling right up to redline. ECM calibration tuning is required to accommodate the increased valve timing, and performance valve springs may be required for high-lift cams.



Engine Speed (rpm x 1000) *14-later XL1200 Stage II with Heavy Breather A/C & Street Cannon Mufflers

5.5

20

6.5

6



Stage II upgrade requires minor engine disassembly to replace the cam. Special tools and ECM tuning are required.



STAGE IV

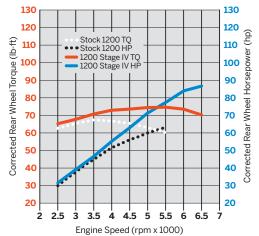
20

3 3.5 4 4.5 5

STAGE I + CAMS, PISTONS, CYLINDER HEADS & THROTTLE BODY

For maximum performance improvement, the addition of high-compression pistons, free-flowing ported cylinder heads and a big bore throttle body top off a performance build. The large diameter throttle body and port-matched intake manifold deliver huge volumes of fuel and air to the engine, the smooth passages and larger valves easily dump the mixture into the engine, and the high compression pistons squeeze the air/fuel into a more volatile vapor. When ignited, the result is a major power increase. Designed to satisfy the high RPM, throttle twisting rider, the Stage IV update delivers 20-30% increase in power that keeps pulling right up to the redline, without sacrificing mid-range torque. ECM calibration tuning is required to add more fuel, and a higher-lift cam may be required to deliver maximum power.

Sportster 1200 Stock vs. 1200 Stage IV**



**1200 Stage IV with High-Flow A/C & Street Cannon Mufflers



Street legal and/or street compliant statements refer to product meeting 50-State emissions and noise standards in the United States.

engine's top-end and opening the cam chest. Engine remains in the chassis and no machining is

required. Special tools and ECM tuning are required.

The street legal and/or street compliant statements may not apply to markets outside of the United States

Stage I Upgrade - Intake

A. SCREAMIN' EAGLE® HEAVY BREATHER PERFORMANCE AIR CLEANER KIT

This high-flow forward-facing exposed element Air Cleaner Kit is sure to turn heads at the starting line. Featuring a polished elbow and exposed filter, this unique air cleaner system offers improved performance and airflow when compared to the stock or Screamin' Eagle® High-Flow Air Cleaner. The washable and rechargeable filter features a bright chrome end cap with a laser-engraved Screamin' Eagle logo. Intake tube and back plate are made from die-cast lightweight aluminum and are polished and chrome-plated or painted black for a brilliant finish. The back plate features integral breathers and sealed breather bolt plug. Kit includes a water-repellent rain sock and all mounting hardware. 50-State U.S. EPA compliant.

₽

Fits '08-later XL models with Original Equipment Throttle Body. All models require ECM calibration for proper installation. '17-later models require recalibration with Screamin' Eagle Pro Street Tuner (sold separately).

29264-08A	Chrome.	\$329.95
29080-09A	Gloss Black.	\$329.95

Fits '14-later XL1200 model equipped with Screamin' Eagle High Flow 58mm Throttle Body. All models require ECM calibration for proper installation. '17-later models require recalibration with Screamin' Eagle Pro Street Tuner (sold separately).

29400228	Chrome.	\$349.95
29400227A	Gloss Black.	\$349.95


NOTE: The washable and rechargeable filter uses a special coating to help filter fine particles from the incoming air. With time, the oil in the filter will dissipate and the element will begin to turn gray. The original red color can be restored with an application of K&N® Air Filter Oil.

B. SCREAMIN' EAGLE HEAVY BREATHER FILTER COVER – TEARDROP


Dress up the Heavy Breather Air Cleaner with this radical cover. Manufactured from forged aluminum and precision CNC-machined and polished, these easy-to-install two-piece covers add a rich custom look. Cover is available in mirror-chrome or cut back gloss black finish to match your customizing direction. Kit includes water-repellent rain sock.

Fits models equipped with Screamin' Eagle Heavy Breather Air Cleaner Kits (except Compact Heavy Breather P/N 28716-10A, Heavy Breather Elite P/N 29400173, 29400172 or 29400285, and Milwaukee-Eight Heavy Breather P/N 29400263 or 29400264).

29400061A	Cut Back Gloss Black - Side Logo.	\$174.95
28739-10A	Cut Back Gloss Black – End Logo.	\$169.95
28740-10A	Chrome – End Logo.	\$174.95



A. SCREAMIN' EAGLE HEAVY BREATHER PERFORMANCE AIR CLEANER KIT - CHROME



A. SCREAMIN' EAGLE HEAVY BREATHER PERFORMANCE AIR CLEANER KIT - GLOSS BLACK



B. SCREAMIN' EAGLE HEAVY BREATHER FILTER COVER -TEARDROP, CUT BACK GLOSS BLACK - SIDE LOGO



B. SCREAMIN' EAGLE HEAVY BREATHER FILTER COVER – TEARDROP. CHROME



B. SCREAMIN' EAGLE
HEAVY BREATHER FILTER COVER TEARDROP, CUT BACK GLOSS BLACK

Street legal and/or street compliant statements refer to product meeting 50-State emissions and noise standards in the United States.

The street legal and/or street compliant statements may not apply to markets outside of the United States.

Notice: The prices appearing in this catalog are the manufacturer's suggested retail prices. Actual retail prices may vary.



C. SCREAMIN' EAGLE PERFORMANCE AIR CLEANER KIT - RAIL COLLECTION



D. EXTREME BILLET AIR CLEANER KIT - CHISEL, CHROME



D. EXTREME BILLET AIR CLEANER KIT - CHISEL, CUT BACK GLOSS BLACK

C. SCREAMIN' EAGLE® PERFORMANCE AIR CLEANER KIT – RAIL COLLECTION

The look is bold and the performance exhilarating. This raceinspired air cleaner is engineered to flow through the perimeter and the face of the air filter, providing high volumes of unrestricted airflow to the engine. The open-design face plate features a rich black finish with machined longitudinal strakes to expose the glowing aluminum below. Kit includes air cleaner trim, one-piece cast back plate, high-flow washable air filter element, rain sock and all required hardware. 50-State U.S. EPA compliant.

29400232A

Fits '07-later XL models with Original Equipment throttle body. All models require ECM calibration for proper installation. '17-later models require recalibration with Screamin' Eagle® Pro Street Tuner (sold separately)

D. SCREAMIN' EAGLE EXTREME BILLET AIR CLEANER KIT

₿

The bold styling of this intake system looks just as impressive as the long patch of burnout rubber you just laid down. The forged billet aluminum cover tops off a cast back plate with integral breather for a smooth transition to the throttle body. The race-inspired air cleaner is engineered to flow high volumes of air and the washable pleated element provides the ideal combination of efficiency and engine protection. Available in your choice of style and finish, this easy-to-install kit includes all mounting hardware and rain sock. 50-State U.S. EPA compliant.

Fits '07-later XL models with Original Equipment throttle body. All models require ECM calibration for proper installation.

'17-later models require recalibration with Screamin' Eagle Pro Street Tuner (sold separately).

29400128	Chisel – Chrome.	\$349.95
29400127	Chisel – Cut Back Gloss Black.	\$349.95

NOTE: The washable and rechargeable filter uses a special coating to help filter fine particles from the incoming air. With time, the oil in the filter will dissipate and the element will begin to turn gray. The original red color can be restored with an application of K&N® Air Filter Oil.

Street legal and/or street compliant statements refer to product meeting 50-State emissions and noise standards in the United States.

The street legal and/or street compliant statements may not apply to markets outside of the United States.

Stage I Upgrade – Intake

A. SCREAMIN' EAGLE® OVAL HIGH-FLOW AIR CLEANER – SPORTSTER®

The XL High-Flow Air Cleaner Kit provides increased airflow to boost the power of your fuel-injected Sportster® model. The complete kit features a composite air cleaner back plate, air cleaner cover adapter, a high-flow washable synthetic media filter element that does not require oiling and a breather system that routes gasses and excess oil directly into the intake. Kit also includes cover trim and all mounting hardware. Street compliant when used with stock mufflers.

₿

29782-07 \$144.95

Fits '07-later XL models with Original Equipment throttle body and oval air cleaner cover. All models require ECM calibration for proper installation. '17-later models require recalibration with Screamin' Eagle® Pro Street Tuner (sold separately). 50-State U.S. EPA compliant.

29042-04C \$144.9

Fits '04.'06 XL models with stock oval air cleaner cover. XL1200V requires separate purchase of oval air cleaner cover P/N 29084-04DH. **For race application only.**

29066-03B \$144.95 Fits '88-'03 XL models. For race application only.

B. SCREAMIN' EAGLE ROUND HIGH-FLOW AIR CLEANER – SPORTSTER

The XL High-Flow Air Cleaner Kit provides increased airflow to boost the power of your fuel-injected Sportster model. Available with brilliant chrome or gloss black back plate, this Round Air Cleaner transforms the appearance of your Evolution power plant and allows you to replace the Original Equipment oval air cleaner cover with your choice of accessory round covers. Or choose to flaunt your performance gains with the open element look, finished with custom Air Cleaner Trim from one of the Harley-Davidson® decorative collections. Kit includes one-piece cast back plate, high-flow washable air filter element and all required hardware. Street compliant when used with stock mufflers. 50-State U.S. EPA compliant

Fits '07-later XL models with Original Equipment throttle body and round air cleaner cover or round air cleaner Trim. Proper installation with round air cleaner cover requires separate purchase of Air Cleaner Filter Gasket P/N 25700127. All models require ECM calibration for proper installation. '17-later models require recalibration with Screamin' Eagle Pro Street Tuner (sold separately).

29000019A	Chrome.	\$149.95
290000094	Black	\$149.95

C. SCREAMIN' EAGLE AIR CLEANER RAIN SOCK

Add the open-element look to your Screamin' Eagle High-Flow style Air Cleaner. This easy-to-install kit allows you to replace the traditional Original Equipment air cleaner cover with custom inserts from one of the H-D® Decorative Collections. Kit includes a breathable mesh cover with classic Bar & Shield logo that stretches over the filter to maximize airflow while protecting the exposed element from the rain. Fits traditional cone-shaped air cleaner elements featured in many Screamin' Eagle Twin Cam Stage Kits.

28728-10 \$25.95

Fits Screamin' Eagle Round High-Flow Air Cleaner Kits.





A. SCREAMIN' EAGLE OVAL HIGH-FLOW AIR CLEANER - SPORTSTER





B. SCREAMIN' EAGLE ROUND HIGH-FLOW AIR CLEANER - SPORTSTER





C. SCREAMIN' EAGLE AIR CLEANER RAIN SOCK (SHOWN WITH #1 SKULL AIR CLEANER TRIM)

Street legal and/or street compliant statements refer to product meeting 50-State emissions and noise standards in the United States.

The street legal and/or street compliant statements may not apply to markets outside of the United States.



D. SCREAMIN' EAGLE STREET CANNON SLIP-ON MUFFLERS – SPORTSTER SHORTY DUAL, CHROME (SHOWN WITH CHROME SLASH END CAPS AND BUCKSHOT EXHAUST SHIELDS)



D. SCREAMIN' EAGLE STREET CANNON SLIP-ON MUFFLERS -SPORTSTER SHORTY DUAL, JET BLACK (SHOWN WITH JET BLACK SLASH END CAPS AND BUCKSHOT EXHAUST SHIELDS)



E. SCREAMIN' EAGLE STREET PERFORMANCE SLIP-ON SHORTY DUAL MUFFLERS - CHROME



E. SCREAMIN' EAGLE STREET PERFORMANCE SLIP-ON SHORTY DUAL MUFFLERS – JET BLACK (SHOWN WITH JET BLACK BUCKSHOT EXHAUST SHIELDS)

D. SCREAMIN' EAGLE® STREET CANNON SLIP-ON MUFFLERS – SPORTSTER® SHORTY DUAL

These 3.25" street compliant high-flow mufflers have been specifically tuned to deliver an aggressive exhaust note and improved performance while preserving the peace with your neighbors. Available in your choice of rich chrome or heat resistant jet black ceramic finish. Complete the look with your choice of 3.25" end caps and Screamin' Eagle® Muffler shields (sold separately).

Fits '14-later XL models. Installation requires separate purchase of 3.25" End Caps and Muffler Clamps P/N 65296-95A (Qty 2). All models require ECM calibration for proper installation. '17-later models require recalibration with Screamin' Eagle Pro Street Tuner (sold separately). 50-State U.S. EPA compliant.

64900208A	Chrome.	\$419.95
64900209A	Jet Black.	\$459.95

Fits '17-later XL1200 models. Designed for International markets that require ECE certified mufflers. Mufflers include matching slash down end caps. Installation requires separate purchase of Muffler Clamps P/N 65296-95A (Qty 2).

64900477	Chrome – ECE Certified.	\$674.95
64900476	Jet Black - ECE Certified.	\$794.95

E. SCREAMIN' EAGLE STREET PERFORMANCE SLIP-ON MUFFLERS – SPORTSTER SHORTY DUAL ₿

Street compliant high-flow mufflers are factory tuned to deliver an aggressive exhaust note and improved performance comparable to Screamin' Eagle II mufflers. Available in your choice of rich chrome or heat-resistant jet black ceramic finish, these mufflers feature a deep embossed Screamin' Eagle logo along the flank. 50-State U.S. EPA compliant.

Fits '07-'13 XL models. Installation requires separate purchase of Muffler Clamps P/N 65296-95A (Qty 2).

80503-07	Chrome.	\$299.95
80726-09A	Jet Black.	\$399.95

NOTE: Due to increased diameter of these mufflers some realignment of head pipes is usually required. It is recommended to replace exhaust port gaskets, P/N 65324-83A (stock) or P/N 17048-98 (performance), to avoid tendency of head pipes to return to original position when re-tightened.

NOTE: There is no warranty on exhaust pipes and mufflers with regard to any discoloration. Blueing is caused by tuning characteristics, cam timing, carburetor jetting, over-heating, etc. and is not caused by defective manufacturing.

Street legal and/or street compliant statements refer to product meeting 50-State emissions and noise standards in the United States.

The street legal and/or street compliant statements may not apply to markets outside of the United States.

Notice: The prices appearing in this catalog are the manufacturer's suggested retail prices. Actual retail prices may vary.

Stage I Upgrade – Exhaust

A. BRONZE MUFFLER END CAPS - 3.25"

These easy-to-install end caps allow you to finish your 3.25" Screamin' Eagle® mufflers your way. The durable bronze tone ceramic coated finish is the ideal complement to black coated mufflers, and sets your ride apart from the crowd. Sold in pairs. Installation hardware included.

65100107

Fits '14-later XL and '07-'17 Softail® models equipped with Screamin' Eagle 3.25" Street Cannon Mufflers.

B. MUFFLER END CAPS - 3.25"

These easy-to-install caps allow you to finish your 3.25" Screamin Eagle mufflers your way. Sold in pairs. Installation hardware included.

Fits '14-later XL and '07-'17 Softail models equipped with Screamin' Eagle 3.25" Street Cannon Mufflers.

65100048A	Satin Black Anodized.	\$119.95
65100049	Billet Chrome Slash Cut.	\$119.95
65100044	Chrome – Slash Up/Down/Out.	\$99.95
65100063	Jet Black - Slash Up/Down/Out.	\$109.95

C. JET BLACK HEADER PIPES

Hide the blue. These Original Equipment-style Header Pipes have been finished with a unique jet black heat resistant coating and are a great accent to both chrome and black Buckshot exhaust shields. When exposed through the holes in the Buckshot shields, the black header pipe provides a sinister accent and hides the heat-tempered finish of the typical exhaust pipe. Easy-to-install using factory mounting hardware, the kit includes front and rear header pipe.

65600155	\$179.95
E1 13 4 1 1 1 1 1 1 1 1 1 1 1 1 1 1 1 1 1	

Fits '14-later XL models.

D. SCREAMIN' EAGLE® SLASH CUT MUFFLER SHIELDS -SATIN BLACK

Shaped to mirror the slash down profile of available muffler end caps, this set of rich satin black Muffler Shields is the perfect complement to your blacked-out exhaust system. The rear shield features a subtle laser-etched Screamin' Eagle script. Easy-to-install kit includes front and rear shields and black mounting hardware.

65400405 Satin Black.

\$129.95 Fits '07-later XL, '07-'17 Dyna® (except '08-'17 FLD, FXDF, FXDL, FXDLS and '10-'17 FXDWG) and '07-'17 Softail models

E. SCREAMIN' EAGLE SLASH CUT MUFFLER SHIELDS -CHROME

equipped with Screamin' Eagle Street Performance mufflers.

Styled to complement the ballistic inlet shape of the Screamin' Eagle Street Performance Slip-On Mufflers. The slash-cut rear shield features a laser-etched "Screamin' Eagle" signature script. Easy-to-install kit includes front and rear shields and mounting hardware.

65400464 Chrome. Fits '07-later XL, '07-'17 Dyna (except '08-'17 FLD, FXDF, FXDL and '10-'17 FXDWG) and '07-'17 Softail models equipped with

Screamin' Eagle Street Performance Mufflers.

A. BRONZE MUFFLER END CAPS - 3.25"



B. MUFFLER END CAPS - 3.25" (SATIN BLACK ANODIZED SHOWN)



B. MUFFLER END CAPS - 3.25"



C. JET BLACK HEADER PIPES



D. SCREAMIN' EAGLE MUFFLER SHIELDS -SATIN BLACK



E. SCREAMIN' EAGLE MUFFLER SHIELDS -CHROME

\$159.95





F. SLOTTED EXHAUST SHIELD KIT - BRONZE





F. SLOTTED EXHAUST SHIELD KIT – SATIN BLACK



G. BUCKSHOT EXHAUST SHIELD KIT –
JET BLACK
(65400137A SHOWN)



G. BUCKSHOT EXHAUST SHIELD KIT – CHROME (65400143 SHOWN)



G. BUCKSHOT EXHAUST SHIELD KIT – JET BLACK (64924-09 SHOWN)



H. SCREAMIN' EAGLE MUFFLER SHIELDS

SPORTSTER® 101

Stage I Upgrade – Exhaust

F. SLOTTED EXHAUST SHIELD KIT

Add a custom touch to your ride. These formed steel exhaust shields are available in tough heat-resistant satin black or bronze finishes that look just right when paired with black Screamin' Eagle® Street Cannon Slip-On Mufflers. The slotted cutouts are backed with textured stainless inserts to provide a raw, hand-crafted look. Manufactured to Original Equipment standards for exact fit, these easy-to-install kits include front and rear head pipe shields.

Fits '14-later XL models.

65400404	Bronze.	\$199.95	
65400422	Satin Black.	\$199.95	

G. BUCKSHOT EXHAUST SHIELD KIT

These custom shields feature a perforated "Buckshot" design that exposes the head pipe for a raw, rebellious look. Available in your choice of finishes, these exhaust shields are a perfect match for Original Equipment or Screamin' Eagle mufflers and provide a consistent look from front to back. Manufactured to Original Equipment standards for exacting fit, the easy-to-install kit includes front and rear head pipe shields.

Fits '14-later XL models. **65400137A** Jet Black.

6540014	3 Chrome.	\$159.95
Fits '04-'1	3 XL models.	
64924-09	9 Jet Black.	\$159.95

H. SCREAMIN' EAGLE MUFFLER SHIELDS

Styled to complement the ballistic inlet shape of the Screamin' Eagle Street Performance Slip-On Mufflers. The rear shield features a deep embossed Screamin' Eagle signature script. Available in chrome and jet black. Easy-to-install kit includes front and rear shields and mounting hardware.

Fits '07-later XL, '07-'17 Dyna® (except '08-'17 FLD, FXDF, FXDL and '10-later FXDWG) and '07-'17 Softail® models equipped with Screamin' Eagle Street Performance Mufflers.

64806-07A	Chrome.	\$49.95	
65400078	Jet Black.	\$129.95	

Stage II Upgrade

A. SCREAMIN' EAGLE® PERFORMANCE II SE-585 CAM KIT- SPORTSTER®

The high-lift full throttle cam kit provides significant horsepower gains when coupled with high-flowing exhaust and intake components, and is a great fit for full-throttle horsepower junkies. 50-State U.S. EPA compliant.

B

25400125 \$324.95

Fits '14-later XL1200 models. Requires installation of Performance Cylinder Heads P/N 16500074 or 16500347, or upgrade of Original Equipment heads with Performance Valve Spring Kit P/N 18013-03A. All models require ECM calibration for proper installation. '17-later models require recalibration with Screamin' Eagle® Pro Street Tuner (sold separately). Pending regulatory approval for '19-later models. Refer to the product information at www.H-D. com/shop for status.

B. SCREAMIN' EAGLE SPORTSTER CONVERSION KIT – 883CC TO 1200CC

Upgrade displacement and performance of your track-dedicated Iron 883™ model. The all-black big bore cylinders bump your engine's displacement to 1200cc and the matching 10:1 high-compression pistons are engineered to maximize the performance with the Original Equipment cylinder heads.

Kit includes:

- XL1200 Cylinders
- High Compression 10.0:1 Pistons
- SE Pro XL Cams
- Heavy Duty Clutch Spring
- Top End Gasket Kit

The high-performance Screamin' Eagle cams (25197-04) are designed to complement the stock lifters, valve springs and rocker arms. Complete kit includes top-end gaskets, and performance clutch spring. For race application only.

29836-10A Black Non-Highlighted. **\$999.95** Fits '07-later XL883 models.



A. SCREAMIN' EAGLE PERFORMANCE II SE-585 CAM KIT- SPORTSTER

Sportster 1200 Stock vs. 1200 Stage II* 130 130 120 120 Stock 1200 TQ ••• Stock 1200 HP 1200 Stage II TQ Corrected Rear Wheel Torque (lb-ft) 110 110 100 100 1200 Stage II HP Wheel Horse 90 80 80 70 70 60 Corrected 50 40 40 30 30 20 2.5 3 3.5 4 4.5 5 5.5 6 6.5 Engine Speed (rpm x 1000)

*14-later XL1200 Stage II with Heavy Breather A/C & Street Cannon Mufflers

Street legal and/or street compliant statements refer to product meeting 50-State emissions and noise standards in the United States.

The street legal and/or street compliant statements may not apply to markets outside of the United States.



B. SCREAMIN' EAGLE SPORTSTER CONVERSION KIT - 883CC TO 1200CC



Stage IV Upgrade



SCREAMIN' EAGLE® SPORTSTER® CONVERSION KIT - 883CC TO 1200CC

Make your Iron 883™ model roar. This complete conversion model. Designed to bring your XL883 model up to XL1200 specifications. No case machining is required for installation. 50-State U.S. EPA compliant.

Kit includes:

- Sportster High-Flow Air Cleaner Kit
- XL1200 Cylinder Heads
- XL1200 Cylinders
- XL1200 Pistons and Rings
- Heavy Duty Clutch Spring
- Top End Gasket Kit

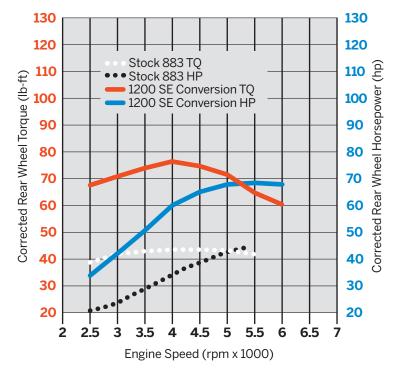
29784-07 Black Highlighted. \$1.199.95

Fits 50-State '07-later XL883 models. All models require ECM calibration for proper installation. '17-later models require recalibration with Screamin' Eagle® Pro Street Tuner (sold separately)

30003-10 Black Non-Highlighted. Fits 50-State '08-later XL883 models. All models require ECM calibration for proper installation. '17-later models require recalibration with Screamin' Eagle Pro Street Tuner (sold separately).

When installed by an authorized Harley-Davidson[®] Dealer within 60 days of vehicle purchase, compliant kits do not impact the vehicle's limited warranty.

Sportster 883 Stock vs. 883 to 1200 Conversion*



*883 to 1200 Conversion with Street Cannon Mufflers

Street legal and/or street compliant statements refer to product meeting 50-State emissions and noise standards in the United States.

The street legal and/or street compliant statements may not apply to markets outside of the United States.

Stage IV Upgrade

SCREAMIN' EAGLE® SPORTSTER® STAGE IV KIT – 1200CC TO 1200CC

Maximize the horsepower and torque available for your street compliant Sportster® model. This complete engine package includes all the components you need to build a high-performance ride while still retaining the original factory warranty. Installation does not require removal of the powertrain from the chassis.

Kit includes:

- CNC-Ported Cylinder Heads with Performance Valve Springs
- Screamin' Eagle® XL SE-585 Cams
- Forged Hi-Compression 10.5:1 Pistons and Rings
- 58mm Throttle Body and Intake Manifold
- Top End Gasket Kit

Fits '14-later XL1200 models. Requires separate purchase of 58mm compatible accessory air cleaner. All models require ECM calibration for proper installation. '17-later models require recalibration with Screamin' Eagle Pro Street Tuner (sold separately). 50-State U.S. EPA compliant. Pending regulatory approval for '19-later models. Refer to the product information at www.H-D.com/shop for status.

92500041	Black Highlighted Heads.	\$2,159.95
92500042	Black Non-Highlighted Heads.	\$2,159.95

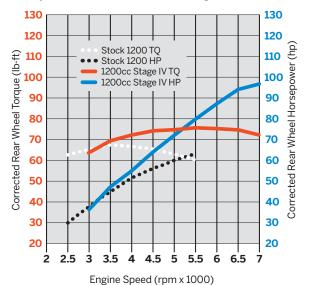
Fits '07-'13 XL1200 models. Also fits XL883 models with separate purchase of large bore 1200cc cylinders. Requires separate purchase of accessory 58mm compatible air cleaner. For race application only.

92500029A	Black Highlighted Heads.	\$2,159.95	
92500030A	Black Non-Highlighted Heads	\$2,159,95	





When installed by an authorized Harley-Davidson® Dealer within 60 days of vehicle purchase, compliant kits do not impact the vehicle's limited warranty.

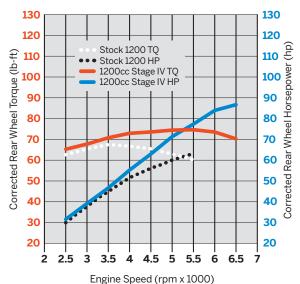


*1200 Stage IV Race with Heavy Breather & Race Exhaust

Street legal and/or street compliant statements refer to product meeting 50-State emissions and noise standards in the United States.

The street legal and/or street compliant statements may not apply to markets outside of the United States.

Sportster 1200 Stock vs. 1200 Stage IV**



**1200 Stage IV with 58mm Heavy Breather A/C & Street Cannon Mufflers



A. SCREAMIN' EAGLE HIGH-FLOW 58MM EFI THROTTLE BODY AND MANIFOLD -**SPORTSTER MODELS**



B. SCREAMIN' EAGLE PRO HIGH-FLOW **INJECTOR**



C. DYNOJET KIT

Builders Components

A. SCREAMIN' EAGLE® HIGH-FLOW 58MM EFI THROTTLE BODY AND MANIFOLD – SPORTSTER® MODELS

This massive 58mm bore Throttle Body is extruded, precision machined and anodized to provide all the air you'll need to dominate at the track. This kit includes a system-matched high-flow intake manifold. All EFI-equipped models require ECM calibration (sold separately).

27200026 Black Finish.

Fits '14-later XL1200 models. Requires separate purchase of 58mm Screamin' Eagle® Air Cleaner Kit P/N 29400227 or 29400228.

B. SCREAMIN' EAGLE PRO HIGH-FLOW INJECTOR - 4.3 g/s

Injectors provide fuel delivery at the rate of 4.3 grams/second. All EFI-equipped models require ECM calibration (sold separately). For race application only.

Fits XL models equipped with Screamin' Eagle 58mm Throttle Body P/N 27200026.

C. DYNOJET® KIT

A premium performance modification kit for models with Original Equipment CV carburetors. Works well with free-breathing intake and exhaust. For race application only.

Fits '96-'06 Evolution®-equipped XL883 and XL1200 models (except 1200S) and 1340-equipped models with Original Equipment CV carburetors.

Street legal and/or street compliant statements refer to product meeting 50-State emissions and noise standards in the United States.

The street legal and/or street compliant statements may not apply to markets outside of the United States.

Builders Components

A. SCREAMIN' EAGLE® RACE VALVE SPRING KIT*

This straight coil double spring Race Valve Spring Kit will allow the engine to rev to 7000 RPM and enable the use of higher lift cams. Complete kit includes springs, upper and lower collars and valve keys.

8

₿

18344-05 7mm dia. Valve Stems. **\$164.95** Fits '04-later XL and '05-'17 Twin Cam models with stock cylinder heads. Will not fit FXDLS, FLSS, FLSTFBS, CVO™ 103Cl and 110Cl models or models equipped with Screamin' Eagle® cylinder heads.

18281-02A 5/16" dia. Valve Stems. **\$164.95** Fits '99-'04 Twin Cam, all Evolution® 1340 and '86-'03 XL models (not shown).

B. SCREAMIN' EAGLE PERFORMANCE VALVE SPRING KIT*

This performance beehive-shaped Valve Spring Kit will permit the Sportster® engine to rev to 7000 RPM. The unique ovate wire yields increased performance from a compact spring design. The installed spring pressure is increased to 208 lbs, and allows a maximum lift of .590". Complete kit includes springs, upper collars and keepers and lower collars with integral valve seals.

18013-03A \$149

Fits '04-later XL, XR and '05-'17 Twin Cam-equipped models. Does not fit FXDLS, FLSS, FLSTFBS or Screamin' Eagle Performance Heads with .3125" diameter valves.

Also available:

SCREAMIN' EAGLE VALVE SPRING SHIM KIT

This Valve Spring Shim Kit allows the engine builder to adjust spring pressure by combining various thickness shims. The kit is a great help when trying to obtain consistent spring pressure across all valves. Kit includes 12 shims (4 each: .015", .030", .060" thickness).

18226-03 \$11.95

Fits '04-later XL and '05-'17 Twin Cam models equipped with Valve Spring Kit P/N 18344-05. Also fits '99-'04 Twin Cam, all Evolution 1340 and '86-'03 XL models equipped with Valve Spring Kit P/N 18013-03A.

C. SCREAMIN' EAGLE HIGH-PERFORMANCE HEAD GASKET KIT

This kit contains a pair of specially designed laminated steel head gaskets for improved sealing in higher-performance engines. Can be used on stock compression engines or on Evolution 1340 high-compression applications (over 10:1) when installed with High Tensile Evolution Cylinder Stud Kit (P/N 16503-01 or 17004-01).

17056-01 \$49.9

Fits Evolution 1340-equipped models and XL1200 models.

D. SCREAMIN' EAGLE HIGH TENSILE CYLINDER STUD KIT

This 8-piece High Tensile Cylinder Stud Kit is a must for the serious engine builder. The studs feature a unique thread design and enhanced material properties to withstand the forces of a high-compression engine.

17004-01 \$49.95

Fits '86-later XL models. For XL1200 models with compression ratio over 10:1, use with High-Performance Head Gasket Kit P/N 17056-01.

*NOTICE: Proper valve spring to rocker cover clearance must always be verified during installation of Screamin' Eagle Valve Spring Kits. Failure to have adequate clearance may result in engine damage.

Street legal and/or street compliant statements refer to product meeting 50-State emissions and noise standards in the United States.

The street legal and/or street compliant statements may not apply to markets outside of the United States.

Notice: The prices appearing in this catalog are the manufacturer's suggested retail prices. Actual retail prices may vary.



A. SCREAMIN' EAGLE RACE VALVE SPRING KIT




B. SCREAMIN' EAGLE PERFORMANCE VALVE SPRING KIT

Spring Kit (Valve Stem Dia.)	Force at 1.800° Installed Height	, Recommended Max Lift	Spring Force at Max Lift	RPM Range	Spring Type	Cam Application	Notes
18013-03A (7mm)	208	.585	380	0-6500	Ovate Beehive	SE-203, 204, 211, 253, 255, 258, 259E, 585	Used on SE XL, OE CNC Ported and SE Kompressor Twin Cam Heads.
18344-05 (7mm)	195	.660	520	0-7000	Double wound	SE-251, 260, 264, 263E, 266E	N/A
18281-02A	195	.660	520	0-7000	Double wound	SE-251, 260, 264, 263E, 266E, RX267	Used on SE MVA and SE 110+

SCREAMIN' EAGLE VALVE SPRING KIT CHART



C. SCREAMIN' EAGLE HIGH-PERFORMANCE HEAD GASKET KIT



D. SCREAMIN' EAGLE HIGH TENSILE CYLINDER STUD KIT



E. SCREAMIN' EAGLE ROLLER ROCKER ARMS



F. SCREAMIN' EAGLE PRO ROCKER ARMS - 1.725:1 RATIO



G. SCREAMIN' EAGLE HIGH-CAPACITY TAPPETS



H. SCREAMIN' EAGLE TAPPETS



I. SCREAMIN' EAGLE PRO PERFECT FIT PUSHRODS

Builders Components

E. SCREAMIN' EAGLE® ROLLER ROCKER ARMS

₿

Unique roller-tip design increases strength and reduces valve stem side-loading and tip friction. Built to handle cams with up to .700" lift in high RPM application. Complete kit includes set of four.

17378-98 \$469.95

Fits '84-'99 Evolution® 1340-equipped models, '86-later XL and XR models and '99-'17 Twin Cam-equipped models. (Modification is required on Twin Cam rocker covers.)

F. SCREAMIN' EAGLE PRO ROCKER ARMS – 1.725:1 RATIO

Manufactured from the forging used for Original Equipment rocker arms for enhanced integrity, these Screamin' Eagle® Rocker Arms feature a lift ratio of 1.725:1 verses the stock ratio of 1.65. The larger ratio will increase valve opening to enhance power output on larger displacement engines. As with all performance products, these Rocker Arms should be installed by a qualified technician to ensure appropriate clearances between valves and pistons. Kit includes four rocker arms. For race application only.

17396-08 \$194.95

Fits '84-'99 Evolution 1340-equipped models, '86-later XL models and '99-'17 Twin Cam-equipped models.

G. SCREAMIN' EAGLE HIGH-CAPACITY TAPPETS*

B

This latest version of the Screamin' Eagle High-Capacity Tappet incorporates a special heat treatment on the bearing needles and axle. In addition to the already proven, 25% larger, high capacity needle bearings, this new heat treat technology increases material hardness and compressive strength, ultimately enabling the tappet to withstand the grueling engine speeds and high valve lift found in many performance engine configurations. The newest technology is identified with a laser-etched "SE" on the axle of the tappet (shown in product image). Set of 4.

18572-13

\$249.95

Fits '99-'17 Twin Cam-equipped models and '00-later XL and XR models.

H. SCREAMIN' EAGLE TAPPETS*

ş de

These Screamin' Eagle Tappets incorporate a unique axle, roller and bearing design that increases durability and stability of the tappets. Works well in high horsepower/high RPM applications.

18568-98

\$259.95

Fits '84-'99 Evolution 1340-equipped models and '86-'90 XL models. (set of 4)

I. SCREAMIN' EAGLE PRO PERFECT FIT PUSHRODS*

/: !

These one-piece tapered pushrods are stiffer than conventional pushrods and are lighter than adjustable pushrods. These are perfectly sized for the engine builder using Screamin' Eagle CNC ported heads or milled OE cylinder heads and an OE cam set. Sold in sets of 4.

18424-06 -.050"

\$119.95

Fits '92-later XL models equipped with Screamin' Eagle Pro Sportster® Cylinder Heads P/N 16677-05.

*NOTE: In race applications, high-lift cams and stiff valve springs put extreme pressure on the engine's lifters and pushrods. At 7,000 RPM, instantaneous forces of up to 1200 lbs. can be experienced. This severe dynamic loading can lead to accelerated tappet wear. In these applications, we suggest installation of Screamin' Eagle High-Capacity Tappets and periodic tappet inspection and replacement to maximize engine life.

Street legal and/or street compliant statements refer to product meeting 50-State emissions and noise standards in the United States.

The street legal and/or street compliant statements may not apply to markets outside of the United States.

Notice: The prices appearing in this catalog are the manufacturer's suggested retail prices. Actual retail prices may vary.

108 SPORTSTER®

Builders Components

A. SPORTSTER® XL1200CC CYLINDERS

Except for relieving the combustion chamber on stock 883 cylinder heads, for correct compression ratio, these cylinders make the conversion to 1200cc a bolt-on operation. No cylinder head machining required when used with Screamin' Eagle® Cylinder Heads or 883/1200 Conversion Piston Kit. (Cylinders are sold separately. Two are required for the conversion.) All EFI models require ECM calibration (priced separately). For race application only.

16954-02A Silver. **\$259.95**

Fits '04-later XL883 when upgraded with XL1200 pistons.

16871-99Y Black, Non-Highlighted. **\$259.95** Fits '86-'03 XL883/1100 when upgraded with XL1200 pistons.

B. SCREAMIN' EAGLE® PERFORMANCE II SE-585 CAM KIT- SPORTSTER®

The high-lift full throttle cam kit provides significant horsepower gains when coupled with high-flowing exhaust and intake components, and is a great fit for full throttle horsepower junkies. 50-State U.S. EPA compliant.

25400125 \$324.95

Fits '14-later XL1200 models. Requires installation of Performance Cylinder Heads P/N 16500074 or 16500347, or upgrade of Original Equipment heads with Performance Valve Spring Kit P/N 18013-03A. All EFI models require ECM calibration for proper installation. '17-later models require recalibration with Screamin' Eagle Pro Street Tuner (sold separately). Labor cost not included. See Dealer for details.

SCREAMIN' EAGLE PRO SPORTSTER HIGH-OUTPUT CAM KIT

Achieve solid horsepower gains at high RPM. This High-Output Cam Kit is designed to work with compression ratios up to 10.5:1 when used with Screamin' Eagle Pro CNC Ported Sportster® factory cylinder heads and High-Compression Piston Kit P/N 22711-04A. Rev limit: 7000 RPM. All EFI models require ECM calibration (priced separately). For race application only.

25740-05 \$324.95

Fits '92-later XL1200 models. '07-later models require additional purchase of Screamin' Eagle Pro CNC Ported Factory Cylinder Heads P/N 16500074 or 16500347. '92-'06 models require additional purchase of Screamin' Eagle Pro CNC Ported Factory Cylinder Heads P/N 16500164. '92-'99 models require additional purchase of Pinion Gear P/N 24047-00.

SCREAMIN' EAGLE PRO XL PERFORMANCE CAMS

This high-performance cam features bolt-in installation ('04-later only) with increased lift and duration over the stock cams. This cam is best suited for high horsepower and high RPM applications, and the .551" lift improves peak horsepower above 4,500 RPM. All EFI models require ECM calibration (priced separately). For race application only.

25197-04 \$324.95

Fits '92-later XL1200 models. Fits '04-later models with Original Equipment or Pro CNC Ported Factory Cylinder Heads. '92-'03 models require additional purchase of Screamin' Eagle Pro CNC Ported Factory Cylinder Heads P/N 16500164. '92-'99 models require additional purchase of Pinion Gear P/N 24047-00.

SCREAMIN' EAGLE PRO HIGH-PERFORMANCE XL CAMS

Engineered for use with hydraulic lifters, providing increased horsepower and torque, quick-revving responsiveness and a broad power band from 2000-6500 RPM. Offers higher lift and longer duration than bolt-in Cams (P/N 25628-89). Some engine machining may be required for proper fitment. See instruction sheets for details. For race application only.

25649-01A \$324.95

Fits '92-later XL1200 models. Fits '04-later models with Original Equipment or Pro CNC Ported Factory Cylinder Heads. '92-'03 models require additional purchase of Screamin' Eagle Pro CNC Ported Factory Cylinder Heads P/N 16500164. '92-'99 models require additional purchase of Pinion Gear P/N 24047-00.

NOTE: It is recommended that older models should have valve springs replaced over time as valve springs lose their tension over time and lose their ability to support appropriate valve spring tension especially when used at higher RPM's.

Street legal and/or street compliant statements refer to product meeting 50-State emissions and noise standards in the United States

The street legal and/or street compliant statements may not apply to markets outside of the United States.



A. SPORTSTER XL1200CC CYLINDERS



B. SCREAMIN' EAGLE PRO SPORTSTER CAM KITS

SCREAMIN' EAGLE PRO XL CAMSHAFT SPECS

Description	Part Number	Lift @ Valve Intake/Exhaust	Duration @.053 Intake/Exhaust	Timing @.053 Lift Open/Close	TDC Lift @ Valve Int/Exh
Stock	'07-later XL models	.480"/.481"	215°/230°	Intake: 10° BTDC/25° ABDC Exhaust: 38° BBDC/12° ATDC	.133"/.138"
Performance II	25400125	.585"/.585"	236°/261°	Intake: 11° BTDC/45° ABDC Exhaust: 60° BBDC/21° ATDC	.140"/.188"
High Output	25740-05	.575"/.575"	260°/266°	Intake: 28° BTDC/52° ABDC Exhaust: 57° BBDC/29° ATDC	.228"/.221"
Performance	25197-04	.551"/.551"	249°/249°	Intake: 25° BTDC/44° ABDC Exhaust: 59° BBDC/10° ATDC	.197"/.122"
High-Performance (5 speed) '00-later	25649-01A	.536"/.536"	256°/266°	Intake: 26° BTDC/50° ABDC Exhaust: 55° BBDC/30° ATDC	.209"/.236"

Theoretical, based on rocker arm ratio of 1.65. Valve train components, operation temperature and tolerance stack-up will affect actual lifts.



C. SCREAMIN' EAGLE PRO CNC PORTED FACTORY CYLINDER HEADS – SPORTSTER (16500074 SHOWN)



C. SCREAMIN' EAGLE PRO CNC PORTED FACTORY CYLINDER HEADS – SPORTSTER (16500164 SHOWN)



HIGH-COMPRESSION PISTON KIT

#X*

E. SCREAMIN' EAGLE PRO FORGED HIGH-COMPRESSION XL883 TO 1200 CONVERSION PISTON KIT

SPORTSTER® 109

Builders Components

C. SCREAMIN' EAGLE® PRO CNC PORTED FACTORY CYLINDER HEADS – SPORTSTER®

CNC Ported Heads offer a cost-effective approach to upgrading the performance of your motorcycle. The intake and exhaust ports are meticulously machined for smooth surfaces, improving the flow characteristics of air and fuel in order to provide enhanced performance. But it doesn't end there; the proven stock valves rest in reshaped valve seats to further improve flow rates. The combustion chambers have been machined for smooth surfaces and feature a blended radius on the bathtub edge to reduce detonation by eliminating hot spots and promoting improved combustion. The head gasket surface has been milled to maintain stock combustion chamber volume (59.9cc), which results in stock compression when used with Original Equipment pistons. Compression can be increased with the installation of Screamin' Eagle® highcompression pistons. Heads are assembled with Original Equipment valves and high-performance valve springs that support cams with lift up to .585". All EFI models require ECM calibration (priced separately). For race application only.

16500074 Black Non-Highlighted. **\$899.95** Fits '07-later XL1200 models. Requires installation of Perfect Fit Pushrod Kit (-.050) P/N 18424-06 when installed with Original Equipment cams.

16500347 Black Highlighted. **\$899.95**Fits '07-later XL1200 models. Requires installation of Perfect
Fit Pushrod Kit (-.050) P/N 18424-06 when installed with

Original Equipment cams.

16500164 Black Highlighted. \$899.95

Requires installation of Perfect Fit Pushrod Kit (-.050")
P/N 18424-06.

D. SCREAMIN' EAGLE PRO XL1200 FORGED HIGH-COMPRESSION PISTON KIT

Designed to develop a 10.5:1 compression ratio when combined with stock heads or when combined with Screamin' Eagle Performance Heads. These forged pistons have been plated with electroless-nickel for maximum durability in high-performance applications. Kit includes a pair of pistons, wrist pins, rings and circlips. All EFI models require ECM calibration (priced separately). For race application only.

22711-04A Standard Bore. **\$279.95**Fits '04-later XL1200 models with Original Equipment cylinder heads and '07-later XL1200 models with Screamin' Eagle Cylinder Heads P/N 16500074 or 16500347. Also Fits '92-'06 XL1200 models with Screamin' Eagle Cylinder Heads P/N 16500164.

E. SCREAMIN' EAGLE PRO FORGED HIGH-COMPRESSION XL883 TO 1200 CONVERSION PISTON KIT

Convert your XL883 to a full 1200cc with this Piston Kit. These forged pistons have a redesigned "dished" top that has been optimized for use with stock 883 heads. Compression ratio is increased to 10:1 and works great with Screamin' Eagle cams. Kit includes pistons, rings, pins and circlips. All EFI models require ECM calibration (priced separately). For race application only.

Fits '86-later XL883 models with stock heads. Requires separate purchase of 1200cc cylinders and gaskets.

22698-01A	Standard Bore.	\$279.95
22700-01A	+.010" o/s.	\$279.95

Street™ Stage Upgrades

STREET™ REVOLUTION X™ POWERTRAIN

Screamin' Eagle® Stage upgrades offer performance configurations engineered to generate specific torque and horsepower gains. Eliminating all the guesswork and trial-and-error testing normally associated with engine modifications, Stage upgrades include everything you need to enhance your bike's performance. You can start with key components that give you a bump in power right now, add components as time and budget permits, or you can go for it all at once.



STAGE I

INTAKE + EXHAUST + TUNING

The easiest and most cost effective step to improve your motorcycle's performance is to increase the air flow into and out of the engine. A high-flow air cleaner and system-matched slip-on mufflers provide horsepower and torque improvements you can feel throughout the RPM range, and serve as the core components for all performance upgrades. ECM calibration is required to tune the fuel flow and timing required to accommodate the improved air flow.

Stage I upgrade can be installed without engine disassembly. No special tools are required. Requires ECM tuning.







The street legal and/or street compliant statements may not apply to markets outside of the United States.







A. EXTREME BILLET AIR CLEANER KIT - AGITATOR

STREET™ REVOLUTION X™ 11

Stage I Upgrade – Intake

A. SCREAMIN' EAGLE® EXTREME BILLET AIR CLEANER KIT

The bold styling of this intake system looks just as impressive as the long patch of burnout rubber you just laid down. The forged billet aluminum cover tops off a cast back plate with integral breather for a smooth transition to the throttle body. The race-inspired air cleaner is engineered to flow high volumes of air and the washable pleated element provides the ideal combination of efficiency and engine protection. Available in your choice of style and finish, this easy-to-install kit includes all mounting hardware and rain sock. All models require ECM calibration (priced separately). For race application only.

Fits '15-later XG models. Recalibration is required for proper installation.

29400208	Agitator – Cut Back Gloss Black.	\$349.95
29400207	Chisel – Cut Back Gloss Black.	\$349.95



A. EXTREME BILLET AIR CLEANER KIT - CHISEL



A. EXTREME BILLET AIR CLEANER KIT –
AGITATOR



A. EXTREME BILLET AIR CLEANER KIT – CHISEL

Street legal and/or street compliant statements refer to product meeting 50-State emissions and noise standards in the United States.

The street legal and/or street compliant statements may not apply to markets outside of the United States.

Notice: The prices appearing in this catalog are the manufacturer's suggested retail prices. Actual retail prices may vary.

112 STREET™ REVOLUTION X™

Stage I Upgrade - Intake

A. SCREAMIN' EAGLE® PERFORMANCE AIR CLEANER KIT – STREET ROD®

This kit provides a freer breathing capability to pump-up the power of your EFI-equipped motorcycle. Air Cleaner features a washable, high-flow, oiled cotton media element. Kit includes a high-flow air filter element, Screamin' Eagle® Air Cleaner Medallion and all required hardware. ECE and 50-State U.S. EPA compliant.

29400350

Fits '17- later XG750A models.

Also available:

SCREAMIN' EAGLE AIR CLEANER INSERT

Dress your air cleaner in style. Easy-to-install medallion features brilliant Screamin' Eagle script set against a rich black background. Self-adhesive backing for easy installation.

Fits '17-later XG750A models.

\$19.95

\$79.95

₿

B. SCREAMIN' EAGLE PERFORMANCE AIR CLEANER KIT - STREET

This kit provides a freer breathing capability to pump-up the power of your EFI-equipped motorcycle. Air Cleaner features a washable high-flow, oiled cotton media element. Kit includes a high-flow air filter element, Screamin' Eagle Air Cleaner Medallion and all required hardware. 50-State U.S. EPA compliant.

29400197

Fits '15-later XG models (except XG750A). '17-later models require recalibration with Screamin' Eagle Pro Street Tuner (sold separately). Labor cost not included. See Dealer for details.

Also available:

SCREAMIN' EAGLE AIR CLEANER MEDALLION

Dress your air cleaner in style. Easy-to-install medallion features brilliant Screamin' Eagle script and Harley-Davidson® lettering set against a rich black background. Self-adhesive backing for easy installation.

61300364A

\$19.95

Fits '15-later XG models (except XG750A)

C. SCREAMIN' EAGLE 10MM PHAT SPARK PLUG WIRES

Fat 10mm plug wires add dimension and style to your ride. Screamin' Eagle boot design and suppression core wires ensure solid connection and maximum voltage transfer between coil and plugs. Screamin' Eagle logo printed along the wire to add style.

Fits '15-later XG models.

31600048A	Black.	\$29.95
31600054A	Red.	\$29.95
31600051A	Orange.	\$29.95

D. MUFFLER END CAP - EDGE CUT

This Edge Cut End Cap kit allows you to personalize your Original Equipment mufflers. These easy-to-install caps are dressed with the same black-anodized finish as the Edge Cut Collection for a consistent look front to back and feature machined aluminum accents for a modern touch.

65100056 Fits '15-later XG models (except XG750A) with Original Equipment muffler.

\$89.95





A. SCREAMIN' EAGLE PERFORMANCE AIR CLEANER KIT - STREET ROD





B. SCREAMIN' EAGLE PERFORMANCE AIR CLEANER KIT - STREET





C. SCREAMIN' EAGLE 10MM PHAT SPARK PLUG WIRES





Street legal and/or street compliant statements refer to product meeting 50-State emissions and noise standards in the United States.

The street legal and/or street compliant statements may not apply to markets outside of the United States.



E. SCREAMIN' EAGLE STREET PERFORMANCE SLIP-ON MUFFLER



F. SCREAMIN' EAGLE NIGHTSTICK 2-INTO-1 SLIP-ON MUFFLER – JET BLACK



G. SCREAMIN' EAGLE BUCKSHOT EXHAUST SHIELD KIT - JET BLACK

STREET™ REVOLUTION X™ 113

Stage I Upgrade - Exhaust

E. SCREAMIN' EAGLE® STREET PERFORMANCE SLIP-ON MUFFLER

These street-compliant high-flow mufflers have been specifically tuned to deliver an aggressive exhaust note and improved performance. Developing a rich exhaust note throughout the RPM range, these mufflers provide deep base rumble and a throaty tone while on the throttle. The heat-resistant satin black ceramic finish complements the blacked-out look of the Street Rod® model, and the contrasting bright stainless end cap is finished with a laser-engraved Screamin' Eagle logo for a finishing touch.

64900683

\$324.95

Fits '17-later XG750A models. All models require ECM calibration with Screamin' Eagle® Pro Street Tuner (sold separately). 50-State U.S. and ECE compliant.

F. SCREAMIN' EAGLE NIGHTSTICK 2-INTO-1 SLIP-ON MUFFLER – JET BLACK*

₽

Tuned by the factory for the ultimate combination of rich tone and legal sound levels, this slip-on muffler is the perfect match for your Harley-Davidson® model. The high-flow design of the external diffusion discs produces plenty of low-end "guts" to get your bike away from the light and a fat torque curve that gets you quickly around slow-moving traffic. The multiple stainless steel diffusion discs and domed end cap deliver an aggressive raspy sound. Available in jet black finish, these long and lean pipes feature an embossed Screamin' Eagle logo. Easy-to-install. 50-State U.S. EPA compliant.

64900220

\$349.95

Fits '15-later XG models (except XG750A). '17-later models require recalibration with Screamin' Eagle Pro Street Tuner (sold separately).

G. SCREAMIN' EAGLE BUCKSHOT EXHAUST SHIELD KIT – JET BLACK

These custom exhaust shields feature a perforated Buckshot design to expose the head pipe for a raw rebellious look. These exhaust shields are a perfect match for Original Equipment or Screamin' Eagle muffler and complement the blacked out Harley-Davidson Street® model. Manufactured to Original Equipment standards for exacting fit, the easy-to-install kit includes front and rear head pipe shields.

65400167

\$149.95

Fits '15-later XG models.

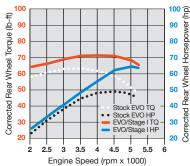
Street legal and/or street compliant statements refer to product meeting 50-State emissions and noise standards in the United States.

The street legal and/or street compliant statements may not apply to markets outside of the United States.

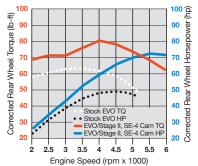
EVOLUTION® 1340 POWERTRAIN

Screamin' Eagle® Stage upgrades offer performance configurations engineered to generate specific torque and horsepower gains. Eliminating all the guesswork and trial-and-error testing normally associated with engine modifications, Stage upgrades include everything you need to enhance your bike's performance. You can start with key components that give you a bump in power right now, add components as time and budget permits, or you can go for it all at once.





EVOLUTION® 1340 STAGE I – CARBURETED	***
Air Cleaner and Breather Kit	29543-99B
Dynojet Kit	29045-97A
Slip-Fit Mufflers	



EVOLUTION 1340 STAGE II – CARBURETED: TORQUE	***
Air Cleaner and Breather Kit	29543-99B
Dynojet Thunderslide Kit	29935-98
SE-4 Bolt-In Camshaft	25752-97
Slip-Fit Mufflers	

€ 100	100 <u>a</u>
90	90 Ja
80 ad	80 OG
P 70	70 유
₩ 60	60 <u>ee</u>
50	50 ≥
Outcotted Rear Wheel Tordine (I)—1) Stock EVO TO Stock EVO TO Stock EVO TO Stock EVO TH EVO/Stage III T/TO— EVO/Stage III T/TO—	100 90 80 80 80 60 60 40 90 80 80 80 80 80 80 80 80 80 8
Stock EVO HP EVO/Stage III T/TQ — EVO/Stage III T/HP	30 July
20	20 $\bar{\delta}$
2 25 3 35 4 45 5 55 6	6
Engine Speed (rpm x 1000)	

EVOLUTION 1340 STAGE III – CARBURETED: TORQUE	***
Air Cleaner and Breather Kit	29543-99B
Dynojet Thunderslide Kit	29935-98
SE-4 Bolt-In Camshaft	25752-97
Forged 10.2:1 Pistons	22195-98
Slip-Fit Mufflers	

\$89.95

\$84.95

·//-



A. SCREAMIN' EAGLE PRO AIR CLEANER AND BREATHER KIT – CARBURETED EVOLUTION 1340-EQUIPPED MODELS



B. SCREAMIN' EAGLE PRO BIG BORE 44MM CV CARBURETOR KIT



C. SCREAMIN' EAGLE PRO BIG BORE INTAKE MANIFOLD

EVOLUTION® 1340 115

Builders Components

A. SCREAMIN' EAGLE® PRO AIR CLEANER AND BREATHER KIT – CARBURETED EVOLUTION® 1340-EQUIPPED MODELS

Back plate includes cast-in venturi and improved mounting system. Larger filter element is washable, does not require oiling, and provides more capacity for bigger air flows and power. Breather manifold and all required hardware are included. For race application only.

543-99B \$159

Fits '93 '99 Evolution® 1340-equipped models equipped with stock CV carburetor, 42mm or 45mm Flatslide carburetor or 44mm CV carburetor.

B. SCREAMIN' EAGLE PRO BIG BORE 44MM CV CARBURETOR KIT

This carb kit is exclusive to Screamin' Eagle® parts. The CV (constant velocity) design creates smooth air/fuel delivery for exceptional low- and mid-range power. The big 44mm bore allows this carb to feed even the most air hungry engine at high RPM. Easy-to-install with stock cables. Screamin' Eagle® Intake Manifold required for proper fitment. Separate purchase of Screamin' Eagle High-Flow Air Cleaner Kit is recommended for optimal performance. This 44mm CV carburetor is not cruise-control compatible. For race application only.

27934-99 \$309.95

Fits '90-'99 carbureted Evolution 1340-equipped models, '99-'06 carbureted Twin Cam-equipped models.

C. SCREAMIN' EAGLE PRO BIG BORE INTAKE MANIFOLD

This intake manifold is required for use with the Screamin' Eagle 44mm CV and 45mm Flatslide Carburetors. Can also be used with 42mm Flatslide or your stock CV carburetor. For race application only.

29636-99

Fits '90-'99 Evolution 1340-equipped models.

Also available: (not shown)

DYNOJET® KIT

A premium performance modification kit for models with Original Equipment CV carburetors. Works well with free-breathing intake and exhaust. **For race application only.**

045-97B

Fits '96-'06 Evolution-equipped XL883 and XL1200 models (except 1200S) and 1340-equipped models with Original Equipment CV carburetors.

Street legal and/or street compliant statements refer to product meeting 50-State emissions and noise standards in the United States.

The street legal and/or street compliant statements may not apply to markets outside of the United States.

Notice: The prices appearing in this catalog are the manufacturer's suggested retail prices. Actual retail prices may vary.

116 EVOLUTION® 1340

Builders Components

A. SCREAMIN' EAGLE® RACE VALVE SPRING KIT*

This straight coil double spring Race Valve Spring Kit will allow the engine to rev to 7000 RPM and enable the use of higher lift cams. Complete kit includes springs, upper and lower collars and valve keys.

B

\$164.95

18281-02A 5/16" dia. Valve Stems. Fits '99-'04 Twin Cam, all Evolution® 1340 and '86-'03 XL models. (not shown)

Also available:

SCREAMIN' EAGLE VALVE SPRING SHIM KIT

This Valve Spring Shim Kit allows the engine builder to adjust spring pressure by combining various thickness shims. The kit is a great help when trying to obtain consistent spring pressure across all valves. Kit includes 12 shims (4 each: .015", .030", .060" thickness).

18226-03 \$11.95

Fits '04-later XL and '05-'17 Twin Cam models equipped with Valve Spring Kit P/N 18344-05. Also fits '99-'04 Twin Cam, all Evolution 1340 and '86-'03 XL models equipped with Valve Spring Kit P/N 18013-03A.

B. SCREAMIN' EAGLE ROLLER ROCKER ARMS

Unique roller-tip design increases strength and reduces valve stem side-loading and tip friction. Built to handle cams with up to .700" lift in high RPM application. Complete kit includes set of four.

17378-98 \$469.99

Fits '84-'99 Evolution 1340-equipped models, '86-later XL and XR models and '99-'17 Twin Cam-equipped models. (Modification is required on Twin Cam rocker covers.)

C. SCREAMIN' EAGLE PRO ROCKER ARMS – 1.725:1 RATIO

Manufactured from the forging used for Original Equipment rocker arms for enhanced integrity, these Screamin' Eagle® Rocker Arms feature a lift ratio of 1.725:1 verses the stock ratio of 1.65. The larger ratio will increase valve opening to enhance power output on larger displacement engines. As with all performance products, these Rocker Arms should be installed by a qualified technician to ensure appropriate clearances between valves and pistons. Kit includes four rocker arms. For.

17396-08 \$194.95

Fits '84-'99 Evolution 1340-equipped models, '86-later XL models and '99-'17 Twin Cam-equipped models.

D. SCREAMIN' EAGLE TAPPETS*

These Screamin' Eagle Tappets incorporate a unique axle, roller and bearing design that increases durability and stability of the tappets. Works well in high horsepower/high RPM applications.

18568-98 \$259.95

Fits '84-'99 Evolution 1340-equipped models and '86-'90 XL models. (set of 4)



A. SCREAMIN' EAGLE RACE VALVE SPRING KIT



B. SCREAMIN' EAGLE ROLLER ROCKER ARMS



C. SCREAMIN' EAGLE PRO ROCKER ARMS - 1.725:1 RATIO


*NOTE: In race applications, high-lift cams and stiff valve springs put extreme pressure on the engine's lifters and pushrods. At 7,000 RPM, instantaneous forces of up to 1200 lbs. can be experienced. This severe dynamic loading can lead to accelerated tappet wear. In these applications, we suggest installation of Screamin' Eagle High-Capacity Tappets and periodic tappet inspection and replacement to maximize engine life.

Street legal and/or street compliant statements refer to product meeting 50-State emissions and noise standards in the United States.

The street legal and/or street compliant statements may not apply to markets outside of the United States.



D. SCREAMIN' EAGLE TAPPETS



E. SCREAMIN' EAGLE PRO EVOLUTION 1340 CAMSHAFTS

1340 CAMSHAFTS Fits '84-'99 carbureted Evolution® 1340-equipped models. Some cams may also be used on EFI Evolution 1340-equipped models in conjunction with an approved ECM calibration. See your Dealer for details.

EVOLUTION® 1340 117 **Builders Components**

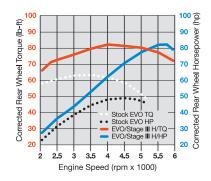
Unique advanced profile design provides exceptional bolt-in power for heavy bikes. Broad torque band from 3000-5500 RPM. For race application only.

25752-97

SE-11 CAM*

This is the next generation SE-1 bolt-in cam for lighter bikes. Advanced profile design creates power from 3500-6000 RPM. This is an awesome horsepower cam in a bolt-in disguise. Unless specified, not for use on EFI models. For race application only.

25753-97 \$199.95



* * *
29543-99B
29935-98
25753-97
22195-98

SCREAMIN' EAGLE PRO EVOLUTION 1340 CAMSHAFT SPECS

Description	Part Number	Lift @ Valve Intake/Exhaust	Duration @.053 Intake/Exhaust		TDC Lift @ Valve Intake/Exhaust
SE-4	25752-97	.505"/.505"	235°/240°	Intake: 20° BTDC/36° ABDC Exhaust: 46° BBDC/14° ATDC	0.189"/.151"
SE-11	25753-97	.508"/.508"	246°/249°	Intake: 19° BTDC/47° ABDC Exhaust: 55° BBDC/14° ATDC	0.181"/.153"

Theoretical, based on rocker arm ratio of 1.65. Valve train components, operation temperature and tolerance stack-up will affect actual lifts.

*NOTE: 1340 Cams over .510" lift may require case and/or tappet guide machining for cam lobe clearance. '84-'85 model's pistons may need to be fly-cut to obtain proper clearance. Please refer to instruction sheets and service manuals for more detail.

Street legal and/or street compliant statements refer to product meeting 50-State emissions and noise standards in the United States.

The street legal and/or street compliant statements may not apply to markets outside of the United States.

118 EVOLUTION® 1340

Builders Components

A. SCREAMIN' EAGLE® PRO HIGH-COMPRESSION FORGED PISTON KITS FOR SE EVOLUTION® 1340 HEAD-EQUIPPED MODELS*

These 10.5:1 forged pistons, when used with Screamin' Eagle® 1340 Cylinder Heads, are designed to produce high-compression ratios for full race applications. Kits include pins, clips and rings. For race application only.

22767-98 +.010" o/s.

\$299.95

For use only with Screamin' Eagle Performance Cylinder Heads '84-'99 Evolution® 1340-equipped carbureted models. (Not for use with stock Evolution 1340 Cylinder Heads.)

B. SCREAMIN' EAGLE PRO EVOLUTION 1340 HIGH-COMPRESSION CAST PISTON KITS*

These high-compression 10.0:1 cast pistons are designed for use with stock Evolution 1340 Cylinder Heads. These are the value option for increased compression in the 1340 engine with stock heads. Kits include pins, clips and rings. For race application only.

22193-98 +.010" o/s.

\$199.95

₿

Fits '84-'99 Evolution 1340-equipped engines with stock cylinder heads.

C. SCREAMIN' EAGLE HIGH-PERFORMANCE TOP-END GASKET KIT

Rebuild your top-end for performance and improved reliability. This kit features specially designed multi-layered steel head gaskets and includes all the additional Original Equipment gaskets required to do the job. Kit can be used for all stock compression engines or can be used on Evolution 1340 high-compression applications when installed with the "High Tensile" Evolution Cylinder Stud Kit (P/N 16503-01).

17046-98

\$119.95

₿

Fits '84-'99 Evolution 1340-equipped models.

D. SCREAMIN' EAGLE HIGH-PERFORMANCE HEAD GASKET KIT

This kit contains a pair of specially designed laminated steel head gaskets for improved sealing in higher-performance engines. Can be used on stock compression engines or on Evolution 1340 high-compression applications (over 10:1) when installed with High Tensile Evolution Cylinder Stud Kit (P/N 16503-01 or 17004-01).

17056-01

\$49.95

Fits Evolution 1340-equipped models and XL1200 models.



A. SCREAMIN' EAGLE PRO HIGH-COMPRESSION FORGED PISTON KITS FOR SE EVOLUTION 1340 HEAD-EQUIPPED MODELS

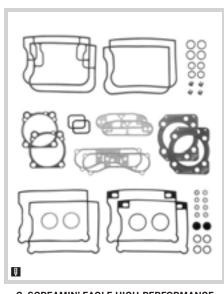


B. SCREAMIN' EAGLE PRO EVOLUTION 1340 HIGH-COMPRESSION CAST PISTON KITS



The street legal and/or street compliant statements may not apply to markets outside of the United States.

ALC: -



C. SCREAMIN' EAGLE HIGH-PERFORMANCE TOP-END GASKET KIT



D. SCREAMIN' EAGLE HIGH-PERFORMANCE HEAD GASKET KIT

V-ROD® REVOLUTION® POWERTRAIN

Screamin' Eagle® upgrades offer performance configurations engineered to generate specific torque and horsepower gains. Eliminating all the guesswork and trial-and-error testing normally associated with engine modifications, these components include everything you need to enhance your bike's performance. You can start with key components that give you a bump in power right now, add components as time and budget permits, or you can go for it all at once.



120 V-ROD® REVOLUTION®

Builders Components

A. SCREAMIN' EAGLE® PRO STAGE II KIT – **X** VRSC™ MODELS

Increase your VRSC™ model's top-end horsepower and race track performance. When paired with your choice of race-use exhaust system, the Screamin' Eagle® Pro intake and exhaust cams, tuned-length short velocity stacks and a high-flow air cleaner combine to produce a solid 20-horsepower boost at the rear wheel. Kit includes cam gaskets that permit this Stage Kit to be installed without removing the engine from the frame. The lower air cleaner box can be modified to improve the air flow (template included). All models require ECM calibration.

30076-09 \$499.95

Fits '08-'17 VRSC and '07 VRSCX models. Installation requires modification of the lower air cleaner box for relocation of the temperature sensor. Installation requires separate purchase of Valve Shims.

Lift @ Valve -

Intake/Exhaust: .490"/.464"

Duration @ .053 -

Intake/Exhaust: 256°/258

Timing @ .053 Lift -

Open/Close Intake: 20° BTDC/56° ABDC

Timing @ .053 Lift -

Open/Close Exhaust: 57° BBDC/21° ATDC

TDC Lift @ Valve -

Intake/Exhaust: .143"/.142"

B. SCREAMIN' EAGLE PRO VRXSE DESTROYER™ :BIG BORE THROTTLE BODY KIT

This bolt-on kit boasts a 58mm throttle body, compared to 53mm stock throttle body. Can be used with stock injectors or with VRXSE Performance Injector Kit P/N 27791-05. Recalibration required. For race application only.

27670-05 Fits '02-'17 VRSC models.

Also available: (not shown)

SCREAMIN' EAGLE PRO VRXSE DESTROYER PERFORMANCE INJECTOR KIT

This performance injector kit features 6-hole, twin jet injectors that flow 30% more fuel, compared to stock injectors. Recalibration required. **For race application only.**

27791-05 \$32

Fits '02-'17 VRSC models equipped with P/N 27670-05

Destroyer® Big Bore Throttle Body Kit.

C. SCREAMIN' EAGLE PERFORMANCE AIR CLEANER FOR VRSC MODELS

This high-flow air cleaner provides the clean stable air the engine needs for maximum performance. The washable filter element does not require oiling.

29793-02C Fits '02-'17 VRSC models. **\$64.9**!

D. SCREAMIN' EAGLE PERFORMANCE SLIPPER CLUTCH FOR VRSC MODELS

This clutch offers reduced lever effort and improved performance. The unique "slip and assist" ramp system opens the two halves of the clutch hub slightly during high loads to the drivetrain, allowing a moderate slip that reduces shock to the drivetrain during rapid downshifting. The resulting reduction in wheel hop allows maximum contact between the tire and the road in wet or slippery conditions. Clutch lever effort is also reduced by 20% in 1130cc and 30% on 1250cc applications.

37938-08KA

\$239.95

\$499.95

₿

Fits '02-'07 VRSC models.

Street legal and/or street compliant statements refer to product meeting 50-State emissions and noise standards in the United States.

The street legal and/or street compliant statements may not apply to markets outside of the United States.

Notice: The prices appearing in this catalog are the manufacturer's suggested retail prices. Actual retail prices may vary.



A. SCREAMIN' EAGLE PRO STAGE II KIT - VRSC MODELS



B. SCREAMIN' EAGLE PRO VRXSE DESTROYER BIG BORE THROTTLE BODY KIT



C. SCREAMIN' EAGLE PERFORMANCE AIR CLEANER FOR VRSC MODELS



D. SCREAMIN' EAGLE PERFORMANCE SLIPPER CLUTCH FOR VRSC MODELS

SCREAMIN' EAGLE® MULTI-FIT ACCESSORIES

When building a performance powertrain, don't overlook the small stuff. After all, good clean air and a powerful spark are essential for maximum power and engine life. Air cleaner covers and washable K&N® air filters are available to dress your bike in style while maximizing the flow of air to your engine. And Screamin' Eagle® premium spark plugs and plug wires will keep the fire burning.



Air Cleaner Covers

A. SCREAMIN' EAGLE® ROUND AIR CLEANER COVER - RATCHET

The Ratchet Air Cleaner Cover trims the face of the Screamin' Eagle® Round Air Cleaner filter in style. Ideal for use with Extreme open face filters, the forged aluminum cover wraps the leading edge of the filter element, covering the rubber gasket without restricting the airflow. The Ratchet Cover is finished in rich black, and features a center bar with Screamin' Eagle script and a lugged outer ring. The kit includes a black filler plate to cover the unfinished face of standard High Flow filter for a clean blacked-out appearance.

51300845

Fits '18-later Softail® and '17-later Touring and Trike models

equipped with Screamin' Eagle round High Flow Air Cleaner.

B. SCREAMIN' EAGLE ROUND AIR CLEANER COVER -

The unique open slot design of the Calibre Air Cleaner Cover maximizes style without compromising performance. Ideal for use with Extreme open face filters, the forged aluminum cover wraps the leading edge of the filter element, covering the rubber gasket without restricting the airflow. The gloss black Calibre Cover features 3 radiused slots cut into the face and a Screamin' Eagle logo prominently on display. The kit includes a black filler plate to cover the unfinished face of standard High Flow filter for a clean blacked-out appearance.

61300846

149.95

Fits '18-later Softail and '17-later Touring and Trike models equipped with Screamin' Eagle round High Flow Air Cleaner.

C. AIR CLEANER TRIM KITS

The perfect blend of performance and style. Available in a wide variety of styles, this bolt-on Air Cleaner Trim is sized to cover the face of most Screamin' Eagle Round High-Flow Air Cleaners. You can continue the look of your custom collection while maximizing air flow to the engine. Model-specific rain socks are available to protect the open element during inclement weather.

Fits Evolution® 1340 models, '99-'08 Dyna, '00-'15 Softail (except FLS, FLSS, FLSTSB and FXS) and '99-'13 Touring and Trike models equipped with oval-shaped Original Equipment air cleaner cover. Also fits models equipped with Screamin' Eagle Round High-Flow Air Cleaner Kits with separate purchase of Rain Sock Kit P/N 28728-10 or Air Cleaner Trim Installation Kit P/N 12400158.

61400339	Brass Collection.	\$114.95
61300057	Dark Custom Collection.	\$114.95
27956-10	Number One Skull Collection.	\$49.95
29400366	Willie G Skull – Black.	\$49.95
29417-04	Willie G Skull - Chrome.	\$49.95
61400323	Airflow Collection.	\$59.95
29328-99	Live To Ride Collection – Gold.	\$49.95






A. SCREAMIN' EAGLE ROUND AIR CLEANER COVER - RATCHET





B. SCREAMIN' EAGLE ROUND AIR CLEANER COVER - CALIBRE



C. AIR CLEANER TRIM KITS – BRASS COLLECTION



C. AIR CLEANER TRIM KITS – DARK CUSTOM



C. AIR CLEANER TRIM KITS -#1 SKULL



C. AIR CLEANER TRIM KITS – WILLIE G SKULL

Tables on the second of the se

C. AIR CLEANER TRIM KITS – AIRFLOW



C. AIR CLEANER TRIM KITS – LIVE TO RIDE



D. NOSTALGIC BAR & SHIELD LOGO AIR CLEANER COVER



E. SMOOTH AIR CLEANER COVER



F. BOBBER-STYLE ROUND AIR CLEANER COVER – CHROME



F. BOBBER-STYLE ROUND AIR CLEANER COVER – GLOSS BLACK





G. SCREAMIN' EAGLE AIR CLEANER RAIN SOCK (SHOWN WITH #1 SKULL AIR CLEANER TRIM)

SE PRO PERFORMANCE 123

Air Cleaner Covers

D. NOSTALGIC BAR & SHIELD LOGO AIR CLEANER COVER

Get a polished look with an extra dose of heritage with the Nostalgic Collection–chrome-plated air cleaner covers featuring an original-style Bar & Shield logo and a stamped "Made in U.S.A." An easy-to-install trip down memory lane, each cover is hand-polished and chrome-plated to a brilliant finish. Available in oval and round configurations, the air cleaner kit includes polished stainless steel mounting hardware.

29138-91A Round.

\$79.95

Fits '90-'99 carbureted (CV) Evolution® 1340-equipped models. Also fits '07-later XL and '99-'17 Twin Cam models equipped with Screamin' Eagle® Round High-Flow Air Cleaners when installed with Gasket Kit P/N 29591-99 (sold separately).

E. SMOOTH AIR CLEANER COVER

Wrap your Screamin' Eagle round air cleaner element in style. The mirror chrome low-profile Air Cleaner Cover shields the element and opens breathing space between the backing plate and the cover. Cut-away bottom design exposes the air cleaner element to maximize the airflow. Easy-to-install, the one-piece cover is the ideal complement to the Chrome Air Cleaner Back Plate P/N 29510-05.

29153-07

\$49.95

Fits '07-later XL models equipped with Screamin' Eagle Round Filter Air Cleaner Kits and '99-'17 Twin Cam models equipped with Screamin' Eagle Round High-Flow Air Cleaner Kits.

F. BOBBER-STYLE ROUND AIR CLEANER COVER

Low-profile round air cleaner cover adds an attractive nostalgic look to any bike's profile. This cover can be accented with your choice of stylish air cleaner trim collections (sold separately) for a personalized look. The cover features a cut-away bottom design that exposes the filter element to maximize the airflow when installed with a Screamin' Eagle High-Flow Air Cleaner Kit.

Fits '12-'16 XL1200V and '11-'15 FLS and FXS models with Original Equipment round air cleaner. Also fits models equipped with Screamin' Eagle Round High-Flow Air Cleaner Kits

s Black. \$54.9
ŝ

G. SCREAMIN' EAGLE® AIR CLEANER RAIN SOCK

Add the open-element look to your Screamin' Eagle High Flow style Air Cleaner. This easy-to-install kit allows you to replace the traditional Original Equipment air cleaner cover with custom inserts from one of the H-D® Decorative Collections. Kit includes a breathable mesh cover with classic Bar & Shield logo that stretches over the filter to maximize airflow while protecting the exposed element from the rain. Fits traditional cone-shaped air cleaner elements featured in many Screamin' Eagle Twin Cam Stage Kits.

28728-10 \$25.95

Fits Screamin' Eagle Round High-Flow Air Cleaner Kits.

Also available (not shown):

SCREAMIN' EAGLE AIR CLEANER RAIN SOCK

Protect your exposed-element air cleaner during inclement weather. This mesh cover stretches over the filter to repel moisture that could damage the filter and be drawn into the engine. The breathable cover does not significantly reduce air flow to the engine.

29400363 For Round High-Flow Filter. \$25.9 Fits '18-later Softail® and '17-later Touring and Trike models equipped with Screamin' Eagle High-Flow Air Cleaners with round perimeter flow air cleaner element.

29493-05A For Heavy Breather Filter. **\$19.95** Fits models equipped with Screamin' Eagle Heavy Breather Air Cleaner Kits (except Compact Heavy Breather P/N 28716-10, Heavy Breather Elite P/N 29400173, 29400172 or 29400285, and Milwaukee-Eight® Heavy Breather P/N 29400263 or 29400264).

Air Filtors

A. SCREAMIN' EAGLE® HIGH-FLO K&N® REPLACEMENT AIR FILTER ELEMENT

K&N® replacement air filters are engineered to improve airflow for increased horsepower and quicker acceleration. K&N filters provide excellent filtration, and because they are washable and reusable, you can clean the filter whenever conditions demand. Designed as direct replacements for specified fitments.

₿

1. 29400020 High-Flow – Multi-fit. **\$59.**9 Fits '07-later XL, '99-'07 Dyna®, '00-'15 Softail® and '99-'07

Fits '07-later XL, '99-'07 Dyna®, '00-'15 Softail® and '99-'07 Touring models equipped with High-Flow Air Cleaner Kits. Replacement for P/N 29442-99E.

1. 29400358 High-Flow – Multi-fit. \$59.95

Fits '18-later Softail and '17-later Touring and Trike models equipped with round High-Flow Air Cleaner P/N 29400355 or 29400356.

2. 29400021 High-Flow – Dyna. **\$59.95** Fits '08-'17 Dyna models equipped with High-Flow Air

Fits '08-'17 Dyna models equipped with High-Flow Air Cleaner Kits. Replacement for P/N 29385-08.

3. 29400019 High-Flow – Touring. \$59.95 Fits '16-'17 Softail and '08-'16 Touring and Trike models equipped with High-Flow Air Cleaner Kits. Replacement for P/N 29244-08.

4. 29400247 High-Flow – Wedge

Milwaukee-Eight® Engine. \$69.95

Fits '17-later Touring and Trike models equipped with Wedge High-Flow Air Cleaner Kit P/N 29400245 or 29400246.

5. 29400065 Extreme Billet. \$59.95

Fits '15-later XG, '16-'17 Softail, and '08-later Touring and Trike models equipped with Extreme Billet Agitator and Chisel Air Cleaner Kits.

5. 29400359 Extreme. **\$69.99** Fits '18-later Softail and '17-later Touring and Trike models equipped with round High-Flow Air Cleaner P/N 29400357.

5. 29400118 Extreme Billet & Rail. **\$59.95** Fits '07-later XL, '08-'17 Dyna and '08-'15 Softail and models

Fits '07-later XL, '08-'17 Dyna and '08-'15 Softail and models equipped with Extreme Billet Chisel and Agitator or Rail Collection Air Cleaner Kits.

6. 29400109 Burst Collection. **\$59.9**

Fits '08-'17 Dyna and Softail models, '08-'16 Touring and Trike models equipped with Burst Collection Air Cleaner Kits.

7. 29400022A Ventilator – Multi-fit. \$59.95 Fits models equipped with Twin-Cam Ventilator and Extreme Billet Ventilator Performance Air Cleaner Kits. Replacement for P/N 29670-09.

8. 29400293 Ventilator -

Milwaukee-Eight Engine. \$59.95

Fits '18-later Softail, '17-later Touring and Trike models equipped with Ventilator Air Cleaner P/N 29400298 or 29400299.

9. 29424-05B Heavy Breather – Multi-fit, Chrome. **\$89.95** Fits models equipped with Heavy Breather Kit P/N 29098-09, 29299-08, 29080-09 or 29264-08.

9. 29702-08B Heavy Breather – Touring, Chrome. **\$89.95** Fits models equipped with Heavy Breather Kit P/N 29006-09B, 29253-08B, 29000065 or 29400105.

29400297 Heavy Breather – Touring, Black. **\$119.95** Fits '16-'17 FXDLS and models equipped with Heavy Breather Kit P/N 29006-09B, 29253-08B, 29000065 or 29400105.

10. 28714-10 Heavy Breather – Compact, Chrome. \$89.95 Fits '08-'16 Touring and Trike models equipped with Compact Heavy Breather Kit P/N 28716-10A.

11. 29400141 Heavy Breather Elite, Chrome. \$99.95 Fits models equipped with Screamin' Eagle® Heavy Breather Elite Performance Air Cleaner Kit P/N 29400172 and 29400173

27300139 Heavy Breather Elite, Black. **\$119.95** Replacement air filter for models equipped with Screamin' Eagle Heavy Breather Elite Performance Air Cleaner Kit P/N 29400285.

12. 29400276 Heavy Breather -

Milwaukee-Eight Engine, Black. \$99.95 Fits '18-later Softail, '17-later Touring and Trike models equipped with Heavy Breather Air Cleaner P/N 29400263 or 29400264.

13. 29400275 Heavy Breather -

Milwaukee-Eight Engine, Chrome. **\$99.95**oftail '17-later Touring and Trike models

Fits '18-later Softail, '17-later Touring and Trike models equipped with Heavy Breather Air Cleaner P/N 29400263 or 29400264.

Street legal and/or street compliant statements refer to product meeting 50-State emissions and noise standards in the United States.

The street legal and/or street compliant statements may not apply to markets outside of the United States.



A. SCREAMIN' EAGLE HIGH-FLO K&N REPLACEMENT AIR FILTER ELEMENT



A. SCREAMIN' EAGLE HIGH-FLO K&N REPLACEMENT AIR FILTER ELEMENT - HEAVY BREATHER




A. SCREAMIN' EAGLE HIGH-FLO K&N REPLACEMENT AIR FILTER ELEMENT – MILWAUKEE-EIGHT HEAVY BREATHER



B. SCREAMIN' EAGLE 10MM PHAT SPARK PLUG WIRES - RED



B. SCREAMIN' EAGLE 10MM PHAT SPARK PLUG WIRES - ORANGE



B. SCREAMIN' EAGLE 10MM PHAT SPARK PLUG WIRES – BLACK



C. SCREAMIN' EAGLE 10MM PHAT SPARK PLUG WIRES - CUT TO LENGTH

Spark Plug Wires

B. SCREAMIN' EAGLE® 10MM PHAT SPARK PLUG WIRES

Fat 10mm plug wires add dimension and style to your ride. Screamin' Eagle® boot design and suppression core wires ensure solid connection and maximum voltage transfer between coil and plugs. Screamin' Eagle script printed along the wire to add style.

Fits '15-later XG models.

31600048A	Black.	\$29.95
31600051A	Orange.	\$29.95
31600054A	Red.	\$29.95
Fits '07-later)	XL models.	
31901-08A	Black.	\$29.95
31902-08A	Orange.	\$29.95
Fits '04-'06 X	L models.	
31958-04B	Black.	\$29.95
31956-04B	Orange.	\$29.95
Fits '86-'03 X	L models (except XL1200S).	
32092-98B	Black.	\$29.95
31963-89B	Orange.	\$29.95
Fits '99-'17 Dy	yna® models.	
31930-99C	Black.	\$29.95
31944-99C	Orange.	\$29.95
31937-99C	Red.	\$29.95
Fits '91-'98 Dy	yna, '85-'99 Softail® and '80-'84 Touring	g models
32093-98B	Black.	\$29.95
31964-89C	Orange.	\$29.95
	2.0.11	
Fits '18-later S	Softail models.	
Fits '18-later \$ 31600111	Softail models. Black.	\$54.95
31600111	Black.	\$54.95
31600111 31600113 31600112	Black. Orange. Red. oftail models (except FXCW, FXCWC,	\$54.95 \$54.95
31600111 31600113 31600112 Fits '00-'17 S	Black. Orange. Red. oftail models (except FXCW, FXCWC,	\$54.95 \$54.95 FXS and
31600111 31600113 31600112 Fits '00-'17 S '13-'16 FXSB r	Black. Orange. Red. softail models (except FXCW, FXCWC, nodels). Black.	\$54.95 \$54.95 FXS and \$29.95
31600111 31600113 31600112 Fits '00-'17 S '13-'16 FXSB r 31907-08A	Black. Orange. Red. softail models (except FXCW, FXCWC, nodels).	\$54.95 \$54.95 FXS and \$29.95 \$29.95
31600111 31600113 31600112 Fits '00-'17 S '13-'16 FXSB r 31907-08A 32360-00C 32359-00C	Black. Orange. Red. softail models (except FXCW, FXCWC, models). Black. Orange.	\$54.95 \$54.95 FXS and \$29.95 \$29.95
31600111 31600113 31600112 Fits '00-'17 S'13-'16 FXSB r 31907-08A 32360-00C 32359-00C Fits '08-'16 FX	Black. Orange. Red. softail models (except FXCW, FXCWC, nodels). Black. Orange. Red.	\$54.95 \$54.95 FXS and \$29.95 \$29.95
31600111 31600113 31600112 Fits '00-'17 S '13-'16 FXSB r 31907-08A 32360-00C 32359-00C	Black. Orange. Red. forftail models (except FXCW, FXCWC, nodels). Black. Orange. Red. KCW, FXCWC, FXS and FXSB models.	\$54.95 \$54.95 FXS and \$29.95 \$29.95 \$29.95
31600111 31600113 31600112 Fits '00-'17 S'13-'16 FXSB n 31907-08A 32360-00C 32359-00C Fits '08-'16 FX 31965-08A 31967-08A	Black. Orange. Red. softail models (except FXCW, FXCWC, nodels). Black. Orange. Red. KCW, FXCWC, FXS and FXSB models. Black.	\$54.95 \$54.95 FXS and \$29.95 \$29.95 \$29.95
31600111 31600113 31600112 Fits '00-'17 S'13-'16 FXSB n 31907-08A 32360-00C 32359-00C Fits '08-'16 FX 31965-08A 31967-08A	Black. Orange. Red. forftail models (except FXCW, FXCWC, nodels). Black. Orange. Red. KCW, FXCWC, FXS and FXSB models. Black. Red.	\$54.95 \$54.95 FXS and \$29.95 \$29.95 \$29.95 \$29.95
31600111 31600113 31600112 Fits '00-'17 S '13-'16 FXSB r 31907-08A 32360-00C 32359-00C Fits '08-'16 F) 31965-08A 31967-08A Fits '17-later T 31600108	Black. Orange. Red. forftail models (except FXCW, FXCWC, nodels). Black. Orange. Red. KCW, FXCWC, FXS and FXSB models. Black. Red. Fouring and Trike models.	\$54.95 \$54.95 FXS and \$29.95 \$29.95 \$29.95 \$29.95 \$29.95 \$29.95
31600111 31600113 31600112 Fits '00-'17 S'13-'16 FXSB r 31907-08A 32360-00C 32359-00C Fits '08-'16 FX 31965-08A 31967-08A Fits '17-later T	Black. Orange. Red. forftail models (except FXCW, FXCWC, nodels). Black. Orange. Red. KCW, FXCWC, FXS and FXSB models. Black. Red. Fouring and Trike models. Black. Black.	\$54.95 \$54.95 FXS and \$29.95 \$29.95 \$29.95 \$29.95 \$54.95 \$54.95
31600111 31600113 31600112 Fits '00-'17 S'13-'16 FXSB r 31907-08A 32360-00C 32359-00C Fits '08-'16 F) 31965-08A 31967-08A Fits '17-later T 31600108 31600110 31600109	Black. Orange. Red. forftail models (except FXCW, FXCWC, models). Black. Orange. Red. KCW, FXCWC, FXS and FXSB models. Black. Red. Touring and Trike models. Black. Orange.	\$54.95 \$54.95 FXS and \$29.95 \$29.95 \$29.95 \$29.95 \$54.95 \$54.95
31600111 31600113 31600112 Fits '00-'17 S'13-'16 FXSB r 31907-08A 32360-00C 32359-00C Fits '08-'16 F) 31965-08A 31967-08A Fits '17-later T 31600108 31600110 31600109	Black. Orange. Red. forftail models (except FXCW, FXCWC, nodels). Black. Orange. Red. KCW, FXCWC, FXS and FXSB models. Black. Red. Fouring and Trike models. Black. Orange. Red. Red. Red. Red. Red. Red. Red. Re	\$54.95 \$54.95 FXS and \$29.95 \$29.95 \$29.95 \$29.95 \$54.95 \$54.95
31600111 31600113 31600112 Fits '00-'17 S '13-'16 FXSB n 31907-08A 32360-00C 32359-00C Fits '08-'16 F) 31965-08A 31967-08A Fits '17-later T 31600108 31600109 Fits '09-'16 To	Black. Orange. Red. forftail models (except FXCW, FXCWC, nodels). Black. Orange. Red. KCW, FXCWC, FXS and FXSB models. Black. Red. Fouring and Trike models. Black. Orange. Red. Orange. Red. Orange. Red. During and Trike models.	\$54.95 \$29.95 \$29.95 \$29.95 \$29.95 \$29.95 \$29.95 \$54.95 \$54.95 \$54.95
31600111 31600113 31600112 Fits '00-'17 S '13-'16 FXSB r 31907-08A 32360-00C 32359-00C Fits '08-'16 F) 31965-08A 31967-08A Fits '17-later T 31600108 31600110 31600109 Fits '09-'16 To 32303-08A	Black. Orange. Red. forftail models (except FXCW, FXCWC, nodels). Black. Orange. Red. KCW, FXCWC, FXS and FXSB models. Black. Red. Fouring and Trike models. Black. Orange. Red. Orange. Red. During and Trike models. Black. Black. Orange. Red. During and Trike models. Black.	\$54.95 \$54.95 FXS and \$29.95 \$29.95 \$29.95 \$29.95 \$54.95 \$54.95 \$54.95 \$29.95
31600111 31600113 31600112 Fits '00-'17 S'13-'16 FXSB n' 31907-08A 32360-00C 32359-00C Fits '08-'16 FX 31965-08A 31967-08A Fits '17-later T' 31600108 31600110 31600109 Fits '09-'16 TC' 32303-08A 32325-08A 32318-08A	Black. Orange. Red. softail models (except FXCW, FXCWC, models). Black. Orange. Red. KCW, FXCWC, FXS and FXSB models. Black. Red. souring and Trike models. Black. Orange. Red. ouring and Trike models.	\$54.95 \$54.95 FXS and \$29.95 \$29.95 \$29.95 \$29.95 \$54.95 \$54.95 \$54.95 \$29.95
31600111 31600113 31600112 Fits '00-'17 S'13-'16 FXSB n' 31907-08A 32360-00C 32359-00C Fits '08-'16 FX 31965-08A 31967-08A Fits '17-later T' 31600108 31600110 31600109 Fits '09-'16 TC' 32303-08A 32325-08A 32318-08A	Black. Orange. Red. forftail models (except FXCW, FXCWC, nodels). Black. Orange. Red. KCW, FXCWC, FXS and FXSB models. Black. Red. Fouring and Trike models. Black. Orange. Red. During and Trike models. Black. Orange. Red. During and Trike models. Black. Orange. Red. During and Trike models. Black. Orange. Red.	\$54.95 \$29.95 \$29.95 \$29.95 \$29.95 \$29.95 \$54.95 \$54.95 \$29.95 \$29.95 \$29.95
31600111 31600113 31600112 Fits '00-'17 S'13-'16 FXSB n' 31907-08A 32360-00C 32359-00C Fits '08-'16 F) 31965-08A 31967-08A Fits '17-later T 31600108 31600110 31600109 Fits '09-'16 Tc 32303-08A 32325-08A 32318-08A Fits '99-'08 Tc	Black. Orange. Red. forftail models (except FXCW, FXCWC, nodels). Black. Orange. Red. KCW, FXCWC, FXS and FXSB models. Black. Red. Fouring and Trike models. Black. Orange. Red. Ouring and Trike models.	\$54.95 \$54.95 \$54.95 \$29.95 \$29.95 \$29.95 \$29.95 \$54.95 \$54.95 \$29.95 \$29.95 \$29.95 \$29.95

C. SCREAMIN' EAGLE 10MM PHAT SPARK PLUG WIRES – CUT TO LENGTH

Fat 10mm plug wires add dimension and style to your ride. Screamin' Eagle boot design and suppression core wires ensure solid connection and maximum voltage transfer between coil and plugs. Screamin' Eagle script printed along the wire to add style.

32095-98B Black. **\$29.95**

Multi-Fit – Cut to length. Fits '86-'03 XL models (except XL1200S), '91-'98 Dyna models, '85-'99 Softail models and '80-'84 Touring models.

Spark Plugs & Heat Wrap

A. SCREAMIN' EAGLE® PERFORMANCE SPARK PLUGS

Screamin' Eagle® Spark Plugs feature double platinum coating for superior erosion resistance and extended life. The V trimmed ground electrode reduces shrouding of the flame front to promote flame propagation, and the fine wire center electrode enhances startups and ignitability. Screamin' Eagle Plugs feature Ribbed Core Technology (RCT) that provides resistance to fouling, and are designed with Original Equipment-style noise suppression to prevent electrical interference with radios and CB communication equipment. Works great in racing applications where rich air/fuel conditions are required. Unique style with Screamin' Eagle logo. Sold in pairs.

B

Standard Compression Applications

Designed for modified engines including performance carburetors, high-flow air cleaners, camshafts, exhaust systems and ignition systems in conjunction with stock compression ratios.

31600106 Standard Compression Applications. **\$19.95** Fits '99-'17 Twin Cam-equipped models, and '86-later Evolution® Sportster® 883, 1100 and 1200 models.

31600085 Standard Compression Applications. **\$19.95** Fits '15-later XG models and '17-later Milwaukee-Eight® engine equipped models (including Stage I, II, III and IV Upgrades).

High Compression Applications


These plugs are designed for high performance applications involving modifications in high-flow air cleaners, camshafts, exhaust, performance heads, ignition components, higher compression ratios above Original Equipment configurations or engines specific for racing applications.

31600105 High Compression Applications. \$19.95
Fits '99-'17 Twin Cam-equipped models. '86-later XL and XR and Evolution 1340 models equipped with Screamin' Eagle Performance Cylinder Heads.

B. SCREAMIN' EAGLE PRO EXHAUST WRAP KIT

Give your bike the ultimate old school look with Screamin' Eagle Exhaust Wrap. This premium exhaust wrap is available in three colors: Bronze, Midnight Grey and Off-White. Each kit includes a 2.0" x 25' roll of exhaust wrap and 10 stainless steel ties, enough to complete any Harley-Davidson® air-cooled model application. For race application only.

65858-08	Midnight Grey.	\$75.95
11100026	Bronze.	\$75.95
65855-08	Off-White.	\$75.95



A. SCREAMIN' EAGLE PERFORMANCE SPARK PLUG






Street legal and/or street compliant statements refer to product meeting 50-State emissions and noise standards in the United States.

The street legal and/or street compliant statements may not apply to markets outside of the United States.

SCREAMIN' EAGLE® CRATE ENGINE & DRIVE TRAIN COMPONENTS

Fresh from the factory, Harley-Davidson® Crate Engines are the ideal platform for building your high-performance ride. And once you've put your heart and soul into achieving just the type of horsepower and torque numbers you crave, we offer everything you need to get all that power to the pavement.



Crate Engines - Twin Cam

SCREAMIN' EAGLE® PRO SE120R HIGH-PERFORMANCE CRATE MOTOR

This track-ready 120 cubic inch Screamin' Eagle® Crate Motor is waiting to provide a racing enthusiast the opportunity to go racing at an affordable price. This engine is designed for bolt-in installation in the Original Equipment-style chassis of your track bike. No special fabrication or engine-mount relocation is required. The crankcase, cylinders and heads are painted black and feature machined aluminum highlights and chrome covers for a stunning "show-and-go" look. When equipped with appropriate high-flow carburetor or throttle body and injectors, an open air induction and tuned exhaust, this engine is capable of producing a reliable 135+ horsepower at the rear wheel. Engines include Manufacturers Statement of Origin (MSO-domestic only).

These race-use engines feature only the finest Screamin' Eagle® components:

- 4.060" big-bore cylinders.
- 4-5/8" stroke SE Pro stroker flywheel and rod assembly.
- 10.5:1 high-compression nickel-plated forged pistons with Teflon coated skirts.
- · Titanium SST piston rings.
- SE-266E high-lift cams.
- Perfect Fit pushrods +.030.
- · SE high-performance lifters.
- CNC-ported MVA heads with automatic compression release (19206-12 and 19220-12 only).
- Machined lower rocker boxes for valve spring collar clearance.
- · Factory-machined engine cases.
- · Unique piston oilers for stroker clearances.
- · Screamin' Eagle performance inner cam bearings.
- · Lefty high-performance crankcase output bearing.
- SE performance spark plugs.
- 120R cam cover and head medallions.
- High volume oil pump.
- Billet cam plate.

Requires separate purchase of appropriate Screamin' Eagle induction system and a high-performance clutch upgrade. Just add your choice of race exhaust, high-flow air cleaner and tuning. For race application only.

19220-16 Black & Chrome. \$5,695.00 Fits '06-'17 Dyna® and '07-'16 Touring (except Twin-Cooled™) models. '06-'13 Dyna and '07-'13 Touring models require separate purchase of Compensator P/N 42200064 or 40100061.

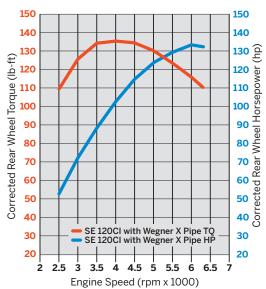
19206-16 Black & Chrome. \$5,995.00 Fits '07-'17 Softail® models. '07-'11 Softail models (except FXCW, FXCWC and '09 FXSTSSE) require separate purchase of Compensator P/N 40100061.

19289-12 Black & Chrome. \$6,195.00 Fits '02-'05 Dyna and '02-'06 Touring models. Touring models require separate purchase of Sprocket Shaft Spacer P/N 24008-03.

19290-12 Black and Chrome. **\$6,195.00** Fits '01-'06 Softail models.



SCREAMIN' EAGLE PRO SE120R HIGH PERFORMANCE CRATE MOTOR



Street Performance Crate Motor

SCREAMIN' EAGLE® SE120ST STREET PERFORMANCE CRATE MOTOR

This street-tuned 120 cubic inch Screamin' Eagle® Crate Motor takes your bagger from mild to wild. This engine is designed for bolt-in installation in the Original Equipment-style chassis of your Touring bike. No special fabrication or engine mount relocation is required. The crankcase, cylinders and heads are painted black, and feature machined aluminum highlights and chrome covers for a stunning "show-and-go" look. Equipped with the ultimate large bore Screamin' Eagle 58mm Throttle Body (18% larger than stock), this engine is capable of producing 106 horsepower and 117 lb-ft of torque at the rear wheel. Engine features One-Year Manufacturers warranty. For best performance results, we recommend combining this engine with your choice of Screamin' Eagle 58mm High-Flow Air Cleaner and the Screamin' Eagle High Flow Exhaust

This engine is 50-State U.S. EPA compliant when used with Original Equipment mufflers or the Screamin' Eagle Street Performance Exhaust System P/N 64800022. All models require ECM calibration (priced separately). U.S. delivered engines include Manufacturers Statement of Origin (MSO).

Developed and tested in Milwaukee, this street-ready motor features the finest Screamin' Eagle components:

• 4.060 big-bore cylinders.

System P/N 64800022.

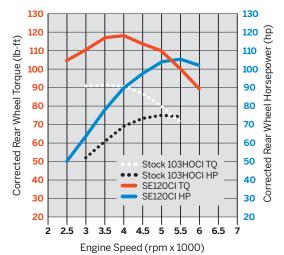
- 4-5/8" stroke SE Pro stroker flywheel and rod assembly.
- 10.5:1 high-compression nickel-plated forged pistons with Teflon® coated skirt.
- · Titanium SST piston rings.
- · SE-259E high-lift cams.
- · Perfect-Fit pushrods.
- SE high-performance lifters.
- CNC-ported MVA heads with automatic compression release.
- Screamin' Eagle Pro High-Flow 58mm EFI Throttle Body, high flow injectors and manifold clamps.
- Machined lower rocker boxes for valve spring collar clearance
- Factory-machined engine cases.
- Unique piston oilers for stroker clearance.
- Screamin' Eagle inner crankcase full complement cam needle bearings.
- SE Lefty high-performance crankcase output bearing and nitride bearing race.
- · SE Performance spark plugs.
- 120ST cam cover and cylinder head medallions.

19221-15

\$5,695.00

Fits 50-State '10-'16 Touring models. Does not fit Twin-CooledTM models. Does not fit Trike. '10 Touring models require Screamin' Eagle Big Twin Compensator Kit P/N 40100061. All models require ECM calibration for proper installation. '10-'13 Touring models can be programmed by Dealer (sold separately). '14-'16 Touring models can be calibrated using the Screamin' Eagle Pro Street Tuner (sold separately).

Twin Cam 103HO Stock vs. SE120ST Crate Motor with Stock Exhaust



Street legal and/or street compliant statements refer to product meeting 50-State emissions and noise standards in the United States.

The street legal and/or street compliant statements may not apply to markets outside of the United States.

Notice: The prices appearing in this catalog are the manufacturer's suggested retail prices. Actual retail prices may vary.

Crate Engines - Twin Cam

JIMS® TWIN CAM RACE ENGINES

The JIMS® Twin Cam Race Engines, available exclusively through Harley-Davidson® dealers, are a complete component package designed to serve as a solid foundation for racers seeking big horsepower and displacement. Developed by JIMS of Camarillo, CA, these race engines are designed to fit within the frame of Harley-Davidson® models originally powered by Evolution® 1340 or air-cooled Twin Cam engines. JIMS Twin Cam Race Engines are NOT street compliant. This engine was developed under Harley-Davidson® license, granted to JIMS for use of specific Harley-Davidson® Twin Cam intellectual property. The JIMS Twin Cam Race engines are based a 356-T6 aluminum crankcase with enough case material to support a bore size up to 4.800 inches. This is not a bored stock case, but a new JIMS crankcase with increased wall thickness for larger bore potential. As a new crankcase, the engine ships with a JIMS serial number and a Manufacturers Statement of Ownership (MSO). For race application only.

JIMS Race Engines are available in black or silver powder coat, color-matched to Original Equipment Harley-Davidson® transmissions. For more details, options, ordering information and pricing, see your Dealer or visit: www.jimsusa.com

Available to fit '91-'17 Dyna®, Softail® and '91-'16 Touring model frames (except Twin-Cooled™ models), including models originally equipped with Evolution engines. For race application only.

JIMS $^{\circ}$ 135 Twin Cam Race Engine Specifications: (with SE High-Flow A/C)

Peak Horsepower 136 Peak Torque 135 Displacement 135CI
Bore x Stroke
Compression Ratio
Intake Valve Diameter
Exhaust Valve Diameter 1.625"
Cam Lift
Intake Port Size

JIMS 131 Twin Cam Race Engine Specifications:

(with SE High-Flow A/C)

Peak Horsepower
Peak Torque
Displacement
Bore x Stroke 4.312" x 4.500"
Compression Ratio
Intake Valve Diameter
Exhaust Valve Diameter 1.625"
Cam Lift
Intake Port Size

JIMS 120 Twin Cam Race Engine Specifications:

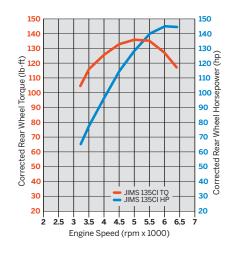
with SE High-Flow A/C

(WILLI SE FIIght-Flow A/C)
Peak Horsepower
Peak Torque
Displacement
Bore x Stroke 4.125" x 4.500"
Compression Ratio
Intake Valve Diameter
Exhaust Valve Diameter 1.625"
Cam Lift
Intake Port Size 1.80"

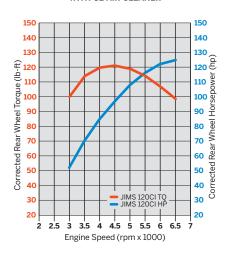
For more details, ordering information and pricing, see your Dealer or visit: www.jimsusa.com



JIMS 135CI TWIN CAM RACE ENGINE WITH SE AIR CLEANER



JIMS 120CI TWIN CAM RACE ENGINE WITH SE AIR CLEANER



Corrected torque and horsepower measured at the rear wheel on a chassis dynamometer. Your results may vary.

Crate Engines - Milwaukee-Eight®



The Milwaukee-Eight® engine has brought a whole new ride to the Harley-Davidson® family. They're the most powerful, coolest-running motors we've ever built. Smoother, stronger and more durable. With crisper throttle response and truer, cleaner sound. Four valves per cylinder, single chaindriven cam, dual spark plugs, counter-balanced and rubber mounted. Developed and proven over countless miles and millions of hours. Every single part is new, engineered to give you more performance and more of the feeling you want from an engine. Today, it's a whole new ride. And now, you can get the most technologically advanced V-Twin engines to refresh your ride. Available in 107Cl and 114Cl configurations, these Milwaukee-Eight engines are street compliant when installed in the models specified. Manufactured to the latest specifications, these engines are available in a variety of finishes to suit your customizing direction. Does not include intake system, timer cover, stator, rotor, or compensating sprocket.

See your Dealer for details.

CRATE ENGINES AVAILABLE FROM YOUR DEALER:

107 Black with Black Covers - Air/Oil-cooled

Fits '18-later Softail® models. Original equipment on FXFB.

107 Black with Chrome covers - Air/Oil-cooled

Fits '18-later Softail models. Original equipment on FXLR, FXBR, and FLDE.

107 Black and Chrome - Air/Oil-cooled

Fits '17-later Touring Air/Oil-cooled models

107 Black with Gloss Black Covers – Air/Oil-cooled Fits '17-later Touring models.

107 Black and Chrome - Twin-Cooled™

Fits '17-later Touring Twin-Cooled™ models.

114 Black with Black Covers - Air/Oil-cooled

Fits '18-later Softail models. Original equipment on FXFBS.

114 Black with Chrome Covers - Air/Oil-cooled

Fits '17-later Touring models. Original equipment on '18 FLRT.

114 Black with Chrome Covers - Air/Oil-cooled

Fits '18-later Softail models. Original equipment on FXBRS.

114 Black with Gloss Black Covers - Air/Oil-cooled

Fits '17-later Touring models.

114 Black with Chrome Covers - Twin-Cooled

Fits '17-later Touring Twin-Cooled models. Original equipmen on '19 FLHTK.



MILWAUKEE-EIGHT CRATE ENGINES

NOTE: Replacement engines must be re-fitted with emission control devices and systems, appropriate for the vehicle model and model year in order to ensure emissions compliance. Failure to do so constitutes tampering under U.S. EPA guidelines and can lead to substantial fines and penalties.

Legal for use on public roads only when installed in the specified models. Not legal for use on public roads when installed in models other than the ones specified and not eligible for the P&A 24-month warranty when installed in models other than the ones specified. Please see the Parts and Accessories warranty statement and your dealer for more information.

Street legal and/or street compliant statements refer to product meeting 50-State emissions and noise standards in the United States.

The street legal and/or street compliant statements may not apply to markets outside of the United States.

Clutch & Drivetrain

A. SCREAMIN' EAGLE® HIGH CAPACITY CLUTCH KIT – MILWAUKEE-EIGHT® ENGINE

The Screamin' Eagle® High Capacity Clutch Kit increases the drivetrain's ability to reliably support high torque applications without significantly increasing lever effort. Designed to fit in the stock clutch basket, this kit provides smooth shifting, progressive engagement, and works with the factory Assist and Slip clutch system to keep clutch lever effort similar to the stock levels. Kit contains 10 fiber clutch plates and 10 contact plates – one more than Original Equipment – and 3-1200 Newton clutch springs. This combination provides 11% more clutch surface area for greater power handling capability.

37000287

\$199.95

Fits '18-later Softail® and '17-later Touring models.

Also available:

SCREAMIN' EAGLE HIGH CAPACITY CLUTCH PLATE KIT – MILWAUKEE-EIGHT ENGINE

Replacement clutch plates for the Screamin' Eagle® High Capacity Clutch Kit P/N 37000287. Kit includes 10 fiber friction plates and 10 contact plates.

37000258

\$179.95

8

Fits '18-later Softail and '17-later Touring models.

MILWAUKEE-EIGHT ENGINE CLUTCH SPRINGS – 1275N

High tension springs are engineered to add additional clutch capacity in high torque and high horsepower applications. Kit includes 3-1275 Newton (N) coil springs, and is designed to complement the Screamin' Eagle High Capacity Clutch Plate Kit P/N 37000258. When combined with the High Capacity Clutch Plate Kit, torque capacity is increased to the maximum level available. Installation will increase capacity and lever effort. Springs can be installed without removing the outer primary cover. Included in Milwaukee-Eight Stage III and IV Kits.

37000286

\$24.95

Fit's '18-later Softail and '17-later Touring models.

MILWAUKEE-EIGHT ENGINE CLUTCH SPRINGS – 1200N

Replacement clutch springs for the Screamin' Eagle High Capacity Clutch Kit P/N 37000287. Kit includes 3-1200 Newton (N) coiled clutch springs. Installation of these springs with Original Equipment clutch plates will increase clutch capacity and lever effort. Springs can be installed without removing the outer primary cover.

37000288

\$24.95

Fit's '18-later Softail and '17-later Touring models.

B. SCREAMIN' EAGLE TWIN CAM PERFORMANCE RACE CLUTCH HUB KIT

Innovative new clutch hub kit offers improved clutch performance and is perfect for large displacement applications. Will support engines producing up to 160 lb-ft of torque. Kit includes the hub, pressure plate and clutch springs and can be used with stock friction discs and spacers or Screamin' Eagle® Friction Disc Kit P/N 37980-10. (Does not include clutch friction plates.)

37976-08A \$

Fits '07-'17 Twin Cam-equipped models. Will not fit '16-'17 FXDLS, FLSS, FLSTFBS, FXSE or '13-'16 CVO™ Touring models with hydraulic actuated clutch, or '14-'16 Touring models equipped with Screamin' Eagle® A&S Clutch Kit P/N 37000026.

Street legal and/or street compliant statements refer to product meeting 50-State emissions and noise standards in the United States.

The street legal and/or street compliant statements may not apply to markets outside of the United States.



A. SCREAMIN' EAGLE HIGH CAPACITY CLUTCH KIT - MILWAUKEE-EIGHT ENGINE

Configuration	Max Crankshaft Torque (ft. lbs.)	% Increase in Torque Capacity Over Milwaukee-Eight* 107 OE Clutch	Approximately Lever Effort (lb)
Milwaukee-Eight® 107Cl Original Equipment (9-Disk/1100N Spring)	125	-	14.6
9 Disk/1200N Spring	134	7.2%	16
9 Disk/1275 Spring	143	14.4%	17
Milwaukee-Eight 114Cl Original Equipment (10 Disk/1100N Spring) (P/N 37000287)	139	11.2%	14.6
Screamin' Eagle® High Capacity Clutch Kit 10 Disk/1200N Spring	150	20%	16
10 Disk/1275N Spring	160	28%	17



B. SCREAMIN' EAGLE TWIN CAM PERFORMANCE RACE CLUTCH HUB KIT



C. SCREAMIN' EAGLE BIG TWIN COMPENSATOR



D. SCREAMIN' EAGLE VARIABLE PRESSURE CLUTCH

Clutch & Drivetrain

C. SCREAMIN' EAGLE® BIG TWIN COMPENSATOR

B

This premium compensator has been engineered with heavier springs and increased travel to support the high torque output associated with high compression race and large displacement engines. Designed to outperform the Original Equipment compensator, this unit helps protect the engine and driveline components during harsh drag race launches. Compensator features improved oil passages, oil deflectors and a needle bearing thrust washer that improves the overall operation of these components.

42200064A \$29

Fits '12-'13 Dyna®, '12-'13 Softail® (except FXCW, FXCWC, FXSB, FXSBSE and '09 FXSTSSE), '11-'13 Touring and '09-'13 Trike models. Original Equipment on '14-'17 Dyna, Softail and '14-'16 Touring models. Requires separate purchase of Installation Adhesive Kit P/N 11100088.

40100061 \$409.95

Fits '06-'11 Dyna, '07-'11 Softail (except FXCW and FXCWC), '07-'10 Touring, and '07-'09 CVO™ (except '09 FXSTSSE) models. Does not fit Trike. Requires separate purchase of Installation Adhesive Kit P/N 11100088. Kit includes Rotor Assembly P/N 30041-08. Installation on '06 Dyna models require separate purchase of '07-style stator.

42200095A \$299.95

Fits '08-'12 FXCWC and '09 FXSTSSE models and '13-'17 FXSB models. If P/N 40274-08A has been installed previously, the rotor shell, P/N 30041-08A is not required.

D. SCREAMIN' EAGLE VARIABLE PRESSURE CLUTCH

Get more performance from the Original Equipment clutch. The Screamin' Eagle® Variable Pressure Clutch is designed to help put the added power from a Screamin' Eagle Stage Kit to the pavement. This bolt-on kit harnesses the centrifugal force of spinning weights to increase the clutch capacity as engine speed increases. The mechanism applies increasing pressure to the stock clutch pressure plate as RPM rises. The result: High torque-handling capabilities without increasing clutch lever effort at idle. The Variable Pressure Clutch also provides smoother clutch disengagement at lower speed. Kit fits behind most stock derby covers with no modifications. See installation manual for additional accessory derby cover fitment information.

To match the performance demands of your engine, team the Variable Pressure Clutch with your choice of clutch diaphragm springs. We recommend the higher capacity Screamin' Eagle Diaphragm Spring P/N 37951-98 for major performance upgrades.

	Lever Effort	Torque Capacity
Original Equipment Spring	Same as stock	120 ft-lbs
SE Spring P/N 37951-98	35% greater than stock	153 ft-lbs

37000121A \$289.95

Fits '99-'17 Evolution® 1340 and Twin Cam-equipped models. Will not fit '16-later Touring and Trike models, '15-later FLHTCUL or FLHTKL models or '07-later Touring or Trike models equipped with Narrow-Profile Outer Primary Cover P/N 25700385 or 25700438. Will not fit '13-later CVO models with hydraulic actuated clutch, '16-'17 FXDLS, FLSS and FLSTFBS, or '14-later Touring and Trike models equipped with Screamin' Eagle A&S Clutch Kit P/N 37000026. Derby Covers P/N 25001-03, 25441-04A, 25770-99, 25331-10, 25339-10, 25700250 and 25700062 require Spacer Kit P/N 37000123. Does not fit Derby Covers P/N 25347-02 or 25345-01.

Street legal and/or street compliant statements refer to product meeting 50-State emissions and noise standards in the United States.

The street legal and/or street compliant statements may not apply to markets outside of the United States.

Clutch & Drivetrain

A. SCREAMIN' EAGLE® TWIN CAM PERFORMANCE ASSIST AND SLIP (A&S) CLUTCH KIT

Developed for the high-thrust 110Cl engine featured as Original Equipment on '14-'16 CVO¹™ models, this A&S clutch provides significantly increased torque-handling capacity (135 lb/ft). Clutch is designed to improve engagement grip and provides minor slippage during downshifting to reduce shock to the power train. Reduces hand lever pull effort by over 1 pound. Complete kit features improved clutch plates for enhanced wear resistance and is the perfect addition when installing a high-output Screamin' Eagle® Stage Kit.

37000026 \$389.95

Fits '14-'16 Touring and Trike models with hydraulic clutch actuator. Original Equipment on FXDLS, FLSS, FLSTBS and FXSE models.

B. SCREAMIN' EAGLE PERFORMANCE CLUTCH FRICTION DISC KIT

Newly-developed friction material delivers longer life than Original Equipment friction discs. Kit includes new precision-machined flat steel plates. This Friction Disc Kit is a perfect match for the Screamin' Eagle Twin Cam Performance Race Clutch Hub Kit P/N 37976-08.

₿

₿

37980-10 \$179.95

Fits '99-'17 Twin Cam-equipped models and '98-'99 Evolution® 1340-equipped models. Will not fit '13-'16 CVO Touring models with hydraulic actuated clutch or, '15-'16 FLHTCUL and FLHTKL, '16-'17 FXDLS, FLSS, FLSTFBS, FXSE or '13-'16 CVO Touring models with hydraulic actuated clutch, '15-'16 FLHTCUL and FLHTKL or '14-'16 Touring and Trike models equipped with Screamin' Eagle A&S Clutch Kit P/N 37000026.

Also available: (not shown)

HEAVY DUTY CLUTCH SPRING FOR STOCK CLUTCH

37951-98 \$34.95

Fits '99-'17 Twin Cam-equipped models and '98-'99 Evolution 1340-equipped models. Will not fit '16-'17 FXDLS, FLSS, FLSTFBS and FXSE or '13-'16 CVO Touring models with hydraulic actuated clutch, or '15-'16 FLHTCUL and FLHTKL, '14-'16 Touring and Trike models equipped with Screamin' Eagle A&S Clutch Kit P/N 37000026.

C. SCREAMIN' EAGLE PERFORMANCE CLUTCH KIT

Performance Clutch Kit converts the 8-plate clutch to a 9-plate design. The surface area is increased by 13% and the spring rate is increased by 10% for a combination that can handle over 115 ft-lbs of torque at the crank, a 23% increase over the stock-rated capacity. Kit includes Kevlar® fiber-based friction discs and performance clutch spring.

38002-04 \$199.95

Fits '91-later XL and '94-'97 Evolution 1340-equipped models.

D. SCREAMIN' EAGLE MANUAL PRIMARY CHAIN TENSION ADJUSTER

Ideal for bikes equipped with big displacement high performance (100hp+) engines that are regularly used for track-day drag racing; this Screamin' Eagle Tension Adjuster permits manual selection of primary chain tension. A direct replacement for the Original Equipment automatic version, this anodized billet aluminum adjuster allows you to fine-tune the settings and lock the position when the freeplay is properly set. The manual adjustment locks the chain tension in place to prevent the chain from adjusting during severe shifting. Kit includes required mounting hardware.

36500020 \$149.95

Fits '06-'17 Dyna®, '07-'17 Softail®, and '07-'16 Touring and Trike models. Requires separate purchase of model-specific primary gaskets and seals.

E. AUTOMATIC PRIMARY CHAIN TENSION ADJUSTER

Original Equipment on '06-'17 Dyna and '07-'17 Softail and Touring models, this Automatic Primary Chain Adjuster eliminates the need to manually adjust the primary chain tension at traditional service intervals.

40063-05B \$109.9

Fits '85-'06 Evolution 1340 (except '85-'88 Softail) and Twin Cam powertrain. Requires separate purchase of modelspecific primary gasket and seals.

Street legal and/or street compliant statements refer to product meeting 50-State emissions and noise standards in the United States.

The street legal and/or street compliant statements may not apply to markets outside of the United States.

Notice: The prices appearing in this catalog are the manufacturer's suggested retail prices. Actual retail prices may vary.



A. SCREAMIN' EAGLE TWIN CAM PERFORMANCE ASSIST AND SLIP CLUTCH KIT



B. SCREAMIN' EAGLE PERFORMANCE CLUTCH FRICTION DISC KIT



C. SCREAMIN' EAGLE PERFORMANCE



D. SCREAMIN' EAGLE MANUAL PRIMARY CHAIN TENSION ADJUSTER



E. AUTOMATIC PRIMARY CHAIN TENSION ADJUSTER



The Screamin' Eagle® 6-Speed Transmission has been tested and validated using the same rigorous procedures that Original Equipment transmissions are subjected to and is backed by a 12 or 24-month (depending on model year) unlimited mileage warranty when installed at the time of a new bike purchase.

SE PRO PERFORMANCE 135

Clutch & Drivetrain

F. SCREAMIN' EAGLE® 6-SPEED TRANSMISSION AND GEAR SET

Designed from the ground up, the Screamin' Eagle® transmission incorporates many of the best Original Equipment features, like a late-style shifting mechanism and a newly designed "shift ring" system to make this the smoothest shifting Harley-Davidson® transmission available. The "shift ring" system is similar to the system used in the VRSC™ transmission and it slides on the shafts to mate into the gears. This eliminates sliding heavy gears to accomplish the shift and results in smooth, precise and light effort shifting. Sixth gear is a true overdrive, at a .89:1 ratio and the first five gears mimic today's proven 5-speed ratios. The overdrive feature allows you to run a lower engine RPM in sixth gear, at any given road speed. Lower RPM can result in lower vibration, longer engine life and smoother cruising. The Screamin' Eagle 6-Speed Transmission is available as a complete transmission or as a replacement gear set and can be matched with hydraulic or cable-operated clutch controls.

Screamin' Eagle 6-Speed Transmissions feature forged chrome "trap door," forged shifter forks and forged and precisely ground gears. No speedometer or exhaust mount modifications are required. Complete transmissions are ready to install into the chassis and the 6-Speed Gear Set Kits are designed to replace the stock gear set without removing the transmission. Gear Set Kits require slight modification (template included) to the Original Equipment transmission case and include all necessary installation hardware.

COMPLETE TRANSMISSION

33045-03A Black and Chrome.

\$2,799.95

Fits '00-'06 Softail® models. Requires separate purchase of appropriate Side Cover Release Kit.

33137-04 Black and Chrome.

appropriate Side Cover Release Kit.

\$2,799.95

Fits '02-'06 Touring models. Requires separate purchase of appropriate Side Cover Release Kit.

GEAR SET

33100-03A

\$2,099,95

Fits '91-'94 and '96-'00 Dyna® and '90-'99 Softail models. Requires separate purchase of appropriate Side Cover Release Kit.

33101-03A \$2,099.95

Fits '90-'00 Touring models. Requires separate purchase of

33102-03A \$2,099.95

Fits '00-'06 Softail and '01-'06 Touring models. Requires separate purchase of appropriate Side Cover Release Kit \$2.099.95

33103-03A

Fits '01-'05 Dyna models. Requires separate purchase of appropriate Side Cover Release Kit.

₽

SCREAMIN' EAGLE TRANSMISSION SIDE COVER FOR 6-SPEED TRANSMISSION

Includes unique side cover and clutch components required

for installing a Screamin' Eagle 6-Speed Transmission. **38753-04A** Hydraulic Clutch.

Fits '99-'05 Dyna, '00-'06 Softail and '99-'06 Touring models equipped with Screamin' Eagle 6-Speed Transmission and Hydraulic Clutch. NOTE: If installing a Hydraulic Clutch on a previously installed Screamin' Eagle 6-Speed, separate purchase of the Clutch Release Cover Gasket P/N 35148-03 is required.

Cable Clutch.

Fits '91-'05 Dyna and '90-'06 Softail and Touring models equipped with Screamin' Eagle 6-Speed Transmission and cable-actuated clutch.

Street legal and/or street compliant statements refer to

The street legal and/or street compliant statements may not apply to markets outside of the United States.

product meeting 50-State emissions and noise standards in the United States.





A. TWIN CAM SHORTBLOCK ASSEMBLY - DYNA AND TOURING

A. TWIN CAM SHORTBLOCK ASSEMBLY - SOFTAIL

Shortblock Program

A. SHORTBLOCK ASSEMBLY

The perfect starting point for building the engine of your dreams. Engine shortblocks are manufactured and assembled on Harley-Davidson's main engine assembly line for exceptional quality and reliability. Shortblock cases, flywheels, bearings and rods are preassembled and ready for your custom build. Kit includes current spec Original Equipment cam plate, oil pump, cam drive components and the gaskets, seals and most of the hardware required to complete the engine and install it (not all components shown). You select your cylinders, heads, cams, covers and other top-end components. Choose one of the Screamin' Eagle® Stage kits to incorporate reliable performance and pick from our decorative engine covers to customize the look. Shortblock Assemblies are stamped with a new VIN number and include MSO (Manufacturers Statement of Origin). The MSO is for Domestic only. Kits ship directly from the factory within 3-5 days. Assembly comes stamped with a new VIN on Twin-Cam models. (For VIN matching shortblock assemblies see the appropriate Service Parts Catalog.)

Twin Cam Engine

16200070 Black 96CI/103CI. **\$2,100.00** Fits '07-'17 Dyna® (except FXDLS), and '07-'16 Touring and Trike models (except CVO™).

16200071 Black 96CI/103CI. **\$2,370.00** Fits '07-'17 Softail® models (except FLSS, FLSTFBS and CVO).

Milwaukee-Eight® Engine (not shown)
See your Dealer for details.

NOTE: Replacement engines must be re-fitted with emission control devices and systems, appropriate for the vehicle model and model year in order to ensure emissions compliance. Failure to do so constitutes tampering under U.S. EPA guidelines and can lead to substantial fines and penalties.

Legal for use on public roads only when installed in the specified models. Not legal for use on public roads when installed in models other than the ones specified and not eligible for the P&A 24-month warranty when installed in models other than the ones specified. Please see the Parts and Accessories warranty statement and your dealer for more information.

HARLEY-DAVIDSON® LONGBLOCK PROGRAM

Your engine is the heart and soul of your Harley-Davidson® motorcycle. When the miles start to add up, a Harley-Davidson LongBlock can put the rumble back in your ride simply, quickly, and affordably.

WHY SHOULD I CONSIDER A LONGBLOCK? Unlike an engine rebuild from the repair shop down the street, the Harley-Davidson® LongBlock is manufactured from 100% new Original Equipment components, and is built to the latest factory specifications. Engine includes upgraded Screamin' Eagle® lefty crankcase bearing, Screamin' Eagle cam bearings and Screamin' Eagle performance tappets to handle higher stress loads and performance upgrades. In addition, '99-'06 LongBlocks are upgraded with late-model hydraulic cam tensioners, high-volume oil pump and billet cam plate. '07-'16 103Cl and 110Cl engines feature factoryinstalled Automatic Compression Releases.

WHAT DOES THE H-D® LONGBLOCK INCLUDE? The crankcase is pre-assembled with flywheels, connecting rods, bearings, seals, cylinders, pistons, rings, heads, valves, valve springs, tappets and pushrod covers. Also included and ready for Dealer installation are top end rocker arm supports, rocker arms and shafts, pushrods, and breathers. The LongBlock also includes cam support plate, cam plate bearings, cam and timing chain drive, hydraulic tensioners and all required gaskets and new hardware.

ARE UPGRADES AVAILABLE?* You can choose silver or black-highlighted engines to match your styling direction. Bikes originally equipped with Twin Cam 88® engines can upgrade to 95 or 103Cl displacement, and Twin Cam 96[™]-equipped models can be repowered with 103 or 110Cl engines, based on specific model fitment. Upgrades require model-specific ECM recalibration (sold separately). Only available in North America.

WHAT ELSE DO I NEED? LongBlock is sold without cam shafts, lower rocker boxes, upper rocker box covers, or cam cover. You have the option to re-install your current cams and covers, or select from a wide assortment of performance and custom engine cover options.

FAST AND EASY: Just take your Harley® motorcycle to your authorized dealership. They will remove the engine from the frame, ship the left crankcase half to Harley-Davidson, and in a short time, you will have a new LongBlock back, ready for the dealer to reinstall in your bike. Your engine retains its original Vehicle Identification Number (VIN) for easy title exchange and registration.

*Displacement upgrades are available for vehicles previously equipped with street compliant big bore kits only.

Also available:

ENGINE COVER KITS

Finish your LongBlock engine installation in style. Kit includes 2 upper and lower rocker box covers and matching cam cover.

Fits '01-'17 Dyna®, '01-'17 Softail® and '01-'16 Touring (except '01 EFI Touring) and '09-'16 Trike models.

92500025	Chrome.	\$399.95
92500026	Gloss Black.	\$299.95
92500027	Wrinkle Black.	\$299.95



Available to fit:

'00-'06	Softail	models
---------	---------	--------

16200087	Twin Cam 88® – Black.	\$4,475.00
16200088	Twin Cam 88 – Silver.	\$4,475.00

'01-'06 EFI Softail models.

16200093	Twin Cam 95 – Black.*	\$4,575.00
16200094	Twin Cam 95 – Silver.*	\$4,575.00

'05-'06 EFI Softail models.

16200097	Twin Cam 103™ – Black.*	\$5,000.00
16200098	Twin Cam 103 - Silver.*	\$5,000.00

'07-'11 Softail models.

1	16200101	Twin Cam 96™ – Black.	\$4,575.00
1	16200102	Twin Cam 96 – Silver.	\$4,575.00

'07-'17 Softail models.

16200104	Twin Cam 103 – Black.*	\$5,000.00
16200108	Twin Cam 110™ – Black.*	\$5,100.00
16200109	Twin Cam 110 - Granite.*	\$5,100.00

'99-'05 Dyna and '99-'06 Touring models.

-	Twin Cam 88 – Black.	\$3,850.00
16200086	Twin Cam 88 – Silver.	\$3.850.00

'04-'05 EFI Dyna and '99-'06 EFI Touring models.

10200031	IWIII Gaill 33 Black.	Ψ3,330.00					
16200092	Twin Cam 95 – Silver.*	\$3,950.00					
'03-'06 EFI Touring models.							

\$4,575.00

\$4.575.00

16200095 Twin Cam 103 - Black.*

16200096 Twin Cam 103 - Silver.*

'06-'17 Dvn	a and '07-'11 Touring models.	
	Twin Cam 96 – Black.	\$4,050.00

16200100

10200100	TWIIT Call 190 - Silver.	\$4,030.00
'07-'17 Dyna	and '07-'16 Touring mode	ls (Includes

ACR - Auto Compression Release).


16200103	Twin Cam 103 – Black.*	\$4,575.00
16200105	Twin Cam 110 - Black.*	\$4,700.00
16200106	Twin Cam 110 - Granite.*	\$4,700.00

'14-'16 Twin-Cooled™ Touring models.

16200162	Twin Cam 103 – Black.*	\$4,575.00
16200163	Twin Cam 110 - Black.*	\$5,100.00
16200164	Twin Cam 110 - Granite.*	\$5,100.00

TIME TO GET DIRTY

Building a performance engine requires a lot of skill – and the right training. Your local Harley-Davidson® Dealer has both – he is equipped and trained to take on the challenge. The Dealer's technical staff has spent countless hours at Harley-Davidson University learning the right techniques and doing the work every day. But if you want to do it yourself, Harley-Davidson Builders Tools by Jims provide the advantage of having the right tools for the job. In fact, these are tools Harley-Davidson Technicians use to perform efficient, reliable work. See your Dealer for details on selection and pricing.



140 PART#/PAGE# CROSS REFERENCE

1900 100 100														
	11100026	126	21916-084	87	25649-014	108	29400127	97	31600085	126	64800059	27	65400422	101
										_				
15000009														
15000099														
1,000,000 1,08 2257-07 87 27700035 72 2400027 11 31500-996 12 5400035 48 5500008 10 10 10 10 10 10 10														
18000099					27300035			111		125			65400481	
1,000,000 1,00								111	31932-99C				65600155	
18000009										_			65700025	9
1,000,000 1,000											64900342		65855-08	126
18000100 138		138	22576-10		27400002					125			65858-08	126
15000012 138	16200099	138	22661-99A	89	27400040	35	29400220	43	31946-99C	125	64900476	99	69201704	9
16000102 138 2271-94 139 2271-94 139 2271-94 139 2271-94 139 2271-94 139 2281-949										125			70623-06	92
18000103 338 2281-948 389 2783-968 379 24000274 3196-490C 125 44000285 348 180010-9 7,6 3,6	16200101	138	22700-01A	109	27516-08F	65	29400222	44	31958-04B	125	64900552A	24	70623-08	92
18200104 318 28581-99A 89 2754-08 59 29400228 69 3195-08A 125 64900588 18 8061-09 26, 53 18200106 138 2859-09A 89 2755-08 69 29400228 41 3207-04 29 24900588 12 24900688 18 8067-4 08 46 18200106 138 2859-09A 89 2755-08 69 29400228 41 3207-04 29 29400588 12 24900688 12 24900688 18 8067-4 08 46 18200106 138 2859-09A 89 2755-08 77 29400258 44 3289-09B 12 24900683 12 2490068	16200102	138	22711-04A	109	27517-08E	65	29400223	42	31963-89B	125	64900553A	24	70623-11	92
18000006 138 2285-990	16200103	138	22767-98	118	27539-08A	57	29400224	42	31964-89C	125	64900554A	24	80503-07	99
16200006 318 2288-990 89 2794-910C 64 29400228 67 3087-06A 126 69400636 18 8067-06A 46 16200109 313 2284-200 88 2794-05A 99 294002274 73 2090-288 126 6940064 29 80678-08 46 16200109 313 2284-200 88 2794-05A 89 294002274 73 2090-288 126 6940064 29 80678-08 46 16200109 313 2284-200 89 2794-05A 89 2794	16200104	138	22851-99A	89	27543-08	59	29400227A	96	31965-08A	125	64900555A	24		
18200106 138 2288-00A 89 27557-08 59 29400232 41 2076-04 59 6950058 18 80574-08A 46 18200109 138 22544-00A 88 27659-01B 105 29400232 44 3039-98B 125 64900641 20 8076-08A 52 18200104 138 22544-00A 88 27659-01B 105 29400232 44 3039-98B 125 64900641 20 8076-08A 52 18200104 138 22544-00A 88 27659-01B 105 29400232 44 3039-98B 125 64900641 20 8076-08A 52 18200104 138 22540-00A 88 27559-08A 79 29400236 44 3039-98B 125 6490069 18 80812-0 52 18200104 138 2940024 2040024 44 3039-98B 125 64900690 18 80812-0 52 1820004 18 80812-0 52								96			64900636			
18200108 138 2234-0-00										_				
1,000,000 138										_				
18200162 138														
18200163 138 23600-00A 50 7779-05 720 29400235 44 3238-08A 28 64900643 20 6279-16500045A 83 23703-02A 50 7779-05 720 29400237 44 3238-08A 125 64900690 138 64900704 7779-05 7779-05 720 29400238 44 3228-00C 125 64900690 138 64900704 7779-05 7779-05 720 29400228 44 3228-00C 125 64900709 27 8082130 49 64900704 7779-05 77					27623-05A		29400234							
16200164 138 2500-056 90 7777-05 120 25400276 44 32339-08A 125 64900683 113 105000745								44						
16500013A														
1800004A	16500013A													
1500014 109	16500045A	85	23727-07A	90	27791-05	120	29400238	44	32325-08A	125	64900691	18		
15000124	16500074	109	23728-07A	90	27796-08	74	29400239	44	32359-00C	125	64900749	22		
\$\frac{1}{15050379}	16500164	109	24100021	90	27797-07	74	29400240	44	32360-00C	125	64900752	21		
1.00000797 33 24000161	16500208	83	23893-10A	90	27927-07	75	29400245A	16	33045-03A	135	64900754	21		
18500132 33 24018-30 61 2798-6-10 122 28400263 14 33131-301A 135 64924-09 101 295000108 67 18500537 33 24100045A 34 28716-10A 39 28400275 124 33137-04 135 64924-09 101 295000108 66 18505-01 78 2440001A 91 28721-10 40 29400275 124 33137-04 135 64924-09 101 295000108 66 18505-01 78 24400031 91 28721-10 41 29400293 124 36500020 134 65100016 26,53 2850001A 66 18505-04 85 24400033 91 28722-10 41 29400293 124 36500020 134 65100016 26,53 2850001A 66 18505-04 85 24400099 93 28728-10 41 29400293 124 36500020 134 65100016 26,53 2850002A 61 1850015 34 25121-03 77 28740-10 40,95 29400359 112 3700025 132 65100018 26,53 2850002A 61 1850015 34 25121-03 77 28740-10 40,95 29400359 112 3700025 132 65100028 26,53 2850002A 61 1850015 34 25121-03 77 28740-10 40,95 29400359 112 3700025 132 6510004 49,100 29500025 134 651004 49,100 2950002A 61 18525-11 18 22 2519-00 77 29000005A 98 29400356 117 3700028 132 6510004 49,100 2950002B 61 18525-11 18 22 2519-00 77 29000005A 98 29400359 124 37976-98 134 6510004 49,100 2950002B 61 18 25197-04 108 25192-00 77 29000065A 39 29400359 124 37976-98 134 6510004 49,100 2950002B 61 19004-04 108 25195-00 77 29000065A 39 29400359 124 37976-98 134 6510004 49,100 2950002B 61 19004-04 108 25195-00 77 29000065A 39 29400359 124 37976-98 134 6510005 45 39 2500030 104 29500039 124 37976-98 134 6510005 45 39 2500030 104 29100-04 104 29105-00 77 29000665 13 290005 12 290005	16500347	109	24004-03B	93	27928-07A	75	29400246A	16	33100-03A	135	64900756	21		
1850 1527 33 241000046 90 2871410 124 29400264 14 33137-04 135 64981-09 101 925000118 67	16500379	33	24017-10	81	27934-99 7	75, 115	29400247	124	33101-03A	135	64900758	21	80872-12	
1890.038 33 240.0045A 34 2876.10A 39 2940.0275 124 3337.04 135 6898.109 5.4 9250.0011 65 18505-01 78 2440.0011 91 2872.10 41 2940.0275 124 3482.20.8 93 631.0015 26.53 9250.0013 66 18505-04 85 2440.0033 91 2872.10 41 2940.0297 124 3650.0020 134 6510.0015 26.53 9250.0013 66 18505-04 85 2440.0093 93 2872.81 0 45, 98, 123 2940.0297 124 3650.0020 134 6510.0015 26.53 9250.0013 66 18505-04 85 2440.0099 93 2872.81 0 45, 98, 123 2940.0298 15 370.00121 133 26 610.0019 26.53 9250.0021 A 18 1850.0012 34 2512.03 77 2874.01 40, 96 2940.035 11 370.0025 132 6510.0028 26.53 9250.0021 A 18 1850.012 34 2512.03 77 2874.01 40, 96 2940.035 11 370.0025 132 6510.0028 26.53 9250.0021 138 1890.017 108 25137.00 77 2900.0009 98 2940.035 11 370.0025 132 6510.004 49, 100 9250.0025 138 1895.94 108 25137.00 77 2900.0009 98 2940.035 11 3700.0288 132 6510.004 49, 100 9250.0021 139 108 25137.00 77 2900.0056 39 2940.035 11 3700.0288 132 6510.0048 49, 100 9250.0021 139 1094.024 101 62 25152.00 77 2900.0056 39 2940.035 12 3795.98 134 6510.004 49, 100 9250.0023 104 9250.0021 139 1094.024 101 62 25152.00 77 2900.0056 39 2940.035 12 3795.98 134 6510.0056 112 9250.0023 104	16500512	33	24018-10	81	27956-10	122	29400263	14	33102-03A	135	64900760	22	92500005A	67
1859-01 78 24400011 91 2872-10 40 29400276 124 3850026 93 65100015 2.6. 53 92500018 67 61546-99A 85 2440033 91 2872-10 41 29400287 124 3650026 134 65100017 2.6. 53 92500014 62 62 62 62 63 63 63 63	16500527	33	24100004A	90	28714-10	124	29400264	14	33103-03A	135	64924-09	101	92500010B	67
16546-99A	16500538	33	24100045A	34	28716-10A	39	29400275	124	33137-04	135	64981-09	54	92500011	66
15559-94K 55 24400039 91 28728-10 41 9400297 124 37000026 134 65100018 26.53 9250021A 62 1550020 34 24601-108 91 28739-10A 40,96 9400299 15 37000258 132 65100018 26.53 9250025 138 1550014 34 2512-02 77 28740-10A 40,96 9400350 112 37000258 132 65100048 49,100 9250026 138 1550014 34 2512-02 77 29000009A 98 29400356 17 3700328 132 6510048 49,100 9250026 138 1550047 138 1550047 138 1550047 139	16505-01	78	24400001A	91	28720-10	40	29400276	124	34822-08	93	65100015	26, 53	92500018A	67
1650-04C 55 24400099 93 2878-10 45,98.123 29400298 15 3700021A 133 610001B 26,53 2500023A 61 18600125 34 2512-03 77 28861-07 92 29400350 112 37000286 132 6100028 26,53 3950025 138 18600127 34 2512-02 77 28861-07 92 29400356 17 37000287 132 6100044 49,100 18671-99 108 2513-00 77 2900009A 98 29400356 17 37000288 132 6100048 49,100 18671-99 108 2513-00 77 2900009A 98 29400356 17 37000288 132 6100048 49,100 18671-99 108 2515-00 77 29000005A 39 29400356 17 37961-88 134 65100049 49,100 18671-904-01 106 2515-00 77 2900006-6 45 29400358 124 37961-88 134 65100049 49,100 17046-08 118 2519-04 108 2519-05 108 2519-04 108 2519-04 108 2519-04 108 2519-05 108 251	16546-99A	85	24400031	91	28721-10	41	29400293	124	36500020	134	65100016	26, 53	92500019	66
18800120	16549-99A	85	24400033	91	28722-10	41	29400297	124	37000026	134	65100017	26, 53	92500021A	62
18800125	16550-04C	85	24400099	93	28728-10 45, 9	8, 123	29400298	15	37000121A	133	65100018	26, 53	92500023A	61
18801074	16800120	34	24601-10B	91	28739-10A 4	10, 96	29400299	15	37000258	132	65100019	26, 53	92500025	138
18571-99Y 108 25137-00 77 29000009A 98 29400356 17 37000288 122 65100048 49,100 92500028 61 18954-02A 108 25152-00 77 29000065A 39 29400358 124 37951-98 134 65100054 51 25000034 104 106 25155-00 77 29000065 45 29400359 124 37951-98 134 65100054 51 25000034 104 106	16800125		25121-03	77	28740-10A 4	10, 96		112	37000286	132	65100028	26, 53	92500026	138
1992-11 82 25149-00 77 29000019A 98 29400357 17 37938-08KA 120 65100049 49,100 92500029A 104 10564 104 106 25155-00 77 29000066 45 29400359 124 37976-08A 132 65100056 112 25500029A 104 106 106,118 25197-04 106 29006-09C 39 29400356 123 37980-10 134 65100056 25 25500029A 104 10560007 106,118 252211 81 29017-09 40 29400366 122 3800-04 134 65100063 49,100 29500039A 68 137378-98 79,107,116 25284-11 81 29042-04C 98 29414-07 75 38752-04 135 65100076 25 2500039A 68 29417-07 107,107,107,107,107,107,107,107,107,107,	16800174	34	25122-02		28861-07A	92	29400355		37000287		65100044	49, 100	92500027	138
16952-11 82 25149-00 77 29000056x 39 29400358 124 3795-08 134 65100054 53 29250025x 104 1994-004 1 106 2515-00 77 29000066 45 29400359 124 3795-08A 132 65100054 53 292500303 168 1706-01 106, 118 2519-04 108 2906-09C 39 29400356 122 38002-04 134 65100062 26, 53 29250033 68 1705-01 106, 118 2528-11 81 29017-09 40 29400366 122 38002-04 134 65100063 49, 100 29250033 68 17378-98 79, 107, 116 2528-11 81 29017-09 40 29400366 122 38002-04 134 65100063 49, 100 29250033 68 17378-98 79, 107, 116 2528-08 81 29042-04 98 29414-07 75 3875-04 135 65100078 25 9250033 68 17675-018 79 25376-03 77 29066-038 98 29424-058 124 40063-058 134 65100078 25 9250033 68 17990032 80 2540017 55, 77 2908-09A 96 29489-99C 44 4006061 133 65100085 25 9250033 69 17990032 80 2540017 55, 77 2908-09A 96 29489-99C 44 4000008C 8 65100095 25 92500033 85 17900032 80 2540017 55, 77 2908-09A 96 29489-99C 44 4000008C 8 65100095 25 92500038 69 17900032 80 2540017 55, 77 2908-09A 96 29438-99C 44 4000008C 8 65100095 25 92500031 85 17900058 33 25400125 1018 2913-91A 123 29510-05 45 2493-05A 123 4000018 8 65100095 25 92500031 86 18013-30 A 78, 106 2540020 29 29138-91A 123 29510-05 45 24000018 8 65100095 25 92500042 104 18013-03A 78, 106 2540020 29 2915-08 45 2953-05A 123 4000018 8 65100095 25 92500042 104 18013-03A 78, 106 2540020 29 29170-08 45 2953-05A 123 4000018 8 65100095 25 92500042 104 18013-03A 78, 106 2540020 29 29170-08 45 2953-05A 133 6510010 100 92500047 28 180103-03A 78, 106 2540020 29 29170-08 45 2953-05A 133 6510010 100 92500047 20 92500047 20 92500050 84 18013-03A 78, 106 2540020 29 29170-08 45 2953-05A 135 6130010 40 65100153 18 92500055 70 18401-03 80 2547-06 77 2929-08A 39 2566-06 45 61300059 40 65100153 18 92500055 70 18401-03 80 2547-06 77 2929-08A 39 2560003 14 2975-00 1	16871-99Y	108	25137-00	77	29000009A	98	29400356	17	37000288	132	65100048A	49, 100	92500028	61
16954-02A 108			25149-00		29000019A		29400357						92500029A	104
17046-98 118 25197-04 108 2900-09C 39 29400363 123 3799C-08A 132 65100062 25,63 3790C-09C 39 29400363 123 3799C-10 134 65100062 25,63 37978-98 79,107,116 25284-11 81 29017-09 40 29400366 122 38002-04 134 65100063 49,100 2550033 68 2709C-08A 135 25284-11 81 29017-09 40 29400366 122 38002-04 134 65100063 49,100 25500033 68 2500033 68 2500033 68 2500033 68 2500033 68 2500033 68 2500033 68 2500033 68 2500033 69 2500033					29000065A		29400358				65100054			
1708-6-98 188 25197-04 108 259006-09C 39 25400366 123 37980-10 134 65100062 26,553 25100063 2710065 271006														
1795-01 106, 18 2528-11 81 2904-04C 98 2944-07 75 38752-04 135 65100063 49,100 17978-98 79,107,116 2528-18 81 29042-04C 98 2944-07 75 38752-04 135 65100078 25 92500035 63 1795003 80 2528-18 81 29042-04C 88 2944-07 75 38752-04 135 65100078 25 92500035 63 1795003 80 25400125 77 29080-09A 96 29489-99C 44 40100061 133 65100085 25 92500037 65 17990032 80 25400125 102,108 2919-08 45 2949-99D 56 4100008C 8 65100095 25 92500034 69 29190003 33 25400125 102,108 2919-08 45 2949-99C 44 40100061 133 65100085 25 92500034 69 2919-08 45 2949-99C 44 40100061 133 65100085 25 92500034 69 2919-08 45 2949-99C 44 40100061 133 65100085 25 92500034 69 2919-08 45 2949-99C 44 40100061 133 65100085 25 92500034 69 2919-08 45 2949-99C 44 40100061 133 65100085 25 92500034 69 2919-08 45 2949-99C 45 4010008C 8 65100095 25 92500034 69 2949-99C 44 40100061 133 65100085 25 92500034 69 29400073 33 25400125 29400020 29 2918-97 123 2950-95 45 42200064A 133 65100107 100 92500042 104	17046-98		25197-04	108	29006-09C	39	29400363		37980-10		65100062			
1739-69 79, 107, 116 2528-10 81 29045-978 105, 115 29147-04 122 38753-044 135 55100078 25 25000377 69 29157-018 79 25376-03 77 29066-038 98 29424-058 124 40063-058 134 65100084 25 25000378 69 29157-018 29 29157-05 29158-094 39 29424-058 124 40063-058 134 65100085 25 25000378 69 29157-018 29 29157-05 29158-094 29 29158-914 29 29 29 29 29 29 29 2														
1799-016 79 79 25376-03 77 29066-038 98 29424-058 124 40065-058 134 65100084 25 2500037 69 2700037 25 2500038 69 2700037 25 25 25 25 25 25 25 2														
1799-015 79 25400029 77 29080-098 96 29489-99C 44 40100061 133 65100085 25 25500041 104														
17900052														
17900073 33 25400125 102,108 29119-08 45 2943-05-5 123 41000018 8 65100096 25 92500042 104														
1900073 33 25400199 29 29138-91A 123 29503-07 45 41000445 9 65100097 25 92500042 104 18013-03A 78,106 25400200 29 29153-07 123 29510-05 45 42200064A 133 65100107 100 92500047 28 18226-03 78,106,116 25400201 29 29253-08C 39 2586-06 45 61300057 122 65100123 20 92500051 84 18281-02A 78,106,116 2540-06 77 29264-08A 96 29604-00A 75 6130019 40 65100153 18 9250052 71 1840-03 80 25474-06 77 29319-08 45 29638-99 75 61300120 123 65100160 21 92500054 70 1840-03 80 25483-10 77 29400020 124 29667-07 74 6130029 45 65100163 21 92500055 70 1840-08 80 25483-10 77 29400020 124 2975-02C 56 6130056 41 65100165 21 18568-98 107,116 25503-10 77 29400020 124 2975-02C 56 6130058 14 65247-09 47 19206-16 128 25600117 32 29400061A 40,96 29784-07 103 61300688 14 65247-09 47 19206-16 128 25600119 32 29400064 43 29836-10A 102 61300769 15 65400088 47 19229-15 129 25600020 32 29400065 124 29859-04B 56 61300769 15 65400088 47 19229-15 129 25600120 32 29400065 124 29859-04B 56 61300769 15 65400088 47 19229-15 129 25600120 32 29400064 43 29893-07B 58 61300770 15 6540017 54 1920012 128 25600120 32 29400064 43 29893-07B 58 61300769 15 65400088 47 192500073 31 19290002 87 25600120 32 29400104 43 29893-07B 58 61300769 15 65400088 47 192500073 31 1920002 87 25600120 32 29400104 43 29893-07B 58 61300769 15 65400017 103 29500076 31 1920002 87 25600120 32 29400104 43 29893-07B 58 61300769 15 65400017 103 29500076 31 1920002 87 25600120 32 29400104 43 29893-07B 58 61300769 15 65400017 104 25500070 31 1920002 87 25600120 32 29400104 43 29893-07B 58 61300769 15 65400017 104 25500073 31 11000087 34 25600120 32 29400104 43 29893-07B 58 61300769 15 65400017 104 25500073 31 11000087 34 25600120 32 29400104 43 29893-07B 58 61300769 15 65400017 104 25500076 31 104 104 104 104 104 104 104 104 104 10														
18013-03A														
18100080 33 25400201 29 29170-08 45 2953-99B 115 42200095A 133 65100122 20 92500050 84 18281-02A 78, 106, 116 25464-06 77 29264-08A 96 29604-00A 75 61300109 40 65100153 18 92500052 71 18401-05 78, 106 25465-06 77 29299-08A 39 29624-08 45 61300110 40 65100160 21 92500053 71 18401-03 80 25475-06 77 29319-08 45 29635-99 15 6130012B 123 65100161 21 92500055 70 18401-03 80 25475-06 77 29319-99 122 29636-99 115 6130012B 123 65100161 21 92500055 70 18401-03 80 25482-10 55,77 29400019 124 29667-07 74 61300299 45 65100162 21 92500055 70 18401-03 80 25483-10 77 29400020 124 29702-08B 124 61300364A 112 65100164 21 92500055 70 18401-05 107 29400021 124 29702-08B 124 61300364A 112 65100165 21 92500056 30 18572-13 79,107 25600117 32 29400061 40,96 29784-07 103 6130068B 14 65247-09 47 92500060 31 19221-15 129 25600120 32 29400065 124 29893-07B 58 61300769 15 65400078 101 92500075 30 92500071 30 92500071 30 92500073 31 1920002 87 25600123 32 29400105 43 29894-07B 58 61300846 122 65400147 101 92500075 28 1900002 87 25600123 32 29400105 43 29894-07B 58 61300846 122 65400147 47 92500075 28 19000075 34 29600075 34														
18226-03									- E					
18281-02A 78, 106, 116 25464-06 77 29264-08A 96 29604-00A 75 61300109 40 65100153 18 92500052 71 18344-05 78, 106 25465-06 77 29299-08A 39 29624-08 45 6130010 40 65100160 21 92500053 71 18401-03 80 25475-06 77 29328-99 122 29636-99 115 61300128 123 65100161 21 92500055 70 18402-03 80 25482-10 55, 77 29400002 124 29702-08 124 61300299 45 65100163 21 92500055 70 18404-08 80 25482-10 77 29400020 124 29702-08 124 61300564A 112 65100163 21 92500055 30 18568-98 107, 116 25503-10 77 29400021A 42 2978-07 98 61300516 41 65100166 21 92500														
18344-05 78,106 25465-06 77 29299-08A 39 29624-08 45 61300110 40 65100160 21 92500053 71 18401-03 80 25475-06 77 29319-08 45 29635-99 75 61300120 123 65100161 21 92500055 70 18404-08 80 25483-10 77 29400020 124 29702-08B 124 29702-08B 124 6130029 45 65100162 21 65100162 21 65100162 21 65100162 21 65100162 21 65100162 21 65100162 21 65100162 21 65100163 21 65														
18400-03 80 25474-06 77 29319-08 45 29635-99 75 61300120 123 65100161 21 92500054 70 18401-03 80 25475-06 77 29328-99 122 29636-99 115 61300128 123 65100162 21 92500055 70 18404-08 80 25483-10 77 29400020 124 29667-07 74 61300299 45 65100163 21 92500055 70 18424-06 107 25494-10 77 29400021 124 29775-02C 56 61300516 41 65100165 21 92500055 30 18568-98 107.116 25503-10 77 29400022A 124 29782-07 98 61300517 41 65100166 21 92500058 28 18572-13 79,107 25600117 32 29400061A 40,96 29784-07 103 61300762 16 65400064 54 92500062														
18401-03 80 25475-06 77 29328-99 122 29636-99 115 61300128 123 65100162 21 92500055 70 18402-03 80 25482-10 55,77 29400019 124 29667-07 74 61300299 45 65100163 21 92500055 70 18404-08 80 25483-10 77 29400020 124 29702-08B 124 61300516 41 65100163 21 92500055 30 18568-98 107, 116 25503-10 77 29400022A 124 29782-07 98 61300516 41 65100165 21 92500058 28 18572-13 79, 107 25600117 32 29400061A 40, 96 29784-07 103 61300762 16 65400064 54 92500066 31 92500066 31 92500066 31 92500066 31 92500066 31 92500066 31 92500066 31 92500066 31 <td></td> <td></td> <td></td> <td></td> <td></td> <td></td> <td></td> <td></td> <th></th> <td></td> <td></td> <td></td> <td></td> <td></td>														
18402-03 80 25482-10 55,77 29400019 124 29667-07 74 61300299 45 65100163 21 92500056 30 18404-08 80 25483-10 77 29400020 124 29702-08B 124 61300364A 112 65100164 21 92500056 30 18568-98 107, 116 25503-10 77 29400021 124 29782-07 98 61300516 41 65100165 21 92500058 28 18572-13 79, 107 25600117 32 29400061 40, 96 29784-07 103 61300517 41 65100166 21 92500058 28 19220-16 128 25600118 32 29400063 43 2993-02C 120 61300762 16 65400064 54 92500062 31 92500062 31 92500066 31 92500060 31 92500073 30 92500073 30 92500073 30 92500073 30														
18404-08 80 25483-10 77 29400020 124 29702-08B 124 65100164 21 92500057 30 18424-06 107 25494-10 77 29400021 124 29775-02C 56 61300516 41 65100165 21 92500057 30 18572-13 79, 107 25600117 32 29400061A 40, 96 29784-07 103 61300688 14 65100166 21 92500060 31 19220-16 128 25600118 32 29400064 43 29836-10A 102 61300762 16 65400064 54 19220-15 129 25600120 32 29400105 124 29859-048 56 61300762 16 65400064 54 19289-12 128 25600123 32 29400103 43 29893-07B 58 61300769 15 65400117 54 19290-12 128 25600123 32 29400106 43 <													92500055	70
18424-06 107 25494-10 77 29400021 124 29775-02C 56 61300516 41 65100165 21 92500058 28 18568-98 107, 116 25503-10 77 29400022A 124 29782-07 98 61300517 41 65100166 21 92500058 28 19206-16 128 25600118 32 29400064 43 29836-10A 102 61300762 16 65400064 54 92500062 31 19220-16 128 25600119 32 29400064 43 29836-10A 102 61300768 15 65400064 54 19220-12 128 25600120 32 29400103 43 29893-07B 58 61300769 15 65400088 47 92500070 30 19290-12 128 25600123 32 29400104 43 29893-07B 58 61300769 15 65400137 101 92500071 30 1														
18568-98 107, 116 25503-10 77 29400022A 124 29782-07 98 61300517 41 65100166 21 92500060 31 18572-13 79, 107 25600117 32 29400061A 40, 96 29782-07 98 61300762 16 65400064 54 77 92500060 31 92500062 31 92500062 31 92500062 31 92500062 31 92500062 31 92500060 31 92500062 31 92500062 31 92500062 31 92500062 31 92500062 31 92500062 31 92500062 31 92500062 31 92500064 31 92500064 31 92500064 31 92500060 31 92500062 31 92500062 31 92500064 31 92500076 15 65400078 101 92500070 30 92500071 30 92500071 30 92500071 30 92500071 30 92500072 30													92500057	30
18572-13 79, 107 25600117 32 29400061A 40, 96 29784-07 103 61300688 14 65247-09 47 92500060 31 9													92500058	28
19206-16 128 25600118 32 29400063 43 29793-02C 120 61300762 16 65400064 54 92500062 31 19221-15 129 25600120 32 29400065 124 29859-048 56 61300769 15 65400088 47 92500070 30 19290-12 128 25600122 32 29400104 43 29894-078 58 61300770 15 65400177 54 92500072 30 19290002 87 25600124 32 29400109 124 30003-10 103 10300845 122 65400167 113 92500073 31 129000084 34 25600125 32 29400116 43 30076-09 120 61400323 122 65400167 113 92500075 28 12914-08A 87 25602-10 77 29400118 124 31600051A 112, 125 64800043 51 65400404 101 92500088 31													92500060	31
19220-16 128 25600119 32 29400064 43 29836-10A 102 61300768 15 65400078 101 92500070 30 19221-15 129 25600120 32 29400065 124 29859-04B 56 61300769 15 65400088 47 92500070 30 19289-12 128 25600121 32 29400104 43 29893-07B 58 61300770 15 6540017 54 92500071 30 21900001 87 25600123 32 29400105 39 29903-07A 57 61300845 122 65400143 101 92500073 31 21900002 87 25600124 32 29400106 43 30076-09 120 61400323 122 65400172 47 92500075 28 21900087 34 25600132 32 29400116 43 31600048A 112, 125 64800043 51 65400107 47 92500075									- E				92500062	31
19221-15 129 25600120 32 29400065 124 29859-04B 56 61300769 15 65400088 47 92500070 30 19289-12 128 25600121 32 29400103 43 29893-07B 58 61300770 15 65400117 54 92500071 30 19290-12 128 25600122 32 29400104 43 29894-07B 58 61300835 112 65400137A 101 92500073 31 102														
19289-12 128 25600121 32 29400103 43 29893-07B 58 61300770 15 65400137 57 9250072 30 9250072 30 9250073 31 9290002 87 25600124 32 29400105 32 29400105 33 29400105 34 25600125 32 29400105 32 29400105 34 25600125 32 29400105 43 30003-10 103 61300846 122 65400137 101 92500073 31 9250073 31 9250074 28 9250075 28 9250075 28 9250075 32 2940018 32 2940018 124 31600051A 112, 125 64800043 51 65400404 101 92500088 31														
19290-12 128 25600122 32 29400104 43 29893-07B 58 6130070 15 65400137A 101 92500072 30 21900001 87 25600123 32 29400105A 39 29903-07A 57 61300845 122 65400143 101 92500073 31 21900002 87 25600124 32 29400109 124 30003-10 103 61300846 122 65400167 113 92500074 28 21900087 34 25600132 32 29400116 43 30076-09 120 61400323 122 65400122 47 92500075 28 21900087 34 25600132 32 29400117 43 31600048A 112, 125 61400339 122 65400404 101 92500088 31 31 31 31 31 31 31														
21900001 87 25600123 32 29400105A 39 29903-07A 57 61300845 122 65400143 101 92500073 31 21900002 87 25600124 32 29400109 124 30003-10 103 61300846 122 65400167 113 92500074 28 21900084 34 25600125 32 29400116 43 30076-09 120 61400323 122 65400172 47 92500075 28 21904-08A 87 25602-10 77 29400118 124 31600051A 112, 125 64800043 51 65400404 101 92500076 31														
21900002 87 25600124 32 29400109 124 30003-10 103 61300846 122 65400167 113 92500074 28 21900087 34 25600132 32 29400116 43 30076-09 120 61400323 122 65400172 47 92500075 28 21914-08A 87 25602-10 77 29400118 124 31600051A 112, 125 64800043 51 65400404 101 92500088 31														
21900084 34 25600125 32 29400116 43 30076-09 120 61400323 122 65400172 47 92500075 28 21900087 34 25600132 32 29400117 43 31600048A 112, 125 61400339 122 65400285 24 92500076 31 21914-08A 87 25602-10 77 29400118 124 31600051A 112, 125 64800043 51 65400404 101 92500088 31										_				
21900087 34 25600132 32 29400117 43 31600048A 112, 125 61400339 122 65400285 24 92500076 31 21914-08A 87 25602-10 77 29400118 124 31600051A 112, 125 64800043 51 65400404 101 92500088 31														
21914-08A 87 25602-10 77 29400118 124 31600051A 112,125 64800043 51 65400404 101 92500088 31														
27 2300 07 33,77 2340124 43 31000034A 112,123 0400044 31 03400403 100 9298A 34									- E					
	21313-06A	- 07	23030-07	33,77	23400124	+3	51000054A II	, 123	3-1000044	31	33400403	100	3230A	34

MILWAUKEE-EIGHT® POWERTRAIN

AIR CLEANER KITS	14-17
AIR CLEANER TRIM	122-123
BIG BORE CYLINDERS/PISTONS	34
CAM KITS	29
CLUTCH KITS	132
CYLINDER HEADS	33
EFI TUNER	8-9
K&N® FILTERS	124
MILWAUKEE-EIGHT® CRATE ENGINES	131
SPARK PLUGS & PLUG WIRES	125-126
STAGE I UPGRADE – EXHAUST	18-27
STAGE I UPGRADE – INTAKE	14-17
STAGE II UPGRADE – TORQUE	28
STAGE II UPGRADE – POWER	28
STAGE III UPGRADE	30
STAGE IV UPGRADE	31
STROKER FLYWHEEL	34
THROTTLE BODIES/INJECTORS	35

TWIN CAM POWERTRAIN

AIR CLEANER KITS	38-45
AIR CLEANER TRIM	122-123
BEARING KITS	81, 93
CAM KITS	55, 76-77
CAM PLATE - BILLET	81
CARBURETOR KITS – CV	75
CLUTCH KITS	132-134
COMPENSATOR	133
COMPRESSION RELEASE	92
CRANKCASES	91
CYLINDER HEAD KITS	82-83
CYLINDER STUDS	78
CYLINDERS – BIG BORE	84-85
EFI TUNER	8-9
HEAD GASKETS	78
INJECTORS – EFI	74
K&N FILTERS	124
LONGBLOCK PROGRAM	136-138
OIL PAN	93
PISTONS	86-89
PRIMARY CHAIN ADJUSTER	134
PUSHRODS	80
ROCKER ARMS/SUPPORTS	79
SE120 ENGINE	128-129
SHORT BLOCKS	137
SPARK PLUGS & PLUG WIRES	125-126
STAGE I UPGRADE – EXHAUST	46-54
STAGE I UPGRADE – INTAKE	38-45
STAGE II UPGRADE	55
STAGE III 88 TO 95CI	56
STAGE III 95 TO 103CI	57-60
STAGE III 103CI	61-62
STAGE III 103 TO 110CI	63
STAGE III 110CI	64
STAGE IV 96 TO 103CI	65
STAGE IV 103CI	66-67
STAGE IV 103 TO 110CI	68-69
STAGE IV 110 TO 117CI	70-71
STROKER FLYWHEEL KIT	94
TAPPETS	83
THROTTLE BODIES	76-80
TRANSMISSIONS	135
VALVE SPRING KITS	78

SPORTSTER® POWERTRAIN

96-100
122-123
108
134
109
108
8-9
106
124
109
107
107
125-126
99-101
96-98
102
102-103
104
107
105
106

STREET™ POWERTRAIN

AIR CLEANER KITS	111-112
EFI TUNERS	8
EXHAUST	113
SPARK PLUGS & PLUG WIRES	112, 125-126

EVOLUTION® 1340 POWERTRAIN

AIR CLEANER/BREATHER KIT	115
CAM KITS	117
CARBURETOR KITS	115
CLUTCH KITS	132-133
CYLINDER HEAD KIT	118
PISTONS	118
PRIMARY CHAIN ADJUSTER	118
PUSHRODS	116
ROCKER ARMS	116
SPARK PLUGS & PLUG WIRES	125-126
TAPPETS	116
VALVE SPRING KITS	116

V-ROD® MODELS

AIR CLEANER ELEMENT	120
CAM KITS	120
СLUТСН КІТ	120
EFI THROTTLE BODY	120
STAGE II KIT	120

CRATE ENGINES & LONGBLOCK

JIMS® 135/131/120CI TWIN CAM ENGINE	130	
LONGBLOCK PROGRAM	128	
MILWAUKEE-EIGHT ENGINE	131	
SE120 TWIN CAM ENGINE	128-129	
SHORTBLOCK PROGRAM	138	

EXHAUST

DYNA®	46-47
EXHAUST WRAP	126
SOFTAIL® - MILWAUKEE-EIGHT®	22-26
SOFTAIL – TWIN CAM	48-52
SPORTSTER®	99-101
STREET™	113
TOURING - MILWAUKEE-EIGHT	25-28
TOURING – TWIN CAM	50-54

SPECIALTY TOOLS

SPECIALTY TOOLS	139
-----------------	-----



Harley-Davidson® Parts and Accessories Division, a facility of Harley-Davidson Motor Company, recently achieved certification to its ISO 9001:2015 International Quality Standard registration.

The sale or use of these parts or accessories does not grant the purchaser a license or other right under any Harley-Davidson patent.

IMPORTANT PLEASE READ: We have tried to make this catalog comprehensive and factual. All product descriptions (including depictions, specifications, dimensions, measurements, ratings and competitive comparisons) are based on available information at the time of publication. Although such descriptions are believed correct, errors and changes can occur and complete accuracy cannot be guaranteed. Harley-Davidson may make changes at any time to prices and specifications, and may change or discontinue any of the items depicted in this catalog, without notice and without incurring any obligation.

HEAD PORTING SERVICES: See your dealer for complete Porting Service details. The program is available for new heads removed from new bikes with less than 3,500 miles only. This is not a refurbish program for old heads or a core-exchange program. You will receive the same heads that were shipped for service. Heads will be disassembled by the Dealer prior to shipping, and heads will be inspected upon receipt. Heads may be rejected and returned based on condition. Porting Service is available to U.S. dealers only.

ATTENTION: Vehicles in the configurations shown and the accessories described in this catalog may not be available for sale or use in some locations. Please check with your dealer for complete product details and the latest information.

Bar & Shield logo, Destroyer, Deuce, Dyna, Electra Glide, Evolution, Fat Bob, Fat Boy, Harley, Harley-Davidson, HD, H-D, Heritage Softail, Heritage Springer, Hugger, Milwaukee-Eight, Revolution, Revolution X, Road Glide, Road King, Screamin' Eagle, Softail, Sportster, Springer, Street Bob, Street Glide, Street Rod, Super Glide, SYN3, Twin Cam 88, Twin Cam 88B, Twin Cam 96, Twin Cam 96B, Twin Cam 103, Twin Cam 103B, Twin Cam 110, Twin Cam 110B, Ultra Classic, V-Rod, VRSC, Wide Glide, and the Harley-Davidson Genuine Motor Accessories Logo are among the trademarks of H-D U.S.A., LLC.

AHDRA, AMA, Dunlop, Dynojet, FullThrottle, JIMS, Mello Yello, NHRA, Vance & Hines, Windows, Windows Vista and all other third-party marks are property of their respective owners.

Notice: The prices appearing in this catalog are the manufacturer's suggested retail prices. Excludes taxes and shipping. Actual prices may vary.



